
HOUSTON OILERS 1979 MEDIA GUIDE



20th Anniversary Season, 1960-1979



doorstep every month, all the exciting things that make Houston what it is today. The first-What the Oilers are to football in this town, Houston City Magazine is to your lifestyle. People are talking about us all over town because of the way we deliver, right to your

center of this book and discover the real Houston with us. of Houston City Magazine. Just fill out the card in the Find all of this each month in your mailbox in the pages

HOUSTON OILERS 1979 SCHEDULE

		Pre-Season			
August	2	St. Louis (H)	7:00	p.m.	(A)
100.27-01	12	N.Y. Jets (H)	12:30	p.m.	(B)
	18	Dallas (A)	8:00	p.m.	(C)
	24	New Orleans (A)	7:00	p.m.	(A)
	(Championship Se	ason		
September	2	Washington (A)	1:00	P.M.	(A)
	9	Pittsburgh (A)	1:00	P.M.	(A)
	16	Kansas City (H)	1:00	P.M.	(A)
	23	Cincinnati (A)	1:00	P.M.	(A)
	30	Cleveland (H)	1:00	P.M.	(A)
October	7	St. Louis (H)	1:00	P.M.	(B)
	14	Baltimore (A)	2:00	P.M.	(A)
	21	Seattle (A)	1:00	P.M.	(A)
	28	N.Y. Jets (H)	12:00	Noon	(A)
November	5	Miami (A)	9:00	P.M.	(C)
	11	Oakland (H)	12:00	Noon	(A)
	18	Cincinnati (H)	3:00	P.M.	(A)
	22	Dallas (A)	3:00	P.M.	(A)
December	2	Cleveland (A)	1:00	P.M.	(A)
	10	Pittsburgh (H)	8:00	P.M.	(C)
	16	Philadelphia (H)	3:00	P.M.	(B)

Televised By

(A) KPRC-TV (2) (B) KHOU-TV (11) (C) KTRK-TV (13)

The Houston Oilers, Inc. Executive Offices

6910 Fannin Street, P.O. Box 1516 Houston, Texas 77001 (713) 797-9111

Training Camp Information (July 2 through August 16) Angelo State University San Angelo, Texas 76901

General Office(915) 949-1400	
Coach Phillips(915) 949-1180	
Pat Peppler	
Ladd Herczeg(915) 949-1008	
Public Relations	
Trainers(915) 949-2941	
Equipment Room(915) 949-2653	
Photographic Services	

OILERS DIRECTORY

Board of Directors

Board of Directors	
Owner-President K.S. "Bud" A Senior Vice President Ladd K Vice President Michael D Administrative Staff	. Herczeg
	TT
Chief Administrative Officer Ladd K General Manager O. A. "Bum Assistant General Manager Pa Business Manager Lewis Director of Public Relations/	" Phillips at Peppler Mangum
Marketing Michael D. Ticket Manager Ric	k Nichols
Head Trainer Je Equipment Manager Greg Controller Rosemary	Doramus Schroeder
Director Photographic Services Ronn Assistant Public Relations Director	nie Brown Bob Hyde
Associate Trainers Bruce Joel K Scouts Bobby	rekelherg
Jo	e Woolley rel Wilson
Director of Group Sales Walt Sc	hlinkman
Assistant Equipment Manager G Assistant Director	reg Paine
Photographic Services St Still Photography	. Lou Witt
Halftime Entertainment Director Mary Director of Derrick Dolls Glenda Team Physicians Dr.	Pewthers
Team Dentist Dr. Rober	et H. Fain
Secretaries Ann Smith (K. S. Ad Joyce Bailey (Herczeg); Dan	dams, Jr.);
(Phillips); Margaret Wicke (Janice Boone (Scouts); Cynd	(Coaches); i Bennish
(PR); Jenny Jackson, Jean F Calle (Ticket Office); Pam G	oree (Con-
troller); Debi Rosenthal (Rece Vault Manager	
Coaching Staff	
Head Coach O. A. "Bum (Stephen	
Defensive Coordinator/Linebackers (Mia	. Ed Biles
Offensive Backs Andy Bourgeo Offensive Line Joe Bugel (Western I	Kentucky)
Receivers King I Defensive Line Wade Phillips	(Houston)
Defensive Backfield	ton State)
the state of the s	

TABLE OF CONTENTS

1979 Schedule	1
Training Camp Directory	1
President-Owner, K.S. "Bud" Adams, Jr	4
General Manager-Head Coach,	
O.A. "Bum" Phillips	8
Coaching Staff	11
Front Office Staff	18
1979 Player Profiles	22
1978 Team & Individual Statistics	54
Media Information	57
Veteran Roster	58
First-Year Roster	60
Pronunciation Guide	62
1979 Opponents	64
Review of 1978 Season	68
1978 Statistical Review	77
All-Time Series Results with Opponents	78
All-Time Regular Season Scores	79
Earl Campbell's Records and Awards	84
Historical Highlights	86
Oiler Championship and Playoff Review	93
All-Time Draft Lists	98
All-Pro Oilers	105
Oiler Leaders by Years	
Pro Bowl Oilers	
All-Time Roster	
Individual Records	114
Team Records	120
Oilers Longest Plays	126
Opponent's Longest Plays	
Attendance Figures	
그렇게 집하다면 하는 그리고 내 집구에도 한 사람이 하는 한 어에 많은 것이 되었다고 있다고 있다.	



K. S. "Bud" ADAMS, Jr. President — Owner

K. S. "Bud" Adams this year celebrates his 20th season as owner-president of the Houston Oilers, and he hopes the upcoming season will culminate the way it all began back in 1960 — with an Oiler Championship!

Co-Founder of the American Football League (Present American Football Conference), the man who brought major league sports

to Houston, and Chairman of the Board of K.S.A. Industries and chairman and founder of Adams Resources and Energy Corp. (formerly Ada Resources, Inc.) — the keystone of Adams' interest — Bud Adams' name has been synonymous with sports and diversified business interests in the Southwest for more than twenty years.

As sole owner of the Oilers since the team's inception, Adams has seen his team win two AFL championships

and four division titles since 1960.

Following military service in World War II, Adams came to Houston in 1946 to launch his business career, and on June 3, 1947 his company was incorporated as Ada Oil Company. Through an exchange offer in 1974 Ada Resources, Inc., was formed, and in May, 1979 the corporate name was changed to Adams Resources and Energy Corporation to reflect the changing nature of the company's interests.

Adams heads a business complex of 15 companies engaged in the oil business, farming and ranching, automobile sales, real estate, securities and several other

related interests.

One of Adams' farming interests is the River Garden Farms Company, one of the largest irrigated farms in the United States, located in the Sacramento River Valley of California.

Born in Bartlesville, Oklahoma, Adams attended grade and junior high schools in that city and later went to Culver Military Academy, where he won letters in football, basketball and baseball.

Majoring in petroleum engineering, Adams attended his first year of college at Menlo College in Menlo Park,

California. He won letters in football and rugby.

In 1941, Adams transferred to the University of Kansas to continue his studies in petroleum engineering. He also lettered in football and was a member of Sigma Chi

Fraternity.

While at Kansas, Adams joined the Naval Reserve and in 1944 was selected for Officer Midshipman School and was later commissioned an ensign in the U.S. Naval Reserve. After further training, Adams joined a Pacific Fleet Carrier Aircraft Service Unit, where he was an engineering officer at an aviation repair installation.

Following V-J Day, Adams was sent to a Naval Air Station in Norman, Oklahoma, and later to Washington,



K. S. "Bud" Adams, Jr. and Orville Trask



K. S. "Bud" Adams, Jr.

D.C. as an aide to the Commanding Officer of the U.S. Navy's Congressional Liaison Office. He was later honorably discharged in 1946.

After his discharge, Adams moved to Houston, entered the oil business and became one of the city's leading

sports figures.

Typifying Adams' dedicated involvement in local community activities was his decision to support the construction of Ronald McDonald House, a home away from home for parents and families of children undergoing treatment for cancer and other serious illnesses at Texas Children's Hospital. The Oilers have engaged in various activities which have raised thousands of dollars toward construction of the Ronald House in the Plaza Del Oro area.

In recognition of his knowledge and experience, Adams was named to the board of trustees of the Pro Football Hall of Fame in Canton, Ohio. He is serving on the executive committee of the Sar Jacinto area Boy Scouts council, and is participating in a wide variety of civic and charitable activities. He also has been honored as Houston's "Salesman of the Year," "Sportsman of the Year," and "Westerner of the Year."



K. S. "Bud" Adams, Jr. and NFL Commissioner Pete Rozelle



Lou Rymkus, first Oiler Head Coach and K. S. "Bud" Adams, Jr.



O. A. "Bum" PHILLIPS Head Coach/ General Manager

Perhaps the most well known of all modern day Texans, Bum Phillips has climbed the coaching ladder of success to become one of the most respected leaders in the weekly NFL wars. His quick wit and charm allows him to keep folks at ease, but hidden behind that stern yet friendly face is one of the brightest minds in modern football history.

Bum will be the last one to take credit for the good fortunes of the 1978 season, which ended one game short of the Super Bowl. Instead he heaps praise on his players for their efforts and the coaching staff, which according to Bum, does all the actual coaching. By listening to him talk, one would think he was a casual observer rather than the master mind which has brought the Oilers to a peak not achieved since the Oilers first began playing in the AFL and were champions of that league in 1960-61.

O. A. "Bum" Phillips first came to the Oilers in March of 1974 as defensive coordinator under then Head Coach Sid Gillman. His presence was evidenced in the fact that the defense gave up a total of 282 points in his first year, as compared with the total of 447 points given up the previous year with basically the same personnel, after

installing the 3-4 defense.

The following year, Bum was named Head Coach and the team went from a 7-7 won lost record in '74 to a 10-4 in his first year at the Oiler helm. The Oilers just missed going to the playoffs that year, being undefeated outside the AFC Central, but stayed home as both Pittsburgh

and Cincinnati went to the playoffs.

Following the '76 season, Bum took on the additional title of General Manager and began building the squad into an even more balanced team. The defense had established itself with a stable of stars and Bum began building a young offensive team built around several proven veterans. Going into the 1979 season the offense has so many weapons that opposing coaches no doubt spend many hours trying to figure ways to defense "Bum's Bunch."

Bum's knack for bringing the best out of his players probably is best exemplified by the 1978 season. Early in training camp at San Angelo, Texas, Bum stressed the importance of confidence and team play. It was these characteristics, along with the strong desire to play for their coach and their "friend" that brought the '78 Oilers to within one victory of Super Bowl XIII. When injuries sidelined up to six of Bum's regulars, their replacements came on as starters and almost sent Bum to the Super Bowl. And by the way, that will be the only way he ever will attend a Super Bowl game, on the sideline with a coaches' bench pass.



Bum Phillips, Houston Oiler Head Coach/General Manager

Before coming to Houston, Bum spent 1967-71 with the San Diego Chargers as defensive coordinator, where his relationship began with Sid Gillman, who was serving as the Charger Head Coach. Prior to coaching in the proranks, Bum had collegiate stops at Oklahoma State, SMU, Texas A&M, Houston and Texas-El Paso. Bum is no stranger to local high school coaches, having jobs with four Texas high schools (Nederland, Port Neches, Amarillo and Jacksonville).

What is it about this man that enables him to get grown men to make such sacrifices and perform beyond their potential? Paul "Bear" Bryant says "Bum has a keen football mind, knows how to deal with and motivate people, and has a great deal of football imagination." Darrell Royal calls him "a coach's coach whose defensive innovations have spread throughout the country." Hayden Fry says, "He's a great teacher because he takes into consideration the mental and physical limitations of each individual player and then motivates them to perform well above their capabilities. He cares for his



Bum Phillips

players as if they were his own children." These men, all great coaches, give you a little closer insight into the

man behind the Texan cowboy hat.

Enough said about the coach, what is Bum the man, the father and husband like? Following three years of combat duty in the Marines during World War II, Bum returned to his home in East Texas and took a job in a petroleum refinery. When asked to donate to a specific charity by his supervisor, Bum instead asked to donate to one of his own choice. When told "no" by his boss, he told the man "to have my check ready at the gate, because I'm leaving." This brought about a problem the 21 year-old newly married man wasn't quite sure how to handle. "I had no idea what to do after I quit. I just climbed into my pickup and started driving home.

"On the way I passed Lamar College (now Lamar University). There were some people practicing football. I stopped to watch, and the coach came over and asked me if I was interested in trying out. I told him I was just

watching."

The coach persuaded Phillips to try out, then talked

him into accepting a scholarship.

"I really wasn't that interested," Bum recalls. "I figured it would be something to do until I got a good job."

That happened 33 years ago, and Bum is today doing what he loves in a city that he loves. He spends a lot of his time with his horses, which he keeps for both business and pleasure. Perhaps Bum's ability to make such schrewd trades for the Oilers are due in part to his ability to make good deals with the horses. But regardless, his percentages are high among both his horse trading and player swaps.

We've mentioned "Bum" many times, the nickname was given him by his younger sister Edrina whose attempts to say brother emerged as "Bumble" and later, when her vocabulary improved, to "Bum." He has remained "Bum" to his friends over the years, not letting the success change him. A super countrywestern music lover, he takes pride talking of his friendships with such C&W music stars as Willie Nelson and Waylon Jennings.

The father of six children, Bum and wife Helen are also three-time grandparents. Son Wade, the defensive line coach, and wife Laurie have two children, daughter Tracy and son Wesley Wade. Bum's other grandchild, Brandon, is the son of daughter Susan (Reeves) of Orange, Texas. Other members of the Phillips' clan include daughters Cicely (Springer), Andrea, Dee Jean and Kim Ann.



ED BILES

Defensive Coordinator/ Linebackers

Since joining the Oilers in 1974 from the New York Jets, Biles has built Houston's defense into one of the NFL's strongest hitting units. Biles has played a large role in the development of NFL stars Ted Washington, Burgess Owens, and Robert Brazile. Born in Glendale, Ohio, Biles attended Miami of Ohio on an athletic schol-

arship playing under famed Coach Ara Parseghian. His first professional experience came in New Orleans as administrative coordinator under head coach Tom Fears. Biles later moved to defensive backfield coach before joining New York in 1971. As defensive coordinator with the Oilers, the defense was ranked first in rushing defense in the NFL allowing just 3.4 yards a play in 1975. Biles, along with head coach Bum Phillips' developments in the 3-4 defense, has drawn praise from many coaching circles. His seven year record as head coach of Xavier of Ohio was 40-27-3, and under his leadership the freshman team posted two unbeaten seasons. Biles lectures at numerous clinics throughout the nation and is highly regarded as a defensive strategist. Biles and wife Jackie reside in Missouri City, and have four children: Jim, Jay, Mike, and Sharon.



JOE BUGEL

Offensive Line

With Joe Bugel's arrival in 1976 to Houston's much maligned offensive line, the Oilers turned around a losing proposition into a solid contender. Bugel's efforts were rewarded in 1978, with the line allowing fewest QB sacks (17) in NFL and blocking for NFL's leading rusher. The Oilers running game became a major threat opening consistent holes through

defensive lines under Bugel. Bugel began his coaching career at his alma mater of Western Kentucky in 1964. In 1970 he moved to the United States Naval Academy where he was offensive line coach for four years under Rick Forzano. After 1974 coaching action with Iowa State, Bugel joined Woody Hayes' staff at Ohio State. Serving two years with the Detroit Lions developing players such as Lyn Boden and David Hill, Bugel joined Houston in 1976. Joe received his BS degree at Western Kentucky in physical education where he had the best academic rating of any athlete. Joe and his wife Brenda have three children: Angie, Holly, and Jennifer. The family resides in Missouri City, Texas.



ANDY BOURGEOIS Offensive Backfield

A Louisiana native, Bourgeois joined the Oilers in 1973 after successful stints at Tulane and Texas Christian Universities. After an outstanding high school career, Andy attended Louisiana State University where he lettered in football and baseball. At LSU, Bourgeois would play on LSU's '59 and '60 Sugar Bowl teams as a member of

the famous "Chinese Bandits." After receiving his BS degree from LSU in Education, Bourgeois earned a masters degree in Guidance and Counseling from Loyola of New Orleans. Late in '74, Andy was moved to offensive backfield coach where he has helped to develop Ronnie Coleman, Rob Carpenter, Tim Wilson, and Earl Campbell. Andy has put three offensive backs on the NFL all-rookie team in the last four years, Don Hardeman, Rob Carpenter and Earl Campbell. Bourgeois and wife Lola have three children: Troy, Blake, and Drew, and reside in Missouri City, Texas.



BOB GAMBOLD Defensive Backfield

After six seasons with the Denver Broncos, Bob Gambold came to the Oilers in February of 1978 to coach the defensive backs. After graduating from Washington State University in 1952, Bob served as an aide on John Ralston's Stanford Cardinal team for nine years, coaching linebackers and overseeing defensive lineups. Bob's NFL career

includes quarterbacking the Philadelphia Eagles in 1953 and the Chicago Cardinals in 1954. As a coach of Denver's defensive backs for six years, Gambold was very instrumental in the success of their famous "Orange Crush" defense. He has tutored many All-Pro players including Billy Thompson and Louie Wright of Denver. The Oiler defensive backs gained strength in their play in 1978, especially late in the season as Houston faced playoff competition. Bob children: Valarie, Robin, and Wife Shirley have seven Cheri, Barry, Victoria, Traci and Leslie. The Gambolds reside in Missouri City, Texas.



KING HILL Receivers

The dean of Oiler coaches, King Hill grew up in the Houston area and still resides in the city he loves. An all-state high school football, basketball, and golf performer, Hill would travel to Rice University where he was a three sport standout. Hill tutored under famous head football coach Jess Neely at Rice and was named the most valuable

player by his teammates. Hill played in the 1958 Hula Bowl and was recently inducted into the Rice University Hall of Fame. Since joining the Oilers as a scout in 1970, Hill worked with the Oiler quarterbacks in 1971. Recently, King has coached the offensive receivers under Bum Phillips. Before coaching, Hill played twelve years in the NFL. Four with the St. Louis Cardinals, seven with the Philadelphia Eagles, and the last with the Minnesota Vikings. He served on the Executive Committee which negotiated the first collective bargaining agreement between the players and the NFL, and was Vice President of the NFL Players Association and team representative for 11 years. Born in Hamilton, Texas, King and wife Sharon currently live in Houston with one son, Cody.



WADE PHILLIPS Defensive Line

Since joining Houston in 1976, Phillips has tutored at least one All-Pro lineman each year, and in 1978 coached two, Curley Culp and Elvin Bethea. Born in nearby Orange, Texas, Phillips was a standout on Port Neches-Groves basketball, football, and baseball teams. He attended the University of Houston where he started for three straight years on

for three straight years on the football team. Phillips received his BS degree in physical education and speech before starting his coaching career at his alma mater, Houston, under Bill Yeoman in 1969. In 1970, Phillips moved to Orange, Texas High where he served as defensive coordinator for three years until joining the Oklahoma State coaching staff in '73. In 1975, Phillips was the defensive line coach at Kansas until 1976. Phillips oversees the defensive line positions for the Oilers that have had four All-Pro's in the last four years. Son of Oiler coach Bum Phillips, Wade and wife Laurie have two children, Tracy and Wesley.



JOHN PAUL YOUNG Special Teams

A native Texan, John Paul joined the Oilers in March 1978 as special teams coach for his first professional experience. Young, born in Dallas, led Abilene High to three straight state championships. He attended the University of Texas, El Paso, and in 1962 coached under O. A. "Bum" Phillips as linebacker coach. After two years at UTEP, Young

years at UTER, Toding served as defensive coordinator for three years at Jacksonville High School until 1967 when he was on the staff of SMU. Young joined the Texas A&M staff in 1970 under Gene Stallings as linebacker coach. During Young's tenure at A&M, the Aggies led the conference in total defense four consecutive seasons. In his playing days at UTEP, Young was a four year starter and three-time all-conference linebacker. A second team All-America, Young was selected one of eleven All-Time players from UTEP. With the Oilers last year, Young's special teams allowed only one opponent touchdown throughout the season. John and wife Dolores have two sons, John Paul, Jr. and Jason Phillips. The Youngs reside in Quail Valley, Texas.



JOE WOOLLEY Director of College Scouting

Woolley returned to the Oiler staff in June, 1978 after spending two years in private business in Houston. Serving in the dual capacity as a scout and working in quality control with the Oilers 1974-76, Joe is certainly no stranger to the Houston sports scene. Prior to his earlier tenure with the Oilers, Woolley served as head coach at Galveston Ball

High (Texas) and steered them consistently to the state playoffs. His move to Galveston ended a successful three year stint at Texarkana, Ark., as head coach in his first coaching assignment after playing both offensive/defensive tackle at Oklahoma State. Joe and his wife, the former Martha Watts, are both natives of Strong, Arkansas, and currently live in Missouri City with their son, Scott.



BOBBY BALDWIN

Baldwin assumed his first NFL position in June, 1978, as scout for the Oilers, leaving behind a coaching career that spanned 20 years. Prior to joining the Oilers, he served as assistant head coach-offensive coordinator for the University of Texas-El Paso for one and one-half years. He held a similar position at Middle Tennessee State University for two

years after serving as offensive coordinator at Kansas for one year. Baldwin served as freshman coach for the University of Houston for nine years and for a three year span at U of H, 1965-67, worked with Oiler Head Coach Bum Phillips, who was the defensive coordinator. The U of H assignment was Bobby's first college assignment after serving seven years coaching in the prep ranks. An army veteran, Baldwin played on the 1952 U of H team that posted an 8-2 record, the school's top mark to that date. A native of Huntsville, he is married to the former Ginger Richardson of Lufkin. The Baldwin's have four children, daughter Mickie, and sons Robby, John and Billy.



JERREL WILSON Scout

One of the top punters in the NFL for 16 years, Jerrel Wilson joined the scouting department with the Oilers in April of 1979. Wilson's scouting duties will include West Coast colleges and universities. Wilson, 38, spent 15 of his 16 year playing career with the Kansas City Chiefs finishing his career with New England in 1978. He holds the NFL record for

most career punts (1,068) and most yards punting (46,139). Jerrel was named to the all-time American Football League team by the Pro-Football Hall of Fame and is tied for most punting titles in a career with the legendary Sammy Baugh, (4). Born in New Orleans, Louisiana, Jerrel attended Southern Mississippi before joining the Chiefs. Jerrel resides in Huntsville, Texas where he enjoys hunting, fishing, golf, and ranching.



GREG DORAMUS Equipment Manager

Doramus joined the Oilers Public Relations department in 1973 after a two-year stint with the San Diego Chargers as Assistant Equipment Manager and Special Projects Coordinator. In '74 he moved into the ticket office handling player engagements and group sales. In 1975 Bum Phillips named Doramus Equipment Manager. Dora-


mus, a member of the Association, is a native attended Texas A&I where he served as trainer and equipment manager and received his BBA and Teachers Certificate in business. During the off season, he coaches the Oilers basketball squad which is unbeaten over the past three years. Greg is married to the former Sharon Mihalko of San Antonio, Texas and has two children, Karen and Joshua. The Poramus' reside in Houston.



JERRY MEINS Head Trainer

Meins has been with the Oilers since 1974 when he was named strength coach. Before joining the Oilers, he was the assistant trainer at the University of Southern California for four years. While at Southern Cal, he worked with the 1972 National Champion football team, two Rose Bowl squads and four baseball championship teams. Meins also

served as head trainer at Pueblo High in Tucson, Arizona. A native of Hawarden, Iowa, he received a BA degree in physical education from the University of North Iowa and his Masters from the University of Arizona. Meins was in the initial Athletic Training Class in a Masters Program at Arizona. He is a Certified Athletic Trainer and a member of the Southwest Athletic Trainers Association. Jerry, whose main hobby is training dogs for field trials, won his first ribbon in May, 1977. He is a bachelor and resides in Houston.





LADD K. HERCZEG Senior Vice President Chief Administrative Officer

Herczeg joined the Oilers organization in March of 1976 in the duel role of Financial Vice-President of KSA Industries, Inc. (parent company) and the Houston Oilers. Shortly thereafter, he was elected to the Oilers Board of Directors. In January, 1977, Herczeg was elevated to the post of Senior Vice President of both companies and elected

to KSA Industries' Board of Directors. In May, 1978, Herczeg assumed full time responsibilities as Chief Administrative Officer of the Oilers. A native of Cleveland, Ohio, Herczeg played high school football at Cleveland Benedictine and earned a football scholarship to the University of Hawaii, but after being injured, transferred to Ohio State University where he graduated magna cum laude and ranked third in the College of Administrative Sciences in June, 1968. Upon graduation, he joined Arthur Andersen & Co., an international CPA firm, where he earned his Certified Public Accountant Certificate before being inducted into the U.S. Army in May, 1969. His nineteen months of active duty included a one-year tour of duty in South Vietnam. Herczeg rejoined Arthur Andersen & Co. in February, 1971 and was promoted to the firm's executive team in 1975. During his tenure with the firm, he was consultant to clients in numerous industries including the Cleveland Browns for five years. The 33year-old Herczeg is a member of the American Institute of Certified Public Accountants, Beta Gamma Sigma, and the Pacesetters of Ohio State University. He serves on the board of Children's Oncology Services of Texas, Inc., the organization which is spearheading construction of Ronald McDonald House. Herczeg is married to the former Kathleen M. Vinson of Bedford, Ohio and resides in Missouri City, a suburb of Houston.



PAT PEPPLER Assistant General Manager

Pat Peppler joined the Houston Oilers organization on February 2, 1977 as assistant general manager and brings a wealth of professional football experience to the post, and has played a vital role in the molding of four Super Bowl championship teams. A 1948 graduate of Michigan State University where he played football, basketball and baseball,

Peppler launched a coaching career in East Lansing. Michigan after a brief stint in pro baseball before moving into the collegiate ranks as an assistant coach at North Carolina State University for eight years. After a oneyear tour with Wake Forest University, Peppler joined Vince Lombardi at Green Bay as Director of Player Personnel, and put the pieces in place during the golden era of the Packers that saw them winning the NFL title in 1965, and back-to-back Super Bowl titles in 1967 and 1968. During his tenure at Green Bay, Peppler also served as the club's assistant general manager. In 1971 he became the Director of Pro Scouting for the Miami Dolphins and twice more (1973 and 1974) shared in the glory of consecutive Super Bowl championships. A native of Baltimore, Maryland, Peppler moved on to Atlanta to begin the monumental task of rebuilding the Falcons as the team's General Manager, and later assumed the role as head coach for the latter part of the season, and stunned the football world with consecutive wins over Dallas and San Francisco. The quick-witted and personable Peppler is the father of six children, Mrs. Greg (Pamela) Nickoli, 30; Susan Hamachek, 28; Walter, 27; Terry, 23; John, 18; and Jim 17.



MIKE MCCLURE

Vice President Director of Public Relations/Marketing

Mike McClure joined the Oilers organization on March 5, 1979 as Vice President of Public Relations and Marketing. McClure has a broad background in communications and sports administration, and prior to joining the Oilers served five years as Director of Public Relations and Marketing for the Chicago Bulls of the NBA. A native of Chicago,

he attended DePauw University of Greencastle, Indiana, where he majored in Speech with emphasis on radio and TV broadcasting. He began his career with the City News Bureau of Chicago and joined the staff of the Chicago Tribune in 1965 as a reporter in the financial department. He was a Public Relations Advisor for Peoples Gas Company from 1966-69 when he entered the sports field as sports director of WLFI-TV in Lafayette, Indiana. In 1970 he was named Director of the Big Ten Conference Service Bureau, and he served three years for the late Commissioner Bill Reed and current Commissioner Wayne Duke. The 37-year-old McClure won backto-back Best in the Nation awards in 1971 and 1972 for publications he produced. He was honored as one of the Ten Outstanding Young Citizens in Chicago in 1973, and

was included in the 1973 edition of Outstanding Young Men of America. He is a member of the Houston Advertising Federation, the Houston Sportswriters and Sportscasters Association, and numerous professional, fraternal and charitable organizations. McClure is married to the former Brenda G. Jones of Thawville, Illinois, and they reside in Missouri City with their two sons, Michael, 12 and Matthew, 9.



LEWIS MANGUM Business Manager

Mangum came to the Oilers after working for six years with Oiler owner K. S. (Bud) Adams, Jr. as an accountant for Ada Oil Company. During his 12 year tenure, Mangum has been a key behind-the-scenes administrator in the Oiler organization whose duties have included controller, traveling secretary, business manager and just about anything

connected with the general operating procedures of a major sports franchise. A native of Kosciusko, Mississippi, he attended Ole Miss for two years, graduated from the University of Houston with a BBA major in Accounting. Mangum is married to the former La Verne Michalka of Cameron, Texas. The Mangums have three children, twin girls Lucy and Laura and one son Larry. They reside in Sharpstown, Texas, where Lewis is very active in Little League basebal.



RICK NICHOLS Ticket Manager

Nichols joined the Oilers in 1973 as a part-time aide in the public relations department. Two years later he became a permanent member of the Oilers ticket office staff and in January, 1977 was named Assistant Ticket Manager. Rick currently is the youngest ticket manager in the NFL. He was elevated to the post of ticket manager in February,

1978. Nichols is a 1975 graduate of the University of Houston with a BBA in Marketing. While at Houston, he served as a Student Assistant Sports Information Director for one year. A native of Tulsa, Oklahoma, Nichols is married to the former Pam Lipsmeyer of Little Rock, Arkansas and they are the parents of one child, Rhett. The Nichols' reside in Spring.





Alcorn A&M 6-3 195

Born: September 21, 1949

Year Oiler: 9 Year NFL: 9

How Acquired: Drafted 6th,

1971

Led team in interceptions last year with five (career high) Played in all 19 games last season, despite broken jaw which was wired for several games Credited with 40 tackles and one fumble recovery in '78 . . . Returned interception 95 yards for TD vs Green Bay in 1977 Earned starting berth in rookie year and has since played in 112 games . . . Collected 21 career interceptions . . . All-Southwestern Conference safety Played on National Negro College Champion in 1968 and 1969 and runner-up in 1970 . . . Pittsburgh Courier All-America. Played on three SWAC Championship teams . . . Native of Montgomery, Alabama . . . George Washington Carver High . . . Resides in Houston and is very active with the Big Brothers . . . Selected for the 'Outstanding Big Brother Award in 1975 Married to the former Carolyn Elaine Whitney of Yazoo City, Mississippi and has one son, Michael Sterling.

Year	No.	REER INTE	ERCEPTIO Avg.	NS TD	LG
	1			0	
1971	4	74	18.5	0	36
1972	1	16	16.0	0	16
1973	3	3	1.0	0	3
1974	2	56	28.0	0	29
1975	3	41	13.7	0	32
1976	0	0	0	0	0
1977	3	111	37.1	1	95t
1978	5	51	10.2	0	29
Totals	21	352	16.8	1	951

MIKE BARBER, TE



Louisiana Tech

Born: June 4, 1953

Year Oiler: 3

Year NFL: 3

How Acquired: Drafted 2nd,

1976

86

Started every game last season . . . Led team in average gain per catch (16.0) in '78 Second on club in both receptions (32) and TDs receiving (3) Grabbed nine passes for 21.7 average and two TDs in three playoff games last year. . . . Missed the 1976 season because of tendonitis . . . First team All-American, AP and NEA Senior Bowl . . . 57 collegiate career receptions for 1,235 yards and 17 TD's . . . First catch as a collegian was a school record 94-yard TD . . . Two-time All-America . . . Placed in both 440-yard and 120-yard hurdle races in Southland Conference track meet . . . Born in Marshall, Texas . . . White Oak High QB and MLB Has own business, designs and

manufactures bands for western style hats Enjoys outdoors, hunting and fishing Resides in Houston.

CAREER INTERCEPTIONS							
Year	No.	Yards	Avg.	TD	LG		
1977	9	94	10.4	1	23		
1978	32	513	16.0	3	72t		
Totals	41	607	14.8	4	72t		

STEVE BAUMGARTNER, LB

63



Purdue 6-7 225

Born: March 26, 1951

Year Oiler: 3 Year NFL: 7

How Acquired: Claimed from waivers, 1977

Joined Oilers late in '77 season, saw action in 6 games with Houston, recovered two fumbles, credited with one sack Played in 56 consecutive games with the Saints, 1973-76 Prior to 1978 season, moved to LB from DE to utilize size and speed Saw action in all 19 games last year as LB and special teamer... All-Big Ten selection in 1972... Credited with 140 tackles, 18 for losses in final two years at Purdue.... Received degree in economics Works with New Orleans Police Department during off season Nickname is "Bomber," collects beer cans as hobby Attended Benet Academy in Lisle, Illinois Steve and wife Mary have two daughters, Amy and Sara, ages 5 and 3 Resides in Metairie, Louisiana.

ELVIN BETHEA, DE



North Carolina A&T 65

6-2 260

Born: March 1, 1946

Year Oiler: 12

Year NFL: 12

How Acquired: Drafted 3rd, 1968

Came off surgery for broken arm in 1977 to gain All Pro honors in '78 ... Led team in sacks (8) during regular season and added two more in playoffs ... 51 tackles and 53 assists plus two fumble recoveries in '78 ... Selected for Pro Bowl for sixth time last year (also named 1971-76) Set Oiler record for most consecutive games played (135) before arm injury vs. Oak-land ended streak in 1977 . . . Was team leader in sacks six times in the last ten years . . . Made 4 QB sacks and recovered one fumble vs San Diego in '76 Has scored one TD in his career, 38-yard fumble return against Cincinnati in 1974, the following year he registered his first safety, also against the Bengals . . . Has served as team Captain and player representative . . . Two-year NAIA All-American at North Carolina

A&T.... Also participated in track program.... Born in Trenton, New Jersey.... Central High in Trenton.... Enjoys fishing and hunting and archeny.... Nickname: Big E.... Elvin and wife Charlie have two childen, Lamonte and Brittany, ages 6 and 4 and reside in Houston.

GREGG BINGHAM, MLB

54



Purdue 6-1 230

Born: March 13, 1951

Year Oiler: 7 Year NFL: 7

How Acquired: Drafted 4th,

1973

Has started every game since joining the Oilers in '73 a string of 89 games going into the '79 season Has led the Oilers in tackles and assists each of the past six seasons . . . '78 totals include 109 tackles, 114 assists, two fumbles forced, one sack and one fumble recovery Game high tackles in '78 was 10 vs. Kansas City . . . Grabbed two interceptions during '78 playoffs . . . Plays on field goal and PAT special teams . . . 14 career interceptions . . . Made 3 interceptions against Buffalo in '74 Selected on All-Rookie Pro '74 . . . All-Big Ten and All American . . . UPI Lineman of the Week at least once per Purdue . . . Made 128 unassisted tackles in junior season . . . North-South All-Star Game . . . Native of Chicago, Illinois Gordon Tech High Married to the former Maureen Foster of Long Beach, California and has one daughter, Stevie . . . Resides in Houston and operates a fleet of car wash agencies.

	CAREER INTERCEPTIONS						
Year	No.	Yards	Avg.	TD	LG		
1973	2	22	11.0	0	18		
1974	4	36	9.0	0	18		
1975	4	57	14.3	0	26		
1976	2	18	9.0	0	15		
1977	2	36	18.0	0	30		
1978	0	0	0	0	0		
Totals	14	169	12.0	0	30		

Additional statistics: recovered one fumble, 1974; recovered three fumbles, 1976.

ROBERT BRAZILE, OLB

52



Jackson State 6-4 238

Born: February 7, 1953

Year Oiler: 5 Year NFL: 5

How Acquired: Drafted 1st,

1975

Has been a starter since joining the Oilers Rapidly estab-

lishing himself as one of premier linebackers in NFL . . . Defensive Rookie of Year in '75 and has made All Pro the last three years ('76-'78) . . . Second on team in both tackles (91) and assists (94) in '78, also credited with 5 sacks . . . '78 high was 10 tackles vs. Buffalo . . . One interception, returned for 30 yards in '78 Selected by NFL Players Association as top linebacker in AFC . . . Has 4.6 speed in the 40 . . . Has seen action on special teams and was a stand-out performer . . . Started college career as a tight end but moved to linebacker sophomore year . . . Set school record with 129 tackles and 79 assists in '74 . . . Consensus All-American and unanimous All-Conference . . . Senior Bowl and College All-Star Games Was the 6th player selected in the '75 NFL draft . . . Born in Mobile, Alabama Married to the former Alice Cook The Braziles' have two children, Sherri and Robert III and reside in Houston. Has participated with the Boys Club of America Camp in Tampa, Fla. Was honored by the Big Brothers in 1977.

Year	No.	Yards	Avg.	LG	TD
1975	1	:8	8	8	0
1976	3	40	13.3	16	0
1978	1	30	30	30	0

KEN BURROUGH, WR

00



Texas Southern 6-4 210 Born: July 14, 1948 Year Oiler: 9 Year NFL: 10

How Acquired: Trade from New Orleans,

1971

 graduated from Prairie View University Resides in Houston.

	CAREER RECEIVING							
Year	Team	No.	Yards	Avg.	TD	LG		
1970	(N.O.)	13	196	15.1	2	35		
1971	(Hou)	25	370	14.8	1	62t		
1972	(Hou)	26	521	20.0	4	80t		
1973	(Hou)	43	577	13.4	2	49t		
1974	(Hou)	36	492	13.7	2	51		
1975	'(Hou)	53	*1063	20.1	8	77t		
1976	(Hou)	51	932	18.2	7	69		
1977	(Hou)	43	**816	19.0	8	85t		
1978	(Hou)	47	624	13.3	2	44		
Totals	- Marie Con	337	5592	16.6	36	85t		

denotes led the NFL
 denotes led the AFC

Additional statistics: Returned 15 kickoffs for 298 yards, 1970; returned eight kickoffs for 157 yards, 1971.

EARL CAMPBELL, RB



Texas

5-11

224

Born: March 29, 1955

Year Oiler: 2 Year NFL: 2

How Acquired: Drafted 1st,

1978

Completed one of most spectacular rookie seasons in NFL history, winning 29 major awards and establishing numerous NFL and Oiler records (see page 84) Top game of '78 vs. Miami, 199 yards and four TDs, scored three TDs vs. Pittsburgh Oct. 23 (both Monday night games, giving him seven of his 13 TDs in nationally televised games) . . . First rookie to lead NFL in rushing since Jim Brown in 1957 . . . Rushed for 264 yards (3.5 avg.) and two TDs in '78 playoffs . . . 81 yard run for TD vs. Miami, second longest rush in Oiler history . . . 1977 Heisman Trophy winner . . . Consensus All-American in 1977, four time first team All-Southwest Conference . . . Rushed for 4,444 yards during college career . . . Returned to Texas and graduated with degree in speech communication following rookie year . . . Born in Tyler, Texas and resides in Houston.

CAREER RUSHING							
Year	Att.	Yards	Avg.	LG	TD		
1978	302	1450*	4.8	81t	13		

Year	No.	CAREER Yards	RECEIVING Avg.	LG	TD	
1978	12	48	4.0	20	0	

⁻ denotes led NFL



Miami, Ohio 6-1 214

Born: April 20, 1955

Year Oiler: 2 Year NFL: 2

How Acquired: Drafted 3rd

choice in 3rd round, 1977

	CAR		An		
Year	TC	Yards	Avg.	TD	LG
1977	144	652	4.5	1	77
1978	82	348	4.3	5	20
Totals	226	1000	4.4	6	77

CAREER RECEIVING							
Year	No.	Yards	Avg.	LG	TD		
1977	23	156	6.8	27	0		
1978	17	150	8.8	37	0		
Totals	40	306	7.7	37	0		

DAVID CARTER, C



Western Kentucky 6-2 225

Born: November 27, 1953

Year Oiler: 2 Year NFL: 2

How Acquired: Drafted 2nd

choice in 6th round, 1977

Has seen action in every game during his two years with the

Oilers Handles most deep snaps and is solid special teams performer Credited with one fumble recovery in 1977 All-Ohio Valley Conference in junior year Played in North-South All-Star game Starter in Division II national playoffs in 1973-75 Captain at Western Kentucky his senior season . . . Education major Catcher on the baseball team at Western Kentucky for two seasons and was also the designated hitter . . . Tied school record for most doubles in a season Won high school All-State honors at Lincoln High School in Vincennes, Indiana. Married to former Beth Minderman of Vincennes, Indiana. Beth has her degree from Indiana State in Special Education Resides in Houston.

RICH CASTER, WR

88



Jackson State 6-5 230

Born: November 16, 1948

Year Oiler: 2 Year NFL: 10

How Acquired: Trade from New York Jets, 1978

Acquired from N.Y. Jets prior to '78 season . . . Led Oilers in TDs receiving with five clutch grabs . . . Playoff stats show Rich with 8 catches for 67 yards . . . With Burrough and Caster in lineup, Oilers have 20 years of NFL experience at WR and with their great speed will give secondary many things to think about . . . Left Jets with impressive credentials: third in career catches (245) and yards receiving (2,733), second in career TDs via receptions (36) . . . Named to Pro Bowl following '72, '74 and '75 seasons . . . Topped NFL tight ends in yardage in '74 and '75 . . . Best game of career in '72 at Baltimore: six catches for 204 yards with TDs of 80, 79 and 10 . . . Wide receiver and tight end at Jackson State Caught 160 passes for 3,638 yards and 28 TDs . . . averaged 27.4 yards per catch as a senior . . . played in Chicago College All-Star Game . . . also a track standout . . . Rich and wife, America have one daughter, Shannon . . . has degree in mathematics . . . served as chairman of the March of Dimes Walk-a-Thon in New York City in 1976 and 1977 . . . received Gordon's Good Guy Award for his efforts . . . enjoys playing tennis and basketball . . . birthplace Mobile, Ala. and resides in Westbury, N.Y.

87	TTI		and the second second	RECEIV		10	mn
Year	Team	GP	No.	Yards	Avg.	LG	TD
1970	Jets	14	19	393	20.7	72t	3
1971	Jets	14	26	454	17.5	57t	6
1972	Jets	14	39	833	21.4	80t	10
1973	Jets	14	35	593	16.9	49	4
1974	Jets	13	38	745	19.6	89t	7
1975	Jets	14	47	820	17.4	91"	4
1976	Jets	14	31	391	12.6	41	1
1977	Jets	10	10	205	20.5	58	1
1978	Oilers	19	20	316	15.8	47t	5
	Totals	126	264	4750	17.9	91t	41



Alabama A&M 5-10 198

Born: July 9, 1951

Year Oiler: 6

Year NFL: 6

How Acquired: Free Agent, 1974

Performed excellently in key third down situations, being called in because of uncanny knack for reading defenses Most of his 19 catches were for first downs as he became "Mr. Clutch" . . . Top career single game effort — 142 yards rushing vs. Tampa Bay in '76 Returned punt 69 yards for TD vs. Bengals in '76 Top Oiler ground gainer '75-'76'-'77 . . . Standout athlete at Alabama A&M . . . Football and baseball . . . Team MVP, 1970, All-SIAC, 1970-71-72 and North Alabama MVP, 1970 . . . Played and roomed with brother for two years in college, in one game Ronnie scored two TDs on offense while his brother, Percy a middle linebacker, scored two on interceptions . . . Received Bachelor of Science Degree in social studies Born in Jasper, Alabama . . . Walker High, QB, RB, DB and LB Hobbies include: Rowling diving swimming seledding

horin Basper, Alabama Walker high, QB, RB, DB and LB, Hobbies include: Bowling, diving, swimming, sledding, hunting and fishing . . . Nickname: Bubble Eyes Honored when his hometown, Jasper, Ala. celebrated 'Ronnie Coleman Day' in 1977 Married to the former Linda Means of Eutan, Ala The Colemans and their daughter Tiffany and son Kapper Beached when the six horizontal in Huntary and son the colemans and their daughter Tiffany and son the colemans and the colemans and their daughter Tiffany and the colemans and the

Karon Rashad make their home in Houston.

CAREER RUSHING Year TC Yards Avg. TD L							
rear	10	iaras	Avg.	TD	LG		
1974	52	193	3.7	1	37		
1975	175	790	4.5	5	46t		
1976	171	684	4.0	2	39		
1977	185	660	3.4	5	22		
1978	59	180	3.4	1	34		
Totals	583	2327	3.9	13	461		

CAREER RECEIVING						
Year	No.	Yards	Avg.	TD	LG	
1974	4	9	2.3	0	7	
1975	18	129	7.2	0	15	
1976	39	228	5.8	3	19	
1977	185	660	3.4	5	22	
1978	19	246	12.9	1	33	
Totals	265	1518	5.7	14	33	

CAREER KICKOFF RETURNS							
Year	No.	Yards	Avg.	TD	LG		
1974	3	91	30.3	0	39		
1975	8	149	18.6	0	27		
1976	None						
1977	None						
1978	3	45	15.0	0	28		
Totals	14	285	20.4	0	28 39		

CAREER PUNT RETURNS								
Year	No.	FC	Yards	Avg.	TD	LG		
1975	1	0	0	.0	0	0		
1976	7	2	91	13.0	69t	1		
1977	None							
1978	16	1	142	8.9	0	32		
Totals	24	3	233	9.7	69t	1		



Arizona State 6-1 265

Born: October 10, 1946

Year Oiler: 5 Year NFL: 11

How Acquired: Trade from Kansas City, 1974

One of strongest lineman in NFL, Curley earned All Pro honors for the fourth consecutive year with the Oilers and the fifth time in his career (Kansas City in '72) ... Finished season with 61 tackles, 26 assists, 2 fumbles forced and 3 sacks ... Recorded 7 tackles vs. Bengals (2) for '78 high ... Pro Bowl participant in 1972 with KC and Oilers ('75-'78) ... co-captain of AFC squad in '77 ... Selected by NEA as NFL's Most Outstanding Defensive Player in 1975 ... Member of Super Bowl champions KC in 1970 ... Led Oilers in sacks in '75 with 11½ ... Houston Professional Athlete of Year in '75 ... Drafted by Denver, 2nd 1968 ... Traded by Broncos to Kansas City for 4th round draft choice, 1968 ... Traded with 1st round choice from Chiefs to Oilers for DT John Matuszak and a 3rd choice, 1974 ... Two-sport standout at Arizona State ... All-America in football and NCAA heavyweight wrestling champion in '68 ... Named to the U.S. '68 Olympic wrestling squad ... Three time WAC wrestling champ ... Time and Sporting News All-America honors twice ... WAC lineman of year in '68 ... Who's Who Among College and Universities in '67 ... Graduated with B average ... Born in Yuma, Arizona ... Excellent paddle ball player ... One of ten children ... Stengthened body tossing 50-pound barrels on fathers farm ... Enjoys music ... Makes home in Houston with wife Delores and son Christopher.

BILL CURRIER, DB



20

South Carolina 6-0 190 Born: January 5, 1955 Year Oiler: 2

Year NFL: 2

How Acquired: Drafted 9th, 1977

Two year starter, member of '77 AFC All Rookie team ... 48 tackles, 37 assists, 2 fumbles forced, one fumble recovery and one interception in '78 ... Recorded seven tackles vs. Pittsburgh (2) for top game of '78 ... Three year starter at South Carolina ... High among teams leading tacklers past two seasons ... Selected on All South Independent All Star squad ... Blue-Gray Game ... Active member of Fellowship of Christian Athletes ... Regional representative for local FCA office ... Physical Education Major ... Bill and wife Katie reside in Houston.

CAREER INTERCEPTIONS							
Yards	No.	Yards	Avg.	TD	LG		
1977	2	0	0.0	0	0		
1978	1	8	8.0	0	8		
Totals	3	8	2.7	0	8		

JIMMY DEAN, DE

67



Texas A&M

6-4 252

Year Oiler: 2

Year NFL: 2

How Acquired: Trade from

Born: January 8, 1955

Buffalo

Played in three games in '78 before injury On injured reserve for entire '77 season following trade from Buffalo Played under Oiler coach John Paul Young while at Texas A&M Born in Bryan, Texas and resides in Houston.

JOHNNY DIRDEN, WR

81



3-0 190

Born: March 14, 1952

Year Oiler: 2

Year NFL: 2

How Acquired: Free Agent,

1978

Played in all 19 games in '78....10th in NFL in kickoff returns in '78....32 returns for 780 yards (24.4 avg.).... Used on special teams and back up wide receiver.... Signed as free agent after trying out with Oilers.... Cement truck driver before signing with Oilers.... Attended Sam Houston State.... Resides in Houston with wife Delores Ann and children Maryann, Shawn and Thomas.

	RNS				
Year	No.	Yards	Avg.	LG	TD
1978	32	780	24.4	60	0

ANDY DORRIS, DE

69



New Mexico State 6-4 240

Born: August 11, 1951

Year Oiler: 3

Year NFL: 7

How Acquired: Free Agent, 1977

Played in all 19 games last season Played primarily in

passing situations, was responsible for four key quarterback sacks during the year Had 22 tackles, 19 assisted in '78 Starter for New Orleans Saints in '75-'76 Drafted by Cleveland in 1973, also with St. Louis . . . First team all-Missouri Valley team in 1972 Teams MVP in 1972 Works with New Orleans police department during off-season . . . Andy and wife Mary have two children, daughter Meridith, and son Zach The Dorrises reside in New Orleans.

TOM DUNIVEN, QB



Texas Tech 6-3 210

Born: May 20, 1954

Year Oiler: 3 Year NFL: 3

How Acquired: Claimed via

waivers from Cincinnati, 1977

Did not see game action in '78.... Was on inactive roster in rookie season of '77.... Three-year starter at Texas Tech.... Career completion average better than 55%.... Tommy is married and resides in Houston, Texas, and he and his wife are expecting their first child.

ED FISHER, OG



Arizona State 6-3 250

Born: May 31, 1949

Year Oiler: 6 Year NFL: 6

How Acquired: Free Agent,

1974

Started all 19 games in '78 Helped solidify offensive line that gave up fewest sacks in NFL . . . Signed as a free agent in 1973 by Kansas City . . . Claimed by Houston in '74 . . . All-Conference OT at Arizona State . . . Received Bachelor of Arts degree in secondary education . . . Born in Stockton, California . . . Lincoln High, OT and DT . . . Hobbies: working with stain glass windows, racketball and restoring antiques . . . Resides in Phoenix, Arizona.

32

16



Houston 5-10 185

Born: June 5, 1954

Year Oiler: 2 Year NFL: 2

How Acquired: Drafted 8th,

Suffered season long leg injury at beginning of '78 season and saw no game action . . . Fully rehabilitated for '79 Started every game of '77 rookie season Played tight end last season in college after starting at split end Played for Southwest Conference Champion and participated in three bowl games Resides in Houston.

	(CAREER R	ECEIVING		
Year	No.	Yards	Avg.	TD	LG
1977	15	208	13.8	0	56
1978	Did No	ot Play - In	jured		
Totals	15	208	13.8	0	56

TONI FRITSCH, K



No College 5-7 195

Born: July 10, 1945

Year Oiler: 3

Year NFL: 9

How Acquired: Free Agent, 1977

Finished 3rd in NFL in field goal accuracy in '78.... Made 14 of 18 attempts during season.... Decided four games with successful field goals.... Hit 31 of 33 extra points in '78.... Previously played for San Diego and Dallas.... Austrian soccer player for eight years before being signed by Dallas.... Can speak four languages fluently.... Lives in Dallas with wife Sonja and children Hans and Sasha.

CAREER SCORING								
Year	Team	FGA	FGM	LG	PAT	TP		
1971	Dallas	8	5	46	2-2	17		
1972	Dallas	26	21	54	36-36	99		
1973	Dallas	28	18	37	43-43	97		
1974	Did No	t Play	- Injure	d				
1975	Dallas	35	22	43	38-40	104		
1976	San Diego	12	6	48	11-14	29		
1977	Houston	16	12	46	19-20	55		
1978	Houston	18	14		31-33	73		
	Totals	143	98	54	180-188	474		

LARRY HARRIS, G

74



Oklahoma State

6-3 274

Born: August 4, 1954

Year Oiler: 2

Year NFL: 2

How Acquired: Free Agent,

1978

Originally signed by Houston in '76, he was claimed by Buffalo in '77 before rejoining the Oilers in '78 Played for Jim Stanley's Oklahoma State Cowboy team.

CONWAY HAYMAN, G





Delaware 6-3 260

Born: January 9, 1949

Year Oiler: 5

Year NFL: 7

How Acquired: Free Agent,

1975

Started all 19 games in '78 Helped Houston's offensive line record fewest sacks against average (17) in NFL Three year letterman at Delaware Drafted by Washington in 6th round in 1971 All-MAC, All-East and All-America . . . Also played basketball . . . Born in Newark, Delaware . . . Newark High, end and tackle Brother Gary played with Seattle in '76 and Buffalo in '74 and '75 Hobbies: tennis, reading, writing, dancing, boxing and sewing . . . Enjoys working with young people . . . One of three elected 'Concerned Citizen of Columbia, 1973' . . . Nickname; Earl . . . Makes home in Houston with wife and sons Troy and Tony.

AL JOHNSON, DB





Cincinnati 6-0 200

Born: June 17, 1950

Year Oiler: 8

Year NFL: 8

How Acquired: Free Agent, 1972

Saw action in 10 games in '78 after retiring at beginning of season . . . Excellent special teams captain . . . Returned 8 kickoffs for 150 yards in '76 . . . QB at Univ. of Cincinnati Outstanding Offensive Back Award three years in row . . . Cocaptain . . . Born in Baltimore, Maryland . . . Hobbies include music and cars . . . Married to Cheryl and have one son Albert III . . . Resides in Missouri City, Texas.



Widener

5-9 170

Born: January 21, 1952

Year Oiler: 6

Year NFL: 6

How Acquired: Drafted 15th,

Year	No.	CAREER R. Yards	ECEIVING Avg.	TD	LG
1974	29	388	13.4	2	44
1975	37	393	10.6	1	30
1976	47	495	10.5	4	40
1977	20	412	20.6	3	71t
1978	1	10	10.0	0	10
Totals	134	1698	12.7	10	71t

CAREER PUNT RETURNS									
Year	No.	FC	Yards	Avg.	TD	LG			
1974	30	3	409	13.6	0	49			
1975	40	1	612	15.3	3	83t			
1976	38	9	403	10.6	0	46			
1977	35	8	539	15.4	3	87t			
1978	8	0	60	7.5	0	20			
Totals	151	21	2021	13.4	6	87t			

CAREER KICKOFF RETURNS								
Year	No.	Yards	Avg.	TD	LG			
1974	29	7.85	27.1	0	67			
1975	33	798	24.2	1	81t			
1977	25	630	24.2	1	76t			
1978	4	73	18.3	0	23			
Totals	117	2865	24.5	1	81t			

CAREER RUSHING								
Year	TC	Yards	Avg.	TD	LG			
1974	5	82	16.4	1	47t			
1975	5	17	3.4	0	19			
1976	6	6	1.0	0	6			
1977	6	102	17.0	1	61t			
1978	0	0	0.0	0	0			
Totals	22	207	9.4	2	61t			

CAREER CO			
Year	P-Ret	KO-Ret	Total
1974	409	785	1194
1975	612	798	1410
1976	403	579	982
1977	539	630	1169
1978	60	73	133
Totals	2023	2865	4888

CAREER COMBINED YARDAGE (Rush - Receiving - P-Ret - KO-Ret)

Year				P-Ret. Yds.					LG
1974	93	82	388	409	785	1664	17.9	3	67
1975	115	17	393	612	798	1820	15.8	5	83t
1976	117	6	495	403	579	1483	12.7	4	53
1977	86	102	412	539	630	1683	19.5	7	87t
1978	13	0	10	60	73	143	11.0	0	23
Totals	423	207	1788	1002	2865	6793	16.1	19	87t

KEN KENNARD, MG



Angelo State University

6-2 245

Born: October 4, 1954

Year Oiler: 3 Year NFL: 3

How Acquired: Free Agent,

Played in all 19 Oiler games in '78.... Valuable special team player.... Made 10 tackles and assisted on 16 tackles in '78.... Recorded 1 QB sack.... Born October 4, 1954 in Ft. Worth and resides in Houston with wife Pansey and son Ken, Jr.

STEVE KINER, LB



Tennessee

6-1 225

Born: June 12, 1947

Year Oiler: 6

Year NFL: 9

How Acquired: Trade from New England,

1974

Started all 19 contests in '78 and has not missed a game in past 5

seasons 3rd round pick by Dallas in 1970 Recorded 69 tackles, 90 assisted, 1 forced fumble, and recovered 1 fumble Played in '70 Sugar Bowl game . . . A four year starter Southeastern Conference Sophomore of the Year Two-time All-American at Tennessee Born in Sandstone, Minnesota Resides in Houston, where he owns and operates several car washes.

Year	Team	No.	INTERC: Yards		TD	LG
rear	ream	140.	larus	Avg.	ID	LU
1970	(Dal)	1	28	28.0	0	28
1971	(N.E.)	4	25	6.3	0	25
1973	(N.E.)	None				
1974	(Hou)	1	34	34.0	0	34
1975	(Hou)	2	7	3.5	0	7
1976	(Hou)	None				
1977	(Hou)	1	18	18.0	0	18
1978	(Hou)	1	3	3.0	0	3
Totals		10	115	11.5	0	34

KURT KNOFF, DB

25



Kansas

6-2 188

Born: April 6, 1954

Year Oiler: 3

Year NFL: 4

How Acquired: Free Agent,

1977

Key interception vs. Pittsburgh (1) last season played in all 19 games in '78 contributed 27 tackles, 13 assisted tackles, and 1 interception . . . had two games of 9 tackles in '78 previously with Denver Broncos . . . Four-year starter for Kansas . . . , Degree in Business Administration . . . High school athlete of the year in Minnesota . . . A three time All-Big Eight Selection . . . Outstanding baseball prospect . . . Considered a block busting tackler Kurt resides in Houston.

_	CAREER	INTERCE	PTIONS		
Year	No.	Yards	Avg.	LG	TD
1978	1	6	6	6	0

CARL MAUCK, C





Southern Illinois 6-4 250

Born: July 7, 1947

Year Oiler: 5

Year NFL: 11

How Acquired: Trade from

San Diego,

1975

Helped lead Houston's NFL record of fewest QB sacks made by opponent (17) on Houston Played and started all 19 games

in '78....Recovered one fumble for a TD in '72....A dedicated player, plays with great intensity.... His version of the "Oiler Cannonball" became hot selling 45 RPM record in playoff stretch.... Has started 116 consecutive NFL Games....Business management degree from SIU (4.57 out of possible 5.0)....Captain of Oiler basketball team undefeated last 3 years....Resides in Houston with wife Vickie and their three children, Timmy, Christina and Teresa.

GUIDO MERKENS, WR

29



6-1 200 Born: August 14, 1955

Year Oiler: 2 Year NFL: 2

How Acquired: Free Agent '78

Returned 13 punts for 132 yards in '78... Switched from Defensive back to receiver when injuries depleted roster... Very versatile, caught 1 pass for 6 yards... Recommended for tryout by softball teammate Jerrel Wilson, now an Oiler scout... Attended Sam Houston State... Guido and wife Vicki have one child, Guido A. Merkens III (Trey)... The Merkens reside in Houston.

CAREER PUNT RETURNS									
Year	No.	Yards	Avg.	LG	TD				
1978	13	132	10.2	42	0				

Additional statistics: Caught 1 pass for 6 yards ('78). Returned two KOs in playoffs for 57 yards, long 35.

JIM MOL, DE

68



Morningside 6-6 245

Born: March 29, 1956

Year Oiler: 1

Year NFL: 1

How Acquired: Drafted 9th, 1978

On injured reserve throughout '78 season At Morningside, was credited with 54 tackles, 48 assists, and 12 sacks Good physical strength Born in Sioux Center, Iowa Named Defensive Player of the Year at Morningside in 1977 Resides in Houston during year.

GIFFORD NIELSEN, QB

14



Brigham Young

6-41/2 205

Born: October 25, 1954

Year Oiler: 2 Year NFL: 2

How Acquired: Drafted 3rd,

Played entire game in Houston's 27-13 victory over Dallas in pre-season.... Completed two of four passes in regular season action.... Led nation in 1976 while at BYU in passing (3,192), TD passes (29).... Played varsity basketball at BYU first 2 years.... Threw 111 consecutive passes in college without an interception in 1977.... Holds for Toni Fritsch on field goals and extra points.... Gifford and wife Wendy reside in Houston with daughters Kacey and Kelhi.

CLIFF PARSLEY, Punter





Oklahoma State

6-1 211

Born: December 26, 1954

Year Oiler: 3 Year NFL: 3

How Acquired: Trade from

New Orleans,

1977

Punted for 38.9 average on 91 attempts in '78 racking up 3544 yards.... His longest punt was 59 yards.... Had 24 punts land inside opponents 20-yard line.... Led Big-Eight in punting four consecutive years.... Majored in advertising at Oklahoma State.... Resides in Kansas City, Missouri.

CAREER PUNTING										
Year	No.	Yards	Avg.	TB	In20	LG				
1977	77	3030	39.3	9	12	55				
1978	91	3544	38.9	6	24	59				
Totals	168	6574	39.1	15	36	59				

Had one punt blocked in 1978.

DAN PASTORINI, QB



Santa Clara

6-3 205

Born: May 26, 1949

Year Oiler: 9 Year NFL: 9

How Acquired: Drafted 1st,

1971

Has been the Oilers starting QB since rookie season Com-

pleted '78 season wearing specially designed flak jacket to protect season-long rib injury ... Connected on a career high 16 TDs and 2473 yards in '78 ... Completed 199 of 368 attempts for a 54.1 percentage ... Led Oilers to playoffs where he threw for 290 yards against Miami and 200 yards and 3 Tds against New England ... Playoff passing rating of 85.5 ... In 1975 he piloted the Oilers to a 10-4 season barely missing the playoffs ... Selected to play in the Pro Bowl in 1976, he responded with a record setting 64-yard TD pass to Oiler teammate Ken Burrough. In all Dan completed 5 of 12 for 133 yards ... Second team AP Little All-American, First team UPI Little All-Coast ... Played in East-West Shrine game and Games MVP ... Selected Most Valuable Back in Senior Bowl ... Played in College All-Star game ... Attended Bellarmine Prep in San Joseph California High School All-Star game ... Drafted out of high school by the New York Mets ... Serves on the Board of Directors for the National Leukemia Society of America ... Works with the Easter Seal Foundation ... Does a lot of work with various youth groups and charitable organizations Resides in Houston.

		(CARE	ER PAS	SINC	1		
Year	Att	Comp	Pet	Yards	TD	LG	Int	Avg. Gain
1971	270	127	.470	1702	7	62t	21	6.3
1972	299	144	.482	1711	7	82t	12	5.7
1973	290	154	.531	1482	5	50	17	5.1
1974	247	140	.566	1571	10	65	10	6.4
1975	342	163	.477	2053	14	77t	16	6.0
1976	309	167	.540	1795	10	67t	10	5.8
1977	318	169	.530	1969	13	85t	18	6.17
1978	368	199	54.1	2473	16	80t	17	6.7
Totals	2443	1263	51.7	14756	82	85t	121	6.0

Year	TC	CAREER I	RUSHING Avg.	TD	LG
1971	26	140	5.4	3	27
1972	38	205	5.4	2	17
1973	31	102	3.3	0	17
1974	24	-6	-0.2	0	7
1975	23	97	4.2	1	19
1976	11	45	4.1	0	11
1977	16	39	2.4	2	15
1978	18	11	-0.6	0	11
Totals	187	633	3.4	8	27

0:00	CAREER I	PUNTING		77
No.	Yards	Avg.	LG	B1
73	3044	40.6	62	1
82	3381	41.2	63	2
27	1087	40.3	59	0
62	2447	39.5	68	0
70	2571	36.7	74	0
None				
None				
314	12530	39.9	74	3
	82 27 62 70 None None	No. Yards 73 3044 82 3381 27 1087 62 2447 70 2571 None None	73 3044 40.6 82 3381 41.2 27 1087 40.3 62 2447 39.5 70 2571 36.7 None None	No. Yards Avg. LG 73 3044 40.6 62 82 3381 41.2 63 27 1087 40.3 59 62 2447 39.5 68 70 2571 36.7 74 None None None None

JEFFREY PERLINGER, DT



Michigan Born: July 2, 1953 Year Oiler: 1 Year NFL: 1 6-3 250

How Acquired: Free Agent,

On injured reserve throughout '78 season Played with CFL's Calgary Stampeders in '76 Philadelphia Eagles in 1977 Majored in Education Resides in Crystal, Minnesota.

LARRY POOLE, RB





Kent State

Born: July 31, 1952

Year Oiler: 1

Year NFL: 5

How Acquired: Free Agent,

1978

Returned 4 kickoffs for 107 yards in '78.... Saw special teams duty.... Scored 38 touchdowns in his college career at Kent State.... Acquired from Cleveland after sitting out '75 season with injury.... Resides in Akron, Ohio.

CAREER RUSHING								
Year	Att.	Yards	Avg.	LG	TD			
1975	17	114	6.7	26	0			
1976	78	356	4.6	26	1			
1977	38	118	3.1	t12	1			
Totals	133	588	4.4	26	2			

CAREER RECEIVING							
Year	No.	Yards	Avg.	Long	TD		
1975	1	5	5.0	5	0		
1976	14	70	5.0	21	0		
1977	17	137	8.1	21	3		
1978	None						
Totals	32	212	6.6	21	3		

CAREER PUNT RETURNS								
Year	No.	FC	Yards	Avg.	LG	TD		
1975	6	0	35	5.8	11	0		
1976	None							
1977	None							
1978	None							

CAREER KICKOFF RETURNS								
Year	No.	Yards	Avg.	LG	TD			
1975	2	65	32.5	40	0			
1976	3	62	20.7	21	0			
1978	4	107	26.8	31	0			
Totals	9	234	26.0	40	0			

GEORGE REIHNER, G

64



Penn State

6-41/2 263

Born: April 27, 1955

Year Oiler: 3

Year NFL: 3

How Acquired: Drafted 2nd, 1977

Participated in 13 games in '78.... Missed 6 games because of slight knee injury Was on offensive line that recorded

fewest QB sacks allowed in NFL . . . Named to Pro Football Weekly's All Rookie Team in 1977 . . . Three year starter at tackle at Penn State . . . Played in four post season bowls: Sugar, Orange, Cotton, and Gator . . . Played in Senior Bowl . . . Health and Physical Education major Honorable mention All-America on several teams as senior Resides in Houston with wife Judy, and is expecting first child in early 1980.

MIKE REINFELDT, S

37



Wisconsin-Milwaukee

6-2 195

Born: May 6, 1953

Year Oiler: 4 Year NFL: 5

How Acquired: Free Agent, 1976

Started every game of '77 and '78 years . . . Credited with 52 tackles, 47 assists, 2 fumbles recovered, and 1 interception Two interceptions in '78 New England Playoff game . . . Signed as Free Agent by Oakland in '75 . . . Second team All Rookie selection in '76 . . . Established school record of 24 career interceptions . . . Four year college starter . . . Received BS degree in Business . . . Born in Baraboo, Wisconsin . . . Baraboo High All-Conference and three-year starter in football and basketball . . . Hobbies: tennis, golf, and real estate . . . Resides in Missouri City, Texas.

7.	CA	REER INTE	ERCEPTIO	NS	
Year	No.	Yards	Avg	TD	LG
1976	1	19	19.0	0	19
1977	5	78	15.6	0	30
1978	1	0	0.0	0	0
Totals	7	97	13.9	0	30

Recovered two fumbles in 1978.

MIKE RENFRO, WR

82



Texas Christian University

6-0 185

Born: June 19, 1955

Year Oiler: 2 Year NFL: 2

How Acquired: Drafted 4th, 1978

On way to possible Rookie honors before mid-season knee injury took him out of action . . . Son of former Cleveland Browns All-Pro receiver Ray Renfro (13.0) avg) in '78 . . . Scored two TDs . . . Holds 8 TCU school marks for receiving . . . Set SWC mark for most TDs in season (10) . . . Studied business . . . Winner of Davey O'Brien Award as T.C.U.'s most outstanding athlete Born and resides in Fort Worth, Texas.

	CARE	ER RECEI	VING		
Year	No.	Yards	Avg.	LG	TD
1978	26	339	13.0	58t	2

CONRAD RUCKER, TE

87



Southern

6-3 260

Born: November 15, 1954

Year Oiler: 2 Year NFL: 2

How Acquired: Free Agent, 1978

Extremely strong, considered outstanding athlete Used primarily in two tight end alignments during '78 season Valuable blocking as a receiver Caught 2 passes for 78 yards Outstanding special teams player Holds degree in Speech Communication Resides in Cincinnati, Ohio Used primarily as blocker in wishbone offensive alignment at Southern Nickname: Hulk.

CAREER RECEIVING								
Year	No.	Yards	Avg.	LG	TD			
1978	2	38	19.0	22	0			

GREG SAMPSON, T

73



Stanford

6-6 270

Born: October 25, 1950

Year Oiler: 8 Year NFL: 8

How Acquired: Drafted 1st, 1972

Played in all 19 games in '78.... Named 1st team All-NFL by Newark Star Ledger.... Named UPI All-AFC 2nd Team in '78.... On offensive line that allowed fewest (17) sacks in NFL in '78.... Played defensive tackle first two years in Houston.... AFC All-Rookie team in '72.... Started DE on Stanfords '71 and '72 Rose Bowl champions.... Pro scouts All-America.... Greg and wife Kathy reside in Missouri City, Texas with one child.

JOHN SCHUHMACHER, OG

62



Southern California 6-3½ 275

Born: September 23, 1955

Year Oiler: 2 Year NFL: 2

How Acquired: Drafted 12th, 1978 Played in 14 games in '78... Outstanding special teams play Three year letterman at USC.... Two year starter at tackle at USC.... Helped anchor offensive line that led backs to 3,231 yards rushing in 1977.... Outstanding golfer and bowler.... Resides in Houston with wife Sheree.

GREG STEMRICK, CB

27



Colorado State 5-11 185

Born: October 25, 1951

Year Oiler: 5 Year NFL: 5

How Acquired: Free Agent,

1975

Played in all 19 games last season... Participated in 44 tackles, 24 assisted tackles, and recorded a remarkable 4 forced fumbles... Intercepted three passes in '78... Had 8 tackles against Los Angeles in '78... Honorable Mention All-America in college... First team All-WAC... Born in Cincinnati, Ohio... Greg and wife Pamela have one son Gregory and reside in Houston... Lincoln Heights High... Brother Ken coaches at Oklahoma Christian... Enjoys music... Nickname: Stem.

	Titellianie Deciti					
Year		REER No.	INTERC Yards	EPTION Avg	S TD	LG
1974	Chicago (WFL)					
1975	Houston					
1976	Houston	1				
1977	Houston	1	18	18.0	0	18
1978	Houston	3	65	21.7	0	38
Total	S	5	83	39.7	0	56

ART STRINGER, OLB

53



Ball State

6-2 223

Born: January 30, 1954

Year Oiler: 3 Year NFL: 3

How Acquired: Drafted 9th,

1976

Saw action in 7 games before leg injury took him out for year ... Recorded 12 tackles, 16 assisted, 1 forced fumble, 1 QB sack, and 1 interception in '78 ... First team All-MAC in '75 ... Three year starter ... Standout on special teams ... Has also played fullback ... Born in Troy, Alabama ... All-State and All-America in high school Makes home in Houston.

CAREER INTERCEPTIONS								
Year	No.	Yards	Avg.	LG	TD			
1977	1	20	20.0	20	0			
1978	1	20	20.0	20	0			

TED THOMPSON, LB

51



Southern Methodist

6-1 220

Born: January 17, 1953

Year Oiler: 5

Year NFL: 5

How Acquired: Free Agent,

1975

Participated in all 19 games last season Outstanding special teams player Used on key passing situations for opponents Plays both inside and middle linebacking spots Backup punter and place kicker ... Three-year starting linebacker at Southern Methodist ... Academic All-SWC Named on Outstanding College Athletes of America ... Also played baseball ... Received Bachelors Degree in business administration ... Born in Atlanta, Texas ... Atlanta High, RB ... Hobbies: golf and guitar ... Enjoys playing basketball, softball and horseback riding ... Nickname: Silver Makes home in Houston.

MORRIS TOWNS, T





Missouri 6-4 275

Born: January 10, 1954

Year Oiler: 3 Year NFL: 3

How Acquired: Drafted 1st, 1977

Broke into starting lineup in '78 after being injured in '77 Played in all 19 games in '78 Helped Oilers record fewest QB sacks allowed (17) in NFL '78 Placed on injured reserve for remainder of season after participating in first four games of 1977 Tom Harmon's All-American Team Blue-Gray, Hula and Japan Bowls . . . N.E.A. First Team All-American . . . All-Big 8 selection Engineering Major . . . Vashon High-All State selection twice at defensive tackle . . . Likes all outdoor sports, fishing and enjoys basketball Morris and wife Iris reside in Houston, Texas.

TED WASHINGTON, LB





Mississippi Valley

6-1 245

Born: February 16, 1948

Year Oiler: 6

Year NFL: 7

How Acquired: Traded from Jets, 1974

One of most underrated Linebackers in NFL Participated

CAREER INTERCEPTIONS							
Year	No.	Yards	Avg.	LG	TD		
1977	3	26	8.7	19	0		
1978	None		(2.4	***			

JAMES WILSON, DB



Pittsburgh 6-0 177

Born: March 11, 1956

Year Oiler: 2 Year NFL: 2

How Acquired: Drafted 8th, 1978

Played in all 19 games as a rookie in '78 Credited with 16 tackles, 11 assists, and two key interceptions Good special teams performer Named to AP and UPI All-East team in 1976 and 1977. Returned two interceptions for 35 yards Usually the first man down on kickoff and punt returns . . . Enjoys horseback riding as favorite hobby Majored in Economics Born in Cleveland, Ohio and resides in Houston.

.,	CAREER	INTERCE	PTIONS		
Year	No.	Yards	Avg.	LG	TD
1978	2	10	5.0	10	0

TIM WILSON, RB



Maryland

6-3 220

Born: January 14, 1954

Year Oiler: 3 Year NFL: 3

How Acquired: Drafted 1st choice in 3rd round, 1977

The unsung hero in Houston's running success in '78, Tim

played in all 19 games Primarily a blocking back at Maryland, he was second leading rusher in '78 with 431 yards Third leading rusher in '77 for Oilers, 343 yards on 99 attempts (3.5 average, long gain 16) with 3 TD's 20 receptions for 107 yards (5.4 yard average, long gain 17.) Returned 2 KO's for 16.5 average Played in Gator, Liberty, and Senior bowls at Maryland Resides in Houston.

Year No. Yards Avg. TD						
1977	99	343	3.5	3	16	
1978	129	431	3.3	0	24	
Totals	228	774	3.4	3	24	

CAREER RECEIVING							
Year	No.	Yards	Avg.	TD	LG		
1977	20	107	5.4	0	17		
1978	15	91	6.1	1	14		
Totals	35	198	5.7	1	17		

CAREER KICKOFF RETURNS						
Year	No.	Yards	Avg.	TD	LG	
1977	2	33	16.5	0	18	
1978	2	29	14.5	0	16	
Totals	4	62	15.5	0	18	

C. L. WHITTINGTON, S

Prairie View A&M 6-1 200 Born: August 1, 1952 Year Oiler: 6



How Acquired: Free Agent,

Played in 15 games last season . . . Played primarily on special teams in '78 . . . Made 1 interception . . . Considered among the best special teams players . . . Two year starter in '75-76 Led team in interceptions in '76 Spent entire '77 season on injured reserve Scored on a 96-yard fumble recovery return against New Orleans in '77 . . . Rookie year he played tight end, wide receiver, running back, linebacker and defensive back Considered among the elite as a special teams player; is nearly always the first man down under punts and kickoffs. . . . All Conference . . . Played defensive back and linebacker . . . Born in Beaumont, Texas Charlton-Pollard High, LB and TE . . . Makes home in Houston.

Year NFL: 6

	CAI	REER INTE	RCEPTIO	NS	
Year	No.	Yards	Avg.	TD	LG
1974	None				
1975	1	5	5.0	0	5
1976	5	103	20.6	0	50
1977	Injured	- Did Not I	Play		
1978	1	6	6.0	0	6
Totals	7	114	16.3	0	50



Grambling 5-7 170

Born: July 3, 1955

Year Oiler: 1 Year NFL: 1

How Acquired: Free Agent,

1978

Played in 6 games in '78 after being signed during mid-season Made key winning touchdown in Houston's playoff clinching win over New Orleans Had 6 receptions for 96 yards and 2 TD's Residing in Houston with wife Sheree.

	CAREER RECEIVING				
Year	No.	Yards	Avg.	LG	TD
1978	6	96	16.0	80t	1

	CAREER	KICKOFF	RETURNS		
Year	No.	Yards	Avg.	LG	TD
1978	3	59	19.7	24	0

17.73	(CAREEI	PUNT R	ETURNS	S	
Year	No.	FC	Yards	Avg.	LG	TD
1978	9	0	82	9.1	14	0

JAMES YOUNG, DE



Texas Southern 6-2 260

Born: July 8, 1950

Year Oiler: 3 Year NFL: 3

How Acquired: Free Agent,

1977

77

Started in 19 games in '78 Had 50 tackles, 50 assisted tackles, and 5½ sacks during the season Is tied with Elvin Bethea for career safeties with two for Oiler team record Went to camp with Washington in 1976 after playing in '75 with Oklahoma City Native Houstonian, works for Houston Fire Department during off season James and wife Joyce have two children.

1979 DRAFT CHOICES

MIKE STENSRUD, DE

67



Iowa State 6-5 270

Born: February 19, 1956

Year Oiler: Rookie

Year NFL: Rookie

How Acquired: Drafted 2nd Round

1979

Two time consensus All Big Eight selection Second team AP All-America Named to six preseason All-America teams Led Big Eight in quarterback sacks with 15 in 1977 Selected for '79 Senior Bowl game 4.85 speed in 40-yard dash Mike and wife Laura have one son, Andrew.

Year	Tackles	Unassisted	Total	Loss	
1974	25	29	54	11-66	
1975	0	2	2	0-0	(Injured)
1976	21	25	46	3-11	
1977	59	54	113	15-91	
1978	57	34	91	20-67	
Totals:	162	144	306	49-235	

JESSE BAKER, DE

75



Jacksonville State (Ala.)

6-4 256

Born: July 10, 1957

Year Oiler: Rookie

Year NFL: Rookie

How Acquired: Drafted 2nd Round

1979

Selected to start in '79 Senior Bowl game Participated in '79 East-West Shrine game Sporting News Honorable Mention All-America Made all-conference three times Grantland Rice Bowl MVP in 1977 Opposing teams ran away from Baker in his senior year Ran 100-yard dash in high school 4.75 speed in 40-yard dash Resides in Conyers, Ga.

Year	Tackles	Unassisted	Total	QB Sacks
1977	26	30	56	10
1978	20	51	71	9
Totals:	46	81	127	19

KENNY KING, RB



Oklahoma

5-11 203

Born: March 7, 1957 Year Oiler: Rookie

Year NFL: Rookie

How Acquired: Drafted 3rd Round 1979

Selected as starter for '79 Senior Bowl Participated in '79 East-West Shrine Game AP Honorable Mention All-America Honorable Mention all Big-Eight . . . Leading rusher on OU squad in 1976 Considered vicious blocker with excellent speed Born and residing in Clarendon, Texas.

Year	Attempts	Yards	Average	TD's
1975	8	59	7.3	0
1976	141	791	5.6	4
1977	114	640	5.6	3
1978	99	779	7.9	3
Totals:	362	2,269	6.3	10

DARYL HUNT, LB



Oklahoma

6-3 220

Born: November 3, 1956

Year Oiler: Rookie

Year NFL: Rookie

How Acquired: Drafted 6th Round

1979

50

1978 Football News 1st team All-America AP & UPI All-America in '78 ... College and Pro Football weekly All-America 3rd team ... Participated in '79 East-West Shrine game ... '79 Senior Bowl game starter ... Led OU in tackles for three consecutive years ... Born and residing in Odessa, Texas.

Year	Tackles	Unassisted	Totals
1975	27	10	37
1976	82	90	172
1977	81	71	152
1978	60	85	145
Totals:	250	256	406

MIKE MURPHY, LB

61



Southwest Mo. State

6-2 222

Born: January 14, 1957

Year Oiler: Rookie

Year NFL: Rookie

How Acquired: Drafted 6th Round 1979

Sporting News All-America Honorable Mention in '78 Named to MIAA all-conference 1st team in '76 and '78 Fifteen times during career totalled double figure tackles Played defensive tackle before moving to linebacker in '75 Born and residing in St. Louis, Mo.

Year	Games	Tackles	Unassisted	Total	QB Sacks
1975	6	3	6	9	0
1976	11	67	40	107	9/31
1977	4	35	9	44	2/26
1978	11	120	38	158	6/26
Totals:	32	225	93	318	17/83

TIM RIES, CB

23



Southwest Mo. State

5-11 175

Born: March 10, 1956

Year Oiler: Rookie

Year NFL: Rookie

How Acquired: Drafted 7th Round

1979

A four-year letterman at Southwest Returned punts and kickoffs for 22-yard average Named all-MIAA 1st team in '78.... A December graduate, described as very intelligent Born and resides in Blue Springs, Mo.

Year	Games	Tackles	Assists	Total	Interceptions
1975	11	24	14	38	3
1976	11	23	20	43	3
1977	10	28	29	57	2
1978	11	29	43	72	5
Totals:	43	104	106	210	13

CARTER HARTWIG, DB



Southern California

6-0 205

Born: February 27, 1956

Year Oiler: Rookie Year NFL: Rookie

How Acquired: Drafted 8th Round 1979

Three-year letterman at USC Played both cornerback and rover positions High school All-American as defensive back and wide receiver Played in Rose Bowl in '76 and '78 seasons Played in Bluebonnet Bowl in '77 Also selected to play in '78 Hula Bowl and Senior Bowl Games Resides in Los Angeles, Ca.

Year	Tackles	Interceptions
1976	19	2
1977	28	0
1978	37	1
Totals:	84	3

RICHARD ELLENDER, WR



McNeese State

5-11 171

Born: June 9, 1957 Year Oiler: Rookie

Year NFL: Rookie

How Acquired: Drafted

9th Round 1979

Set five school records at McNeese Ran back punts and kickoffs to hold many school records in those categories AP Honorable Mention All-America in '78 All-Southland Conference 1st team Holds for extra points Born and resides in Sulphur, La.

Games	Passes	Yards	Punt Returns/	Yards
4	3	59	0	0
12	14	215	12	131
11	17	292	13	45
11	23	402	22	348
38	57	968	47	524
	12 11 11	4 3 12 14 11 17 11 23	$\begin{array}{cccccccccccccccccccccccccccccccccccc$	$\begin{array}{cccccccccccccccccccccccccccccccccccc$

MIKE TAYLOR, OT





Georgia Tech

6-7 270

Born: March 23, 1957

Year Oiler: Rookie

Year NFL: Rookie

How Acquired: Drafted 11th Round

1979

Three-year letterman at Tech His blocking helped Eddie Lee Ivery to school and national rushing records Selected Tech's outstanding lineman over first round choice Kent Hill . . . Good pass blocker with 5.3 forty-yard dash speed . . . An industrial management major Born and resides in Alma, Ga.

WAYNE WILSON, RB





Shepherd College

6-3 208

Born: September 4, 1957

Year Oiler: Rookie Year NFL: Rookie

How Acquired: Drafted

12th Round 1979

Led Shepherd to two division championships in West Virginia Conference.... Gained Honorable Mention All-America in '78 Four year starter at Shepherd.... Consistent 4.5 Fortyyard sprinter.... Born in Ellicott, Md., now residing in Howard Co., Md.

Year	Carries	Yards/Gained	Catches/Yards	Kickoffs/Yards
1975	107	460	6/95	14/292
1976	161	640	4/64	11/220
1977	115	568	8/155	8/160
1978	129	665	16/314	8/179
Totals:	512	2,333	34/628	41/851

Houston Oiler Final 1978 Team Statistics

Oilers 276 135 119 22 106-232 45.7	TOTAL	STATIST FIRST DO Rushing Passing Penalty own: Made	WNS		Орј	292 120 144 28 90-221 40.7
4824 301.5 994 4.9	TOTAL Avg	NET YAI Per Game tal Plays Per Play	RDS			4914 307.1 1077 4.6
2476- 154.8 605	Avg	RDS RUSI Per Game tal Rushes	e	£,		2072 129.5 556
2338 146.1 17-135 2473 374-201 53.7	Avg Tackle Gr Attemp Pct. o	RDS PASS Per Gamed/Yards L ross Yards ts/Completi Intercepte	e ost ions ons		4	2842 177.6 38-290 3132 428-240 56.1 17
91-38.9 102-833	NET PUN	S/AVERA TING AVI	ERAC	Œ		81-42.1 101-957
35-21	FUMBL	ES/BALL	LOST	2		27-17
35 19 16 0		CHDOWN Rushing Passing Returns	is			34 14 17 3
283	TOT	AL POINT	S			298
SCORE BY PERIODERS	38	2 80 119	3 65 67	100 69	OT 0 0	Total 283 298
	INDIVID	UAL STAT	ISTIC	2S		
RUSHING CAMPBELL T. WILSON CARPENTER COLEMAN CASTER BARBER PASTORINI RENFRO WOODS DUNCAN BURROUGH OILERS TOTAL Opp. Total	No. 302 129 82 59 5 2 18 1 2 1 3 605 556	Yds. 1450 431 348 180 32 14 11 9 4 0 -11 2476 2072		Avg. 4.8 3.3 4.3 3.1 6.4 7.0 9.0 2.0 0.0 4.1 3.7	LG 81t 24 20 34 11 13 11 9 5 0	TD 13 0 5 1 0 0 0 0 0 0 0 0 19 14
RECEIVING BURROUGH BARBER RENFRO CASTER COLEMAN CARPENTER T. WILSON CAMPBELL WOODS RUCKER DUNCAN JOHNSON MERKENS SAMPSON OILERS TOTAL ODD. Total	No. 47 322 26 20 19 17 15 12 6 2 1 1 201 240	Yds. 624 513 339 316 246 150 91 48 96 38 0 10 6 -4 2473 3132		Avg. 13.3 16.0 13.0 15.8 12.9 8.8 6.1 4.0 0.0 10.0 10.0 10.0 10.0 10.1 10.0 10.1 10.0 10.1	LG 44 72t 58t 47t. 33 37 14 20 80t 22 0 10 6 — 80t 58	TD 2 3 2 5 1 0 1 0 2 0 0 0 1 6 17

INTERCEPTIONS ALEXANDER STEMRICK J. C. WILSON BRAZILE STRINGER CURRIER WHITTINGTON KNOFF KINER REINFELDT OILERS TOTAL Opp. Total	3	No. 5 3 2 1 1 1 1 1 1 1 1 1 1 1 1 1 1 1 1 1 1	Yds. 51 65 10 30 20 8 6 6 3 0 199 174	1	Avg. 100.2 21.7 5.0 30.0 80.0 6.0 6.0 6.0 1.1.7 0.2	LG 29 38 10 30 20 8 6 6 6 3	TD 0 0 0 0 0 0 0 0 0 0 0 0 0 0 0 0 0 0 0
PUNTING PARSLEY OILERS TOTAL Opp. Total	91 91 81	Yds. 3544 3544 3407	Avg. 38.9 38.9 42:1	TB 6 6 10	In 24 24 24 14	0 L(59 59 61	9 1 9 1
PUNT RETURNS MERKENS WOODS COLEMAN JOHNSON THOMPSON OILERS TOTAL OPP. Total KICKOFF RETUR POOLE DIRDEN WOODS DUNCAN COLEMAN T. WILSON OTHERS OILERS TOTAL		FC 1 0 2 4 19 No. 4 32 3 2 2 13 58 58	Yds. 132 82 142 60 0 416 516 Yds. 107 780 59 38 45 39 251 1309 1360	9. 9. 2 2 2 1 1 1 1 1 1 2	2 1 9 5	LG 422 144 332 200 00 442 332t LG 31 600 24 21 28 16 31 60 47	TD 0 0 0 0 0 0 0 0 0 0 0 0 0 0 0 0 0 0 0
PASSING PASTORINI NIELSEN BURROUGH OILERS TOTAL Opp. Total	Att. 368 4 1 373 400	Comp. 199 2 0 210 240	Yards 2473 0 0 2473 3132	Pet. 54.1 50.0 53.9 56.1	Avg./A 6.7 6.6 7.3	tt. TI 16 0 0 16 17	
SCORING CAMPBELL FRITSCH CARPENTER CASTER BARBER BURROUGH RENFRO COLEMAN WOODS T. WILSON	TDF 13 5	5 3 2 2 2 1 2		PAT 31-33	FG 14-18	SAF	TP 78 73 30 30 18 12 12 12 12 6
OILERS TOTAL Opp. Total FIELD GOALS FRITSCH Opp. Total	19 14 1-19 2-2 1-1	16 17 20-29 2-3 5-9	0 3 30-39 7-9 8-11	31-34 32-33 40- 3- 6-1	4 (0-0	283 298 Total 14-18 20-32



INDIVIDUAL DEFENSIVE LEADERS 1976-1978 (16 Game Totals)

TACKLES	78	77	76
Bingham	109	95	100
Brazile	91	.92	82
Washington	90	84	82
Kiner	69	68	87
Culp	61	64	69
Reinfeldt	52	46	_
Bethea	51	-	-
Young	50	51	_
Currier	48	42	_
Stemrick	44	-	_
Alexander	40	72	42
ASSISTS	78	77	76
Bingham	114	95	91
Brazile	94	77	75
Kiner	90	75	70
Bethea	53		-
Young	50	59	
Reinfeldt	47	54	
Washington	38	42	37
Currier	37	42	_
Culp	26	24	42
Stemrick	24	-	
Alexander	18	27	-
SACKS	78	77	76
Bethea	8	2	149
Washington	752	31/2	51/2
Young	51/2	71/2	0.12
Brazile	5	5	616
Dorris	4	1	-
Culp	3	3/2	7
Bingham	1	216	2
Stringer	1		_
Kennard	1	31/2	-
INTERCEPTIONS	78	77	76
Alexander	5	3	
Stemrick	3	1	1
Wilson	2	_	-
Brazile	1	3	1
Reinfeldt	1	5	1
Currier	1	2	_
Knoff	1		_
Stringer	1	1	
Whittington	1	-	_
FUMBLES FORCED	78	77	76
Washington	4	4	2
Stemrick	4	4	2
Bingham	2	2	- 5
Culp	2	3	2 3
Currier	2	-	9
Kiner	1	2	2
Young	1	_	4
Stringer	1		
	1.5		

FUMBLES RECOVERED	78	77	76
Washington	2		_
Reinfeldt	2	-	
Bethea	2	_	
Bingham	1	-	-
Kiner	1	2	_
Young	1	-	-
Currier	1	2	-
Alexander	1	-	-
Thompson	1	2	_
Stringer	1	2	_



MEDIA INFORMATION

CREDENTIALS: Requests for credentials for accredited members of media should be made at least 10 days prior to game. We will honor all reasonable requests for press passes from recognized newspapers, magazines and radio and TV cutlets. No season press passes will be issued to weekly newspapers or radio stations without regularly scheduled newscasts. Weekly newspapers are requested to ask for a specific game and space will be provided in the auxiliary press box for that game. Inquiries are to be directed to Mike McClure, Public Relations Director, Houston Oilers, P.O. Box 1516, 6910 Fannin, Houston, Texas 77001. Telephone 713-797-9111.

PHOTOGRAPHERS: Season press passes will be provided to accredited photographers from Houston area daily newspapers and television stations. Weekly magazines and newspapers must request single game

passes.

GAMES SERVICES: All statistical services including play-by-play, quarter statistics, final boxes, lockeroom quotes and other NFL scores will be provided to media on press row.

PHONE REQUESTS: Phone orders must be made 10

days prior to game through the Oiler office.

FURTHER INFORMATION: For information not covered in this guide, please contact Bob Hyde in the Oiler office at 713-797-9111.

1979 HOUSTON OILERS VETERAN ROSTER

										Games	
No	Name	Pos.	Hgt.	Wgt.	NFL	Birthdate	Birthplace	College	Residence	1n '78	
19	Alexander Willie	CB	6-3	195	6	9/21/51	Montgomery, AL	Alcorn U.	Houston, TX	19	
86	Barber Mike	H	6-3	235	(2)	6/4/53	White Oak, TX	Louisiana Tech	Houston, TX	19	
63	Baumgartner Steve	I B	6-7	235	9	3/26/51	Chicago, IL	Purdue	New Orleans, LA	19	
65	Bethea. Elvin	DE	6-2	255	12	3/1/46	Trenton, NJ	No. Carolina A&T	Houston, TX	19	
54	Bingham, Grego	LB	6-1	230	7	3/13/51	Chicago, IL	Purdue	Houston, TX	19	
52	Brazile. Robert	LB	6-4	238	2	2/7/53	Pineland, AL	Jackson State	Houston, TX	19	
00	Burrough, Ken	WR	6-3	210	10	7/14/48	Jacksonville, FL	Texas Southern	Houston, TX	19	
34	Campbell, Earl	RB	5-11	11.	2	3/29/55	Tyler, TX	Texas	Houston, TX	18	
26	Carpenter, Rob	RB	6-1		e	4/20/55	Lancaster, OH	Miami, Ohio	Houston, TX	11	
28	Carter David	O	6-2		3	11/27/53	Vincennes, IN	Western Kentucky	Houston, TX	19	
88	Caster. Rich	WR	6-5		10	11/16/48	Mobile, AL	Jackson State	Westbury, NY	19	
47	Coleman. Ronnie	RB	5-11		9	7/9/51	Jasper, AL	Alabama A&M	Houston, TX	18	
78	Culp. Curley	MG	6-1		12	10/10/46	Yuma, AZ	Arizona State	Houston, TX	19	
20	Currier Bill	DB	0-9		0	1/5/55	Glen Burnie, MD	South Carolina	Houston, TX	17	
99	Dean, Jimmy	DE	6-4		N	1/8/55	Bryan, TX	Texas A&M	Houston, TX	m	
83	Dirden, Johnnie	WB	0-9		2	3/14/52	Houston, TX	Sam Houston St.	Houston, TX	19	
69	Dorris. Andv	DE	6-4		7	8/11/51	Bellaire, OH	New Mexico St.	New Orleans, LA	19	
1 2	Duniven Tommy	OB	6-3		3	5/20/54	Pampa, TX	Texas Tech	Houston, TX	0	
90	Fisher Ed	5	6-3	250	9	5/31/49	Stockton, CA	Arizona St.	Scottsdale, AZ	19	
80	Foster Eddie	WB	5-10		2	6/5/54	Houston, TX	Houston	Houston, TX	0	
16	Fritsch. Toni	×	5-7		00	7/10/45	Vienna, Austria	None	Dallas, TX	19	
19	Harris Larry	C	6-3		2	8/4/54	Sherman, TX	Oklahoma St.	Houston, TX	0	
100	House Common	Н	0		9	1/0/40	Nawark DE	Dalawara	Haiston TV	40	


			2001)	00/11/0	Dalilliole, MD	CILICIIII	VI (IIOTEPOI))
3	WR		170	9	1/21/52	Marcus Hook, PA	Widener	Houston, TX	7
Σ	16	6-2	245	က	10/4/54	Ft. Worth, TX	Angelo St.	Houston, TX	19
Kiner, Steve	B		225	6	6/12/47	Sandstone, MN	Tennessee	Houston, TX	19
	DB (6-2	188	4	4/6/54	E. Grand Forks, MN	Kansas	Lawrence, KS	19
	O	6-4	250	11	7/7/47	McLeansboro, IL	Southern III.	Houston, TX	19
	DB (200	7	8/14/55	San Antonio, TX	Sam Houston St.	Houston, TX	14
	30	9-9	245	-	3/29/56	Sioux Center, IA	Morningside	Houston, TX	0
O	QB (6-4	205	7	10/25/54	Provo, UT	Brigham Young	Houston, TX	2
	۵		211	က	12/26/54	Kansas City, MO	Oklahoma State	Grand View, MO	19
0	QB (6-3	205	6	5/26/49	Sonora, CA	Santa Clara	Houston, TX	19
	TC		250	-	7/2/53	Minneapolis, MN	Michigan	Houston, TX	0
ш.	RB	6-1	195	4	7/31/52	Akron, OH	Kent State	Cleveland, Ohio	12
Reihner, George	G		263	က	4/27/55	Pittsburgh, PA	Penn. State	Houston, TX	13
Reinfeldt, Mike	DB	6-2	195	4	5/6/53	Baraboro, WI	Wisconsin (MWK)	Houston, TX	19
\$	WR	0-9	184	2	6/19/55	Ft. Worth, TX	Texas Christian	Ft. Worth, TX	14
Rucker, Conrad	旦	6-3	260	2	11/15/54	Cincinnati, OH	Southern	Houston, TX	16
Sampson, Greg	-		270	8	12/25/50	Long Beach, CA	Stanford	Houston, TX	19
Schuhmacher, John O	90		275	2	9/23/55	Salem, OR	Southern Cal	Houston, TX	14
	98	5-11	185	2	10/25/51	Cincinnati, OH	Colorado State	Houston, TX	19
_	8	6-1	223	က	1/30/54	Troy, AL	Ball State	Houston, TX	7
_	LB		220	2	1/17/53	Atlanta, TX	SMU	Houston, TX	19
	—	6-4	275	2	1/10/54	St. Louis, MO	Missouri	Houston, TX	19
Vashington, Ted	LB		245	7	2/16/48	Tampa, FL	Miss. Valley	Tuskegee, AL	19
Whittington, C. L.	90	6-1	200	9	8/1/52	Beaumont, TX	Prairie View	Houston, TX	15
	96		177	2	3/11/56	Cleveland, OH	Pittsburgh	Houston, TX	19
ш.	38		220	က	1/14/54	New Castle, DE	Maryland	Houston, TX	19
>	VR		170	N	7/3/55	New Orleans, LA	Grambling	Houston, TX	9
	30	6-2	260	က	7/8/50	Houston, TX	Texas Southern	Houston, TX	19

			NOLS	OILER	S 1979 FIRST-1	HOUSTON OILERS 1979 FIRST-YEAR RUSIEK		
								How
Name	Pos.	H.	Wt.	Birthdate	Birthplace	College	Residence	Acq.
Anderson, Richard	TE	6-2	228	9/15/54	Frankfurt, Germany	Salem	Alexandria, VA	FA
Baker, Jesse	DE	6-5	265	7/10/57	Conyers, GA	Jacksonville State	Conyers, GA	D2b
Banks. Norris	RB	6-2	218	1/21/54	Houston, TX	Kansas	Houston, TX	FA
Bell. Bruce	DB	0-9	175	9/22/54	Fort Worth, TX	North Texas State	Missouri City, TX	FA
Briscoe, Joel	RB	5-11	195	10/13/54	Fort Worth, TX	Texas Southern	Houston, TX	FA
Brown, Chuck	O	6-1	235	3/15/57	Houston, TX	Houston	Missouri City, TX	FA
Cahill, Mark	QB	6-1	198	11/8/55	Sacramento, CA	Nevada-Las Vegas	Houston, TX	FA
Calcote, Mike	LB	6-2	240	7/29/53	Lubbock, TX	Angelo State	Reedsport, OR	FA
Chambers, Steve	TO	6-5	260	1/24/56	San Luis Obispo, CA	Arizona State Univ.	Tempe, AZ	FA
Cunningham, Wilbert	TO	6-4	272	9/11/55	Galveston, TX	Texas Tech	Galveston, TX	FA
Davis, Jesse	RB	0-9	205	9/16/54	Bartlett, TX	Southwest Texas St.	San Marcos, TX	FA
Ellender, Richard	RB	5-11	171	6/9/57	Sulphur, LA	McNeese State	Sulphur, LA	60
Evans, Robert	DB	0-9	200	9/1/54	Denton, TX	Kansas State	Denton, TX	FA
Gadeken, Danny	LB	6-2	225	11/2/55	Neligh, Neb.	Nebraska (Omaha)	Neligh, Nebraska	FA
Hartwig, Carter	DB	0-9	205	2/27/56	Culver City, GA	Southern Cal	Los Angeles, CA	D8
Holf, Raymond	RB	5-11	197	10/24/55	Bay City, TX	Texas-El Paso	Matagorda, TX	FA
Hunt. Darvl	LB	6-3	220	11/3/56	Odessa, TX	Oklahoma	Odessa, TX	Dea
Jones, Timothy	90	6-5	260	3/12/57	Fort Worth, TX	Stephen F. Austin	Decatur, TX	FA
Jordinelli, Kris	QB	6-3	200	6/18/57	Denver, CO	Mesa College	Brighton, CO	E FA
King, Franklin	90	0-9	255	3/3/57	Pocatello, ID	Kansas University	Pocatello, ID	FA
King, Kenny	RB	5-11	203	3/7/57	Clarendon, TX	Oklahoma	Clarendon, TX	D3
Lee, Billy Wayne	TE	9-9	240	11/3/53	Freeport, TX	Sam Houston State	Minden, LA	Υi
Maddox, Rickey	WR	6-1	198	10/11/55	Houston, TX	Houston	Houston, TX	Y i
Moore, Michael	RB	6-1	210	9/1/26	Chattanooga, TN	Middle Tenn. State	Nashville, TN	Υi
Murphy, Gregory	DE	6-3	245	3/12/53	New Bern, NC	Penn State	Brooklyn, NY	¥.

(1978)								
D10	Gaithersburg, MD	Wake Forest	Akin, SC	3/30/26	223	6-4		Young, Steve
FA	Miami, Fla.	Iowa State	Montgomery, Ala.	7/4/54	252	6-41/2		Young, Randall
D12	Howard Co., MD	Shepherd College	Ellicott, MD	9/4/57	201	6-2	RB	Wilson, Wayne
FA	Houston, TX	Texas Southern	Gainesville, FL	4/29/54	230	6-2		Walton, Juan
FA	Louisville, KY	Western Kentucky	Louisville, KY	3/10/56	230	6-2		Towns, Tony
011	Alma, GA	Georgia Tech	Alma, GA	3/23/57	260	2-9		Taylor, Mike
FA	Dallas, TX	Texas A&M	West, TX	1/27/57	185	6-1		Taylor, Kenneth
FA	El Dorado, AR	Arkansas	El Dorado, AR	9/12/26	205	6-1		Tanner, Scott
FA	Brownwood, TX	Howard Payne	Dallas, TX	6/19/56	238	0-9		Talbert, Paul
FA	Taylor, TX	Texas-El Paso	Taylor, TX	8/1/26	220	6-4		Stoglin, Elroy
FA	Portland, OR	Lewis & Clark	Portland, OR	1/17/57	187	6-2		Stoffer, Brad
FA	Sweetwater, TX	West Texas St.	Ardmore, OK	10/26/56	250	6-2		Stewart, Mark
D2a	Lake Mills, IA	Iowa State	Lake Mills, IA	2/19/56	270	9-2		Stensrud, Mike
FA	Springfield, MO	Southwest Mo. State	Linkoping, Sweden	7/15/57	185	5-10		Stahle, Jan
FA	Plano, TX	Angelo State	Sherman, TX	11/22/56	230	0-9		Smith, Kelvin
FA	Edmond, OK	Central State	El Paso, TX	4/18/57	235	6-4		Smith, Garry
FA	San Antonio, TX	Southwest Texas	San Angelo, TX	1/22/56	181	5-10		Smith, David
FA	Houston, TX	UCLA	Houston, TX	2/25/53	235	6-1		Settles, Gene
FA	Houston, TX	Eastern New Mexico	Philadelphia, PA	8/20/54	290	6-4		Seifert, Robert
D7	Blue Springs, MO	Southwest Mo. State	Blue Springs, MO	3/10/56	180	5-11		Ries, Tim
FA	Guadalupe, AZ	Texas-El Paso	Tempe, AZ	5/22/56	195	0-9		Ramirez, Oscar
FA	Port Arthur, TX	Louisiana State	Port Arthur, TX	6/9/57	185	0-9		Quintela, Michael
FA	Marquette, MI	Phoenix College	Macon, GA	11/16/55	185	5-11		Ponder, Keith
FA	Tucker, GA	Lenoir Rhyne	Atlanta, GA	8/1/54	275	9-2		Phillips, Wesley
FA	Bonham, TX	Howard Payne	Bonham, TX	12/16/55	188	6-9		Phea, Willie
FA	Jackson, MS	Jackson State	Jackson Hind, MS	9/22/53	211	6-2		Perry, Vernon
FA	Green Bay, WI	Northern Illinois	Green Bay, WI	7/22/56	230	6-5		Paplham, John
Deb	St. Louis, MO	Southwest Mo. State	St. Louis, MO	1/14/57	222	6-2		Murphy, Mike

1979 HOUSTON OILER PRONUNCIATION GUIDE

BAUMGARTNER, Steve	. BAUM-GART-NER
BETHEA, Elvin	
BINGHAM, Gregg	
BRAZILE, Robert	
BURROUGH, Ken	
CURRIER, Bill	
DORRIS, Andy	DOOR-IS
DUNIVEN, Tommy	DUNN-I-VAN
HAYMAN, Conway	HAY-MUN
KENNARD, Ken	KA-NARD
KNOFF, Kurt	NOFF
MAUCK, Carl	MOCK
MOL, Jim	
PERLINGER, Jeffrey	. PURR-LYNN-GER
REIHNER, George	
REINFELDT, Mike	RINE-FELDT
SCHUMACKER, John	SHOE-MACH-ER



PRESEASON GAMES

ST. LOUIS CARDINALS at Houston, Aug. 2—7:30 p.m.
200 Stadium Plaza, St. Louis, Missouri 63102
Head Coach: Bud Wilkinson (6-10-0) Second Year
Public Relations Director: Bing Devine (314) 421-0777
1978 Record: 6-10 (Tied for fourth, NFC East)
1978 Leaders: Passing—Jim Hart (240 of 477, 3121 yards, 16
TDs); Rushing—Jim Otis (197-664 yards, 8 TDs);
Receiving—Pat Tilley (62-900 yards, 3 TDs); Interceptions—
Ken Stone (9-139 yards)
27-30 PAT, 60 points).

NEW YORK JETS at Houston, Aug. 12—12:30 p.m.
598 Madison Avenue, New York, New York 10022
Head Coach: Walt Michaels (11-19-0) Third Year
Public Relations Director: Frank Ramos (212) 421-6600
1978 Record: 8-8 (Third in AFC East)
1978 Leaders: Passing—Matt Robinson (124 of 266, 2002 yards, 13 TDs); Rushing—Kevin Long (214-954 yards, 10 TDs);
Receiving—Wesley Walker (48-1169, 8 TDs); Interceptions—Bobby Jackson (5-26 yards); Scoring—Pat Leahy (22-30 FG, 41-42 PAT, 107 points).

DALLAS COWBOYS at Dallas, Aug. 18—8:00 p.m.
6116 North Central Expressway, Dallas, Texas 75206
Head Coach: Tom Landry (161-99-6) 20th Year
Public Relations Director: Doug Todd (214) 369-8000
1978 Record: 12-4 (First in NFC East)
1978 Leaders: Passing—Roger Staubach (231 of 413, 3190 yards, 25 TDs); Rushing—Tony Dorsett (290-1325 yards, 7 TDs); Receiving—Presson (47-526 yards); Interceptions—Benny Barnes (5-72 yards); Scoring—Rafael Septien (16 of 26 FG, 46 of 47 PAT, 94 points).

Aug. 24—7:00 p.m. 1500 Poydras St. (SUPERDOME), New Orleans, Louisiana 70130

Head Coach: Dick Nolan (7-9-0) Second Year

NEW ORLEANS SAINTS at New Orleans,

Public Relations Director: Jerry Wynn (504) 525-4011

1978 Record: 7-9 (Third in NFC West)

1978 Leaders: Passing—Archie Manning (291 of 471, 3416 yards, 17 TDs); Rushing—Tony Galbreath (186-635 yards, 5 TDs); Receiving—Tony Galbreath (74-582 yards, 2 TDs); Interceptions—Tom Myers (6-167 yards, 1 TD); Scoring—Tony Galbreath (42 points).

HE CITY IS HOUSTON. THE TEAM IS LERS. THE MAGAZINE IS (

What the Oilers are to football in this town, Houston City Magazine is to your lifestyle.

doorstep every month, all the exciting things that make Houston what it is today. The first-People are talking about us all over town because of the way we deliver, right to your rate reporting of facts, the award-winning design, the exciting journalism, and the

in-depth looks into what makes Houstonians swell with pride one day and scream with Find all of this each month in your mailbox in the pages Just fill out this handy card and drop it in the mailbox.

of Houston City Magazine.


indignation the next.

price and I can cancel at any time with a full refund on any issues I have not received.

State

(please print)

☐ Yes, for only \$3.95, I want to discover Houston with you. I will receive six issues for this low



UNITED STATES NO POSTAGE NECESSARY IF MAILED IN THE

WHY COOK

ENJOY A QUALITY WHOLESOME MEAL AND ...

When you purchase Ron's (14) piece Box of Chicken at regular price we will give you any (3) pints of our delicious side orders

- Mashed Potatoes
 Cole Slaw
- Flavored Rice
- Baked Beans
- · Potato Salad · Gravy

KRISPY FRIED CHICKEN

COUPON GOOD TODAY THRU JAN 1, 1980

VALUABLE COUPON III

LUNCH or DINNER

SPECIAL SAVE 50¢ ON

3 pieces of chicken, a roll and your choice of a side order

- Mashed Potatoes
 Cole Slaw
- · Flavored Rice
- Potato Salad
- · Baked Beans
- · Gravy

THE ONLY QUALITY CHICKEN WITH TWO GREAT TASTE TREATS

KRISPY FRIED CHICKEN

COUPON GOOD TODAY THRU JAN 1, 1980



KRISPY FRIED CHICKEN

GIVES CATERING DISCOUNTS FOR GROUPS OF 25 TO 2,500 PEOPLE

- CHURCH GATHERINGS
- COMPANY PICNICS
- SPORTS BANQUETS
- FAMILY GET TOGETHERS

SAVES YOU TIME AND MONEY

PLUS EVERY ONE ENJOYS A

QUALITY WHOLESOME MEAL OF
RON'S KRISPY FRIED CHICKEN
AND DELICIOUS SIDE ORDERS.

RON'S HAS 45 CONVENIENT LOCATIONS IN THE GREATER HOUSTON AREA. CALL OR STOP BY FOR CATERING INFORMATION.

- HOUSTON PROPER (23) PASADENA (3)
- NASA (2) BAY CITY (2) GALVESTON
- LAKE JACKSON PEARLAND SWEENY
- FRIENDSWOOD LEAGUE CITY WHARTON
- EL CAMPO ROSENBURG ANGLETON
- MISSOURI CITY STAFFORD ALVIN
- · TEXAS CITY



KRISPY FRIED CHICKEN

REGULAR SEASON

WASHINGTON REDSKINS at Washington,

Sept. 2-1:00 p.m.

Redskin Park, P.O. Box 17247

Dulles International Airport, Washington, D.C. 20041

Head Coach: Jack Pardee (8-8-0) Second Year

Public Relations Director: Joe Blair (703) 471-9100

1978 Record: 8-8 (Third in NFC East)

1978 Leaders: Passing—Joe Theismann (187 of 390, 2593 yards, 13 TDs); Rushing—John Riggins (248-1014 yards, 5 Tds); Receiving-Danny Buggs (36-575 yards, 2 TDs); Interceptions—Jake Scott (7-72 yards); Scoring—Mark Mosely (19 of 30 FG, 30 of 31 PAT, 87 points).

PITTSBURGH STEELERS at Pittsburgh,

Sept. 9-1:00 p.m.

300 Stadium Circle, Pittsburgh, Pennsylvania 15212

Head Coach: Chuck Noll (76-23-1) 8th Year

Public Relations Director: Joe Gordon (412) 323-1200

1978 Record: 14-2 (First AFC Central)

1978 Leaders: Passing-Terry Bradshaw (207 of 368, 2915 yards, 28 TDs); Rushing-Franco Harris (310-1082 yards, 8 TDs); Receiving-Lynn Swann (61-880 yards, 11 TDs); Interceptions-Tony Dungy (6-95 yards); Scoring-Roy Gerela (12 of 26 FG, 44 of 45 PAT, 80 points).

KANSAS CITY CHIEFS at Houston, Sept. 16-1:00 p.m.

One Arrowhead Drive, Kansas City, Missouri 64129 Head Coach: Marv Levy (4-12-0) Second Year

Public Relations Director: Bob Sprenger (816) 924-9300

1978 Record: 4-12 (Fifth AFC West)

1978 Leaders: Passing—Mike Livingston (159 of 290, 1573 yards, 5 TDs); Rushing—Tony Reed (206-1053 yards, 5 TDs); Receiving-Tony Reed (48-483 yards, 1 TD); Interceptions-Tim Gray (6-118 yards); Scoring-Jan Stenerud (20 of 30 FG, 25 of 26 PAT, 85 points).

CINCINNATI BENGALS at Cincinnati, Sept. 23-1:00 p.m. 200 Riverfront Stadium, Cincinnati, Ohio 45202

Head Coach: Homer Rice (4-7-0) Second Year

Public Relations Director: Al Heim (513) 621-3550

1978 Records: 4-12 (Fourth AFC Central)

1978 Leaders: Passing—Ken Anderson (173 of 319, 2219 yards, 10 TDs); Rushing—Pete Johnson (180-762 yards, 7 TDs); Receiving—Isaac Curtis (47-737 yards, 3 TDs); Interceptions-Dick Jauron (4-52 yards, ITD); Scoring-Chris Bahr (16 of 30 FG, 26 of 29 PAT, 74 points).

CLEVELAND BROWNS at Houston, Sept. 30-1:00 p.m.

Tower B, Cleveland Stadium, Cleveland, Ohio 44114

Head Coach: Sam Rutigliano (8-8-0) Second Year Public Relations Director: Nate Wallack (216) 696-5555

1978 Record: 8-8 (Third AFC Central)

1978 Leaders: Passing-Brian Sipe (222 of 339, 2906 yards, 21 TDs); Rushing-Greg Pruitt (176-960 yards, 3 TDs); Receiving-Reggie Rucker (43-893 yards, 8 TDs); Interceptions-Thom Darden (10-200 yards); Scoring-Don Cockroft (19 of 28 FG, 37 of 40 PAT, 94 points).

ST. LOUIS CARDINALS at Houston, Oct. 7—1:00 p.m. See Preseason Directory

BALTIMORE COLTS at Baltimore, Oct. 14—2:00 p.m. Executive Plaza 111, Hunt Valley, Maryland 21031 Head Coach: Ted Marchibroda (36-22-0) Fifth Year Public Relations Director: Jim Husbands (301) 667-4400 1978 Record: 5-11 (Fifth AFC Eastern) 1978 Leaders: Passing—Bill Troup (154 of 296, 1882 yards, 10 TDs); Rushing—Joe Washington (240-956 yards); Receiving—Joe Washington (45-377 yards, 1 TD); Interceptions—Norm Thompson (6-52 yards); Scoring—Toni Linhart (8 of 17 FG, 27 of 31 PAT, 51 points).

SEATTLE SEAHAWKS at Seattle, Oct. 21—1:00 p.m.
5305 Lake Washington Boulevard, Kirkland, Washington 98033
Head Coach: Jack Patera (16-28) Fourth Year
Public Relations Director: Don Anderson (206) 827-9777
1978 Record: 9-7 (Tied for second, AFC West)
1978 Leaders: Passing—Jim Zorn (248 of 443, 3283 yards, 15
TDs); Rushing—Sherman Smith (165-805 yards, 6 TDs);
Receiving—Steve Largent (71-1168 yards, 8 TDs); Interceptions—Cornell Webster (5-9 yards); Scoring—David Sims (90 points).

NEW YORK JETS at Houston, Oct. 28—12:00 Noon See Preseason Directory

MIAMI DOLPHINS at Miami, Nov. 5—9:00 p.m.
330 Biscayne Boulevard, Miami, Florida 33132
Head Coach: Don Shula (94-23-1) Tenth Year
Public Relations Director: Bob Kearney (305) 379-1851
1978 Record: 11-5 (Second AFC East)
1978 Leaders: Passing— Bob Griese (148 of 235, 1791 yards, 11
TDs); Rushing—Delvin Williams (272-1258 yards, 8 TDs);
Receiving—Nat Moore (48-645 yards, 10 TDs); Interceptions—Tim Foley (6-12 Yards); Scoring—Garo Yepremian (22 of 30 FG, 41 of 42 PAT, 107 points).

OAKLAND RAIDERS at Houston, Nov. 11—12:00 Noon 7811 Oakport Street, Oakland, California 94621 Head Coach: Tom Flores (First Year)
Public Relations Director: John Herrera (415) 562-5900 1978 Record: 9-7 (Tied for second AFC West)
1978 Leaders: Passing—Ken Stabler (237-406, 2944 yards, 16 TDs); Rushing—Mark van Eeghen (270-1080 yards, 9 TDs); Receiving—Dave Casper (62-852 yards, 9 TDs); Interceptions—Charles Phillips (6-121 yards, 1 TD); Scoring—Errol Mann (12 of 20 FG, 33 of 38 PAT, 69 points).

CINCINNATI BENGALS at Houston, Nov. 18-3:00 p.m. See Above Listing

DALLAS COWBOYS at Dallas, Nov. 22—3:00 p.m. See Preseason Directory

CLEVELAND BROWNS at Cleveland, Dec. 2-1:00 p.m. See Above Listing

PITTSBURGH STEELERS at Houston, Dec. 10—8:00 p.m. See Above Listing

PHILADELPHIA EAGLES at Houston, Dec. 16-3:00 p.m.

Philadelphia Veteran's Stadium

Broad Street and Pattison Avenue, Philadelphia, Pennsylvania 19148

Head Coach: Dick Vermeil (18-26-0)

Public Relations Director: Jim Gallagher (215) 463-0341

1978 Record: 9-7 (Second in NFC East)

1978 Leaders: Passing—Ron Jaworski (206-398, 2487 yards, 16 TDs); Rushing—Wilbert Montgomery (259-1220 yards, 9 TDs); Receiving—Harold Carmichael (55-1072 yards, 8 TDs); Interceptions—Herman Edwards (7-59 yards); Scoring—

Wilbert Montgomery (60 points).

REVIEW OF 1978 OILER SEASON

GAME 1 — ATLANTA 20, HOUSTON 14 Sunday, Sept. 3, 1978

Atlanta Stadium, Atlanta, Ga.

The Atlanta Falcons scored an opening day upset defeating the Oflers 20-14 in Atlanta. Houston scored early with Earl Campbell's 73-yard TD run from a Pastorini pitch out. The Falcons then scored fourteen unanswered points grabbing a 14-7 halftime advantage. Pastorini would hit Rich Caster for an 8-yard touchdown knotting the score in the third quarter. The Falcon defense stiffened in the fourth quarter as two Pastorini fumbles turned into Fred Steinfort field goals of 30 and 48-yards for Atlanta. The Falcons held on for a 20-14 victory.

	S	44 / 47 / 4	
Score	by	Periods	

Houston 7	0	7	0	- 14
Atlanta 0		3	3	- 20

Scoring

Houston — Campbell 73-yard run (Fritsch kick) Atlanta — Bean 38-yard pass from June Jones (Steinfort kick)

Atlanta - Moriarty recovered blocked punt in end zone (Steinfort kick)

Houston — Caster 8-yard pass from Pastorini (Fritsch kick) Atlanta — Steinfort 30-yard field goal

Atlanta - Steinfort 48-yard field goal

Individual leaders vs Falcons

- (Rushing): Campbell, 15-137; (Passing): Pastorini, 36-19-2-Houston -136 & 1 TD. (Receiving): Burrough, 6-56, Caster, 5-44 & 1 TD. (Tackles): Stemrick 6 and Kiner 6; (QB Sucks): Brazile 2.

GAME 2 — HOUSTON 20, KANSAS CITY 17 Sunday, Sept. 10, 1978

Arrowhead Stadium, Kansas City, Mo.

Trailing 17-6 entering the fourth quarter, the Houston Oilers roared from behind to edge the Chiefs 20-17 in Kansas City. Houston scored first grabbing a 6-0 lead on Toni Fritsch field goals of 23 and 49 yards. A Stenerud field goal and 3-yard run by Ted McKnight helped Kansas City to a 10-6 halftime lead.

The third quarter saw Reed scamper for a 19-yard TD run making the score 17-6. In the final quarter, Earl Campbell capped off a seven play drive with a one-yard TD plunge. Outstanding offensive line play helped the Oilers drive to the Chiefs goal with two minutes remaining. Earl Campbell again finished off the 9 play, 65-yard drive, diving over from two yards out giving Houston it's first victory of the '78 season.

Score by Periods

Houston	3	3	0	14	- 20
Kansas City	0	10	7	0	- 17

Scoring

Houston — Fritsch 23-yard field goal Houston — Fritsch 49-yard field goal

Kansas City — Stenerud 41-yard field goal Kansas City — McKnight 3-yard run (Stenerud kick) Kansas City — Reed 19-yard run (Stenerud kick)

Houston — Campbell 1-yard run (Fritsch kick) Houston — Campbell 2-yard run (Fritsch kick)

Individual leaders vs Chiefs

Houston - (Rushing): Campbell, 22-111; (Passing): Pastorini, 12-7-0-47: (Receiving): Wilson, 3-7; (Tackles): Bingham 10; (QB Sacks): Jim Young 2.

GAME 3 — HOUSTON 20, SAN FRANCISCO 19 Sunday, Sept. 17, 1978

Astrodome, Houston, Texas

Scoring on the first and last possessions of the game, the Oilers defeated the San Francisco 49ers 20-19 in the Astrodome. The Oilers capped an 8-minute drive with Earl Campbell's 4-yard TD run to take a 7-0 lead. A Toni Fritsch 38-yard field goal increased the margin to 10-0. San Francisco rallied behind quarterback Steve DeBerg scoring on two Ray Wersching field goals.

Pastorini responded teaming up with Ken Burrough on a 13-yard TD pushing Houston's lead to 17-6. DeBerg responded linking up with Fred Solomon and Bruce Seal on two scoring tosses. Pastorini then drove Houston into field goal range as Toni Fritsch booted a 19-yard field goal

with 1:16 remaining giving the Oilers a 20-19 win.

Score by Periods

San Francisco	0	6	6	7	- 19
Houston			7	3	- 20

Scoring

Houston — Campbell 4-yard run (Fritsch kick)
Houston — Fritsch 38-yard field goal
San Francisco — Wersching 26-yard field goal
San Francisco — Wersching 19-yard field goal
Houston — Burrough 13-yard pass from Pastorini (Fritsch kick)
San Francisco — Soloman 58-yard pass from DeBerg (Wersching kick)
San Francisco — Seal 8-yard pass from DeBerg (Wersching kick)
Houston — Fritsch 19-yard field goal

Individual leaders vs San Francisco

Houston — (Rushing): Earl Campbell 26-76; (Passing): Pastorini 24-15-1-179 & 1 TD; (Receiving): Burrough, 7-83; (Tackles): Bingham 6; (QB Sacks): 0.

GAME 4 — LOS ANGELES 10, HOUSTON 6 Sunday, Sept. 24, 1978

Astrodome, Houston, Texas

Astrodome fans were treated to a defensive struggle as the Los Angeles Rams trudged their way to a 10-6 victory over Houston. The Rams scored on their opening possession driving 62-yards in 12 plays as Cullen Bryant scored on a three-yard plunge. Key third-down conversions highlighted the Rams second score coming off a Frank Corral 25-yard field goal in the second period. Two long Pastorini passes set up a Toni Fritsch 32-

yard field goal at the half.

Dan Pastorini and Earl Campbell guided Houston in the fourth stanza as the Oilers drove deep into Ram territory. The Oilers offense was stymied at the Los Angeles 20-yard line as Toni Fritsch kicked his second successful field goal of the day. Luck seemed to be with the Oilers when Gregg Bingham recovered a Ram fumble in Oiler territory. However, Pastorini's first down pass was intercepted by veteran Pat Thomas to seal the Rams' 10-6 victory over Houston.

Score by Periods

Las Angeles	7	3	0	0	- 10
Houston		3	0	3	- 6

Scoring

Los Angeles — Bryant 3-yard run (Corral kick) Los Angeles — Corral 25-yard field goal Houston — Fritsch 32-yard field goal Houston — Fritsch 20-yard field goal

Individual leaders vs Rams

Houston — (Rushing): Campbell, 13-77; (Passing): Pastorini, 20-10-1-120; (Receiving): Carpenter, 4-54; (Tackles): Washington 10; (QB Sacks): Brazile 1.

GAME 5 — HOUSTON 16, CLEVELAND 13 Sunday, October 1, 1978

Municipal Stadium, Cleveland, Ohio

The Oilers rallied in the second half edging the Browns 16-13 in a key AFC Central contest. After a 41-yard Don Cockroft field goal, Brian Sipe found receiver Dave Logan on a 7-yard TD pass late in the first half. Pastorini responded in the second half finding Rich Caster behind Cleveland defenders for a 41-yard TD. Rob Carpenter would later climax an 8-play drive with a 7-yard TD jaunt giving Houston the advantage 13-10. The Browns responded with a 40-yard field goal before Houston cashed in on a Greg Pruitt fumble. Pastorini lofted a bomb to Ken Burrough which Browns defender Ron Bolton claimed possession as both men hit the turf. Houston was awarded the ball as Toni Fritsch clinched the win with a 19-yard field goal as the Oilers won 16-13.

Score by Periods

Houston	0	0	6	10	- 16
Cleveland	3	7	0	3	-13

Scoring

Cleveland — Cockroft 41-yard field goal Cleveland — Logan 7-yard pass from Sipe (Cockroft kick) Houston — Caster 41-yard pass from Pastorini (Kick blocked)

Houston — Carpenter 7-yard run (Fritsch kick) Cleveland — Cockroft 40-yard field goal Houston - Fritsch 19-yard field goal

Individual leaders vs Browns

Houston — (Rushing): Wilson, 16-72; (Passing): Pastorini, 29-14-1-215
 & 1 TD; (Receiving): Burrough, 3-68; (Tackles): Knoff 9; (QB Sacks): Washington and Bethea 1.

GAME 6 — OAKLAND 21, HOUSTON 17 Sunday, October 8, 1978

Oakland-Alameda Coliseum, Oakland, Ca.

The Oakland Raiders' 21-17 win over the Ollers in Oakland took a victory out of the grasp of Houston. Looking to increase their lead to 24-7 with a touchdown, Earl Campbell received the ball from Pastorini from the Oakland four-yard line. Going in for the TD, the ball was stripped loose, scooped up by Raider defensive back Charles Phillips, and returned 96-yards for a Raider score. The turn of events overshadowed two Pastorini scoring tosses and an early 35-yard field goal from Toni Fritsch. Ken Stabler would find tight-end Dave Casper in the final minutes giving Oakland the come from behind victory over Houston 21-17.

Score by Periods

Houston 0	10	7	0	- 17
Oakland 0	7	7	7	- 21

Scoring

Houston — Fritsch 35-yard field goal Oakland — Whittington 4-yard run (Mann kick)

Houston — Renfro 58-yard pass from Pastorini (Fritsch kick)
Houston — Barber 17-yard pass from Pastorini (Fritsch kick)
Oakland — Phillips 96-yard fumble return (Mann kick)

Oakland - Casper 3-yard pass from Stabler (Mann kick)

Individual leaders vs Raiders

Houston — (Rushing): Campbell, 26-103; (Passing): Pastorini, 17-9-1-168 & 2 TDs; (Receiving): Renfro, 3-72; (Tackles): Brazile 8; (QB Sacks): Stringer and Washington 1,

GAME 7 — HOUSTON 17, BUFFALO 10 Sunday, October 15, 1979

Astrodome, Houston, Texas

Houston survived a late Buffalo Bills comeback bid by knocking off the Bills 17-10 in the Astrodome. On Buffalo's first play, Curtis Brown fumbled as Curley Culp pounced on the ball for Houston. Pastorini responded with a 4-yard TD to Rich Caster as the Oilers went ahead 7-0. Buffalo countered with a Dempsey field goal and a Griff Moody 82-yard punt return for a TD to lead at halftime 10-7.

Rob Carpenter's third quarter 18-yard TD run would give Houston the lead for good 14-10. Toni Fritsch sealed the Houston victory with a

43-yard field goal late in the fourth quarter.

Score by Periods

Buffalo	3	7	0	0	- 10
Houston	7	0	7	3	- 17

Scoring

Houston — Caster 4-yard pass from Pastorini (Fritsch kick) Buffalo — Dempsey 33-yard field goal Buffalo — Moody 82-yard punt return (Dempsey kick)

Houston - Carpenter 18-yard run (Fritsch kick)

Houston - Fritsch 43-yard field goal

Individual leaders vs Bills

Houston - (Rushing): Campbell, 19-105; (Passing): Pastorini, 22-12-0-158 & 1 TD. (Receiving): Renfro, 3-55; (Tackles): Brazile 10; (QB Sacks): Bethea and Dorris 1.

GAME 8 — HOUSTON 24, PITTSBURGH 17 Monday, October 23, 1978

Three Rivers Stadium, Pittsburgh, Pa.

The Oilers shocked the previously undefeated Pittsburgh Steelers 24-17 on a nationally televised game. Earl Campbell was the offensive star for the game scoring three touchdowns. Houston grabbed the lead 7-0 on Campbell's I-yard run before Bradshaw connected with Lynn Swann for a score. Gerela added a field goal for Pittsburgh as the Oilers' Toni Fritsch would respond with a 39-yard boot tying the game at halftime 10-10.

Campbell's 3-yard TD slant, and I-yard TD run, gave Houston the lead 24-10 late in the third quarter. Lynn Swann would bring the Steelers back into contention 24-17 before the Oilers' Kurt Knoff's clutch interception of a Bradshaw aerial proved to be the game winner for Houston.

Score by Periods

Houston	10	7	7	- 24
Pittsburgh	10	0	7	- 17

Scoring

Houston - Campbell I-yard run (Fritsch kick)

Pittsburgh — Swann 25-yard pass from Bradshaw (Gerela kick) Pittsburgh — Gerela 30-yard field goal

Houston - Fritsch 39-yard field goal

Houston — Campbell 3-yard run (Fritsch kick) Houston — Campbell I-yard run (Fritsch kick)

Pittsburgh - Swann 6-yard pass from Bradshaw (Gerela kick)

Individual leaders vs Steelers

Houston - (Rushing): Campbell, 21-89; (Passing): Pastorini, 19-13-0-160; (Receiving): Barber, 3-47, Carpenter 4-23; (Tackles): Knoff 9; (QB Sacks) none.

GAME 9 — CINCINNATI 28, HOUSTON 13 Sunday, October 29, 1978

Riverfront Stadium, Cincinnati, Ohio

The Oilers awoke a sleeping Bengal tiger in Cincinnati as the previously winless Bengals defeated Houston, 28-13. Cincinnati jumped to a 7-0 first quarter lead on Pete Johnson's one-yard plunge. The lead stood up until the third quarter when Anderson connected with Isaac Curtis for a 57-yard completion. Tony Davis then leaped into the end zone for a Bengal lead of 14-0. Pete Johnson scored late in the third quarter from 1-yard out giving the Bengals a 21-0 lead.

Pastorini then tossed a 16-yard scoring pass to Ken Burrough as the Oilers cut the Cincinnati lead to 21-6 as Fritsch's point after was no good. Two minutes later, Anderson found Curtis again, this time on a 45-yard bomb over the Oiler defense as the Bengals increased the lead to 28-6. The Oilers countered with a Pastorini to Renfro TD pass late in the game giving

Houston their final score.

Score by Periods

Houston 0	0	0	13	- 13
Cincinnati	0	14	7	- 28

Scoring

Cincinnati — Johnson I-yard run (Bahr kick) Cincinnati — Davis I-yard run (Bahr kick) Cincinnati — Johnson I-yard run (Bahr kick)

Houston — Burrough 16-yard pass from Pastorini (Fritsch kick failed) Cincinnati — Curtis 45-yard pass from Anderson (Bahr kick)

Houston - Renfro 6-yard pass from Pastorini (Fritsch kick)

Individual leaders vs Bengals

Houston — (Rushing): Campbell, 18-102; (Passing): Pastorini 27-13-0-143 & 2 TDs; (Receiving): Renfro, 4-56; (Tackles): Bingham and Kiner 7; (QB Sacks): Washington and Bethea I.

GAME 10 — HOUSTON 14, CLEVELAND 10 Sunday, November 5, 1978

Astrodome, Houston, Texas

The Oiler defense sacked Cleveland quarterback Brian Sipe seven times in defeating the Browns 14-10 in the Astrodome. After a scoreless first quarter, Sipe kept on a quarterback sneak to take a 7-0 advantage. With the Oilers still trailing, Pastorini audibled at the scrimmage line catching the Browns in a short yardage defense. The strategy worked as Pastorini found Mike Barber all alone behind Brown defenders for a 73-yard TD. Cleveland took the lead 10-7 on Don Cockroft's field goal. but Houston would drive 66-yards as Rob Carpenter's one-yard run would give the Oilers a 14-10 victory.

Score by Periods

Cleveland 0	7	3	O	- 10
Houston 0	0	.7	7.	-14

Scoring

Cleveland - Sipe 1-yard run (Cockroft kick)

Houston — Barber 72-yard pass from Pastorini (Fritsch kick) Cleveland — Cockroft 40-yard field goal

Houston - Carpenter 1-yard run (Fritsch kick)

Individual leaders vs Browns

Houston — (Rushing): Campbell, 19-71; (Passing): Pastorini, 25-17-2-242 & 1 TD; (Receiving): Burrough, 5-64, Barber, 3-92; (Tackles): Brazile 7; (QB Sacks): Washington and Young 2.

GAME 11 — HOUSTON 26, NEW ENGLAND 23 Sunday, November 12, 1978

Shaefer Stadium, Foxboro, Mass.

The Oilers made one of the greatest comebacks in their history edging the New England Patriots 26-23. The Patriots scored on their first five possessions of the game as the score mounted to 23-0. The Oilers finally capitalized on a Patriot fumble with Rob Carpenter's 8-yard TD run before halftime.

Carpenter again scored from 1-yard out in the third quarter putting the Otlers back in the game 23-14. An Earl Campbell 1-yard plunge early in the fourth quarter would close the defecit to 23-20 as the point after failed. Pastorini would again guide Houston back into Patriot territory finally hitting Rich Caster alone in the end zone for an Oiler touchdown making the final score 26-23.

Score by Periods

Houston	0	7	7	12	- 26
New England	6	17	0	0	- 23

Scoring

New England — Posey 32-yard field goal New England — Posey 34-yard field goal New England — Ivory 3-yard run (Posey kick)

New England — Posey 37-yard field goal New England — Grogan 7-yard run (Posey kick) Houston — Carpenter 8-yard run (Fritsch kick) Houston — Carpenter I-yard run (Fritsch kick)

Houston — Campbell 1-yard run (Fritsch kick failed)

Houston - Caster 10-yard pass from Pastorini (Fritsch kick failed)

Individual leaders vs Patriots

Houston — (Rushing): Campbell, 24-74; (Passing): Pastorini, 28-15-1-200 & 1 TD; (Receiving): Barber, 4-54, Carpenter, 4-38; (Tackles): Brazile and Bingham 8; (QB Sacks): none.

GAME 12 — HOUSTON 35, MIAMI 30 Monday, November 20, 1978

Astrodome, Houston, Texas

The Houston Oilers outdueled the Bob Griese led Miami Dolphins 35-30 before a capacity Astrodome crowd and a national TV audience. The Dolphins scored on their first possession on a Griese to Nat Moore TD pass. Pastorini and Campbell would lead the Oilers back with Campbell diving over from 1-yard out. Mike Barber would tally for the Oilers from a pass from Pastorini as Houston led 14-7. The Dolphins ended the first half with Delvin Williams 1-yard TD run knotting the score at 14-14.

Earl Campbell would score his second of four TD's from 6-yards out putting Houston up 21-14. The Dolphins tied the score and then jumped ahead on A. J. Duhe's safety on Pastorini. The Oilers wound up once again with Campbell giving Houston a 28-23 advantage late in the fourth quarter. After a Steve Kiner interception for Houston, Earl Campbell swept right end as he galloped 81-yards with a clinching touchdown and

an Oiler 35-30 victory.

Score by Periods

Miami	7	7	7	9	- 30
Houston	7	7	7	14	- 35

Scoring

Miami — Moore 10-yard pass from Griese (Yepremian kick)

Houston — Campbell 1-yard run (Fritsch kick)

Houston - Barber 15-yard pass from Pastorini (Fritsch kick)

Miami - Williams I-yard run (Yepremian kick)

Houston — Campbell 6-yard run (Fritsch kick)

Miami — Harris I-yard run (Yepremian kick) Miami — Safety — Pastorini tackled in end zone by Duhe (Yepremian kick)

Houston - Campbell 12-yard run (Fritsch kick) Houston - Campbell 81-yard run (Fritsch kick)

Miami — Cefalo 11-yard pass from Griese (Yepremian kick)

Individual leaders vs Dolphins

Houston - (Rushing): Campbell, 28-199; (Passing): Pastorini, 16-10-1-156 & 1 TD; (Receiving): Barber, 3-56; (Tackles): Washington 9; (QB Sacks): Bethea, Young, and Kennard I.

GAME 13 — HOUSTON 17, CINCINNATI 10 Sunday, November 25, 1978

Astrodome, Houston, Texas

The Oilers rebounded from the first meeting loss to Cincinnati by defeating the Bengals 17-10 as the Oilers inched closer to a play-off spot. Don Bass grabbed a 7-yard TD pass from Ken Anderson in the first quarter as the Bengals broke to an early advantage, 7-0. Cincinnati drove into field goal range again as Matt Bahr converted on a 34-yard kick. Ronnie Coleman received Pastorini's call smashing into the end zone for the Oiler TD from 4-yards out in the second quarter, Pastorini would later find receiver Rich Caster for a 47-yard bomb giving the Oilers a 14-10 halftime lead.

The final half turned into a defensive struggle with the Oilers taking the upper hand. Toni Fritsch's 38-yard field goal early in the third quarter would clinch Houston's ninth victory in a 17-10 grudge match against the

Bengals.

Score by Periods

Cincinnati 7	3	0	Q	- 10
Houston 0	14	3	0	- 17

Scoring

Cincinnati — Bass 7-yard pass from Anderson (Bahr kick)

Cincinnati - Bahr 34-yard field goal

Houston — Coleman 4-yard run (Fritsch kick) Houston — Caster 47-yard pass from Pastorini (Fritsch kick) Houston — Fritsch 38-yard field goal

Individual leaders vs Bengals

- (Rushing): Campbell, 27-122; (Passing): Pastorini, 20-9-2-157 & 1 TD; (Receiving); Burrough, 4-44; (Tackles); Stemrick and Culp 7; (QB Sacks): Berhea 2.

GAME 14 — PITTSBURGH 13, HOUSTON 3 Sunday, December 3, 1978

Astrodome, Houston, Texas

The Pittsburgh Steelers used a stingy defense and the 102-yard performance of Franco Harris to propel them past the Oilers 13-3 in the Astrodome. The Steelers grabbed an early 3-0 lead on Roy Gerela's 41-yard field goal. In the second quarter, Curly Culp jumped on a Steeler fumble deep in their territory. The Oilers were forced to settle for Toni Fritsch's 37-yard field goal knotting the score at halftime 3-3.

Pittsburgh retaliated with a 23-yard Roy Gerela field goal as the Steelers led 6-3. With time running out in the game, Pittsburgh launched a time consuming 80-yard drive highlighted by a Bradshaw to Stallworth first down pass covering 34-yards. The drive ended with another Bradshaw to Stallworth pass in the end zone covering 5-yards as Pittsburgh put the game out of the Oilers reach, 13-3.

Score by Periods

	2.4			
Pittsburgh	0	3	7	-13
Houston 0	3	0	0	- 3

Scoring

- Gerela 41-yard field goal Houston - Fritsch 37-yard field goal

Pittsburgh — Gerela 23-yard field goal Pittsburgh — Stallworth 5-yard pass from Bradshaw (Gerela kick)

Individual leaders vs Steelers

Houston — (Rushing): Coleman, 15-45; (Passing): Pastorini, 27-10-3-91; (Receiving): Burrough 3-19; (Tackles): Washington 9; (QB Sacks): Bethea and Culp I.

GAME 15 — HOUSTON 17, NEW ORLEANS 12 Sunday, December 10, 1978

Louisiana Superdome, New Orleans, La.

The Oilers held off a late New Orleans Saints comeback attempt edging them 17-12 in the Superdome and clinched a spot in the playoffs. Campbell climaxed a 76-yard, 16-play drive in the first quarter with a 2-yard sweep around end giving Houston a 7-0 lead. With short sideline passes to newly acquired Robert Woods, the Oilers tacked on a Toni Fritsch field goal of 22-yards giving Houston a 10-0 halftime mark.

Archie Manning of the Saints hit Tinker Owens with a 6-yard end zone strike putting the Saints within striking distance at 10-7. Robert Woods

would again make his mark on the Superdome crowd taking a Dan Pastorini swing pass and traveling 80-yards for the Oilers second touchdown of the day and a 17-7 lead. New Orleans scored a safety when Earl Campbell scooped up a Pastorini fumble and was forced into the end zone. The subsequent free kick by Houston led to a Steve Mike-Mayer 21-yard field goal as time ran out on the Saints 17-12.

Score by Periods

Houston	7	3	0	7	- 17
New Orleans	0	0	7	5	- 12

Scoring

Houston — Campbell 2-yard run (Fritsch kick)

Houston - Fritsch 22-yard field goal

New Orleans — Owens 6-yard pass from Manning (Mike-Mayer kick)

Houston — Woods 80-yard pass from Pastorini (Fritsch kick) New Orleans — Safety — Campbell runs out of end zone New Orleans — Mike-Mayer 21-yard field goal

Individual leaders vs Saints

Houston - (Rushing): Campbell, 24-63; (Passing): Pastorini, 18-12-0-136 & 1 TD; (Receiving): Woods, 4-75, Burrough, 5-29; (Tackles): Bingham and Kiner 6; (QB Sacks): Culp and Washington 1.

GAME 16 — SAN DIEGO 45, HOUSTON 24 Sunday, December 17, 1978

Astrodome, Houston, Texas

The Oilers ran into one of the hottest teams in the NFL as the San Diego Chargers defeated the Oilers 45-24, in the final regular season game. The combination of rookie receiver John Jefferson and veteran quarterback Dan Fouts propelled the Chargers to a 7-0 lead. Pastorini hit Robert Woods on a 21-yard TD to tie at 7-7. Toni Fritsch made a 43-yard attempt before San Diego countered with a Fouts to McDonald TD pass. San Diego's Don Woods ended a long scoring drive with a 3-yard TD run. Houston's Ronnie Coleman would grab a Pastorini pass for a 7-yard TD as the Oilers trailed at half 21-17. The Chargers would score three

more TD's and a field goal before a Pastorini to Tim Wilson 2-yard TD pass would end Houston's scoring. The Chargers 45-24 victory over Houston would send San Diego home, while Houston would look toward the playoffs.

Score by Periods

San Diego 0	21	10	14	- 45
Houston0	17	0	7	- 24

Scoring

- Jefferson 33-yard pass from Fouts (Benirschke kick) San Diego -Houston — Woods 21-yard pass from Pastorini (Fritsch kick) Houston — Fritsch 43-yard field goal

San Diego — McDonald 37-yard pass from Fouts (Benirschke kick)
San Diego — Woods 3-yard run (Benirschke kick)
Houston — Coleman 7-yard pass from Pastorini (Fritsch kick)

San Diego - Benirschke 19-yard field goal

San Diego — Klein 10-yard pass from Fouts (Benirschke kick)
Houston — Wilson 2-yard pass from Pastorini (Fritsch kick)
San Diego — Woods 18-yard run (Benirschke kick)
San Diego — Jefferson 36-yard pass from Fouts (Benirschke kick)

Individual leaders vs Chargers

Houston — (Rushing): Campbell, 14-77; (Passing): Pastorini, 29-14-2-165 & 3 TDs; (Receiving): Wilson, 4-31, Burrough, 3-67; (Tackles): Bingham 8; (QB Sacks): Brazile 1.

1978 STATISTICAL REVIEW

selllened du																			
solding ado	8-75	7-98	7-58	1-14	6-45	3-30	7-70	7-53	5-85	6-31	2-10	96-6	5-35	6-55	8-90	11-90	1-5	8-92	4-35
seldmy ado	7-52	6-50	99-6	5-29	2-68	6-72	7-80	6-51	8-63	8-70	5-35	8-28	6-35	5-35	4-44	6-35	5-37	2-25	2-48
1507-5-	3-1	1-	2-5	-3	-1	2-5	7	0-0	1-1	0	3-5	1-	0-0	0-0	Ξ	T	-5	5-0	6-3
strud trans	-2	3-1	-					33						4-3 C		3-1 1	3-1	9	4-4
sinua inenoggo	2.7 4							3.5				-		300	183	210			3.0
Styp	9-4	3-44.7	4-3	3-4	4-4	3-4	6-4	3-4	6-4	10-4	0	5-4	7-4	5-4	6-4	4-3	5-4	4-4	1-5
80 DE	10-33.4	5-42.6	4-39.5	5-30.6	4-35.8	6-38.7	6-35-0	4-40.5	9-35.5	7-41.6	3-34.7	4-45.2	5-41.0	5-47.8	7-41.1	8-38.4	5-44.0	5-34.8	6-39.5
م کی	4-33	3-26	0-0	1-7	1-2	2-12	2-15	1-11	3-21	7-54	0-0	4-29	5-46	2-23	2-10	1-1	2-19	4-26	0-0
SOSSEA MONODA	4-31	0-0	0-0	0-0	0-0	0-0	1-6	0-0	2-24	1-6	1-6	2-15	1-9	1-8	2-18	2-12	2-16	3-30	4-26
Sosse	23-10-0	14- 9-1	32-20-1	26-17-0	32-12-3	23-14-3	22- 9-0	33-17-1	16-11-0	29-15-1	18- 9-2	33-23-1	25-17-0	25-11-1	37-25-1	41-21-2	30-12-3	35-16-3	19-11-2
QD	8-5	13- 7-0													18-12-0			15-12-1	
BUISSEN DIEL DO	1 36															6	30		
SOIEY SOIEY AGO	5 7	7 34	9 321		5 104		2 80		9 247		4 130			2 74	9 241	3 368	0 118	0 180	ca
SDIEY SOIRWAY ON		1 47			3 215		152	3 160			194		-	7 82	3 119	153	290	3 170	
spirs, sedeut	35-10	41-261	27- 6	50-17	23- 78	33-12	38-149	31-11	48-18	22- 28	35-14	32-12	36-142	48-177	19- 56	39-146	25- 9	20- 83	47-179
Lelo,	21-156	41-181	50-151	23-112	46-164	52-205	39-178	43-169	27-137	41-156	46-128	42-265	37-153	26-81	42-104	27-117	45-165	54-174	26- 72
Soley Jeios	171	295	383	387	182	279	222	328	436	194	274	447	337	251	297	517	209	263	379
SUMOO ISIN DOO	261	228	330	232	379	373	330	329	256	392	322	406	301	163	223	270	455	344	168
First Downs	11	19	18	56	1	22	15	21	28	10	16	27	19	17	18	24	14	15	21
F	13	15	23	10	20	20	17	20	13	28	24	23	17	6	16	14	23	21	10
	at Atlanta	at Kansas City	SAN FRANCISCO	LOS ANGELES	at Cleveland	at Oakland	BUFFALO	at Pittsburgh	at Cincinnati	CLEVELAND	at New England	MIAMI	CINCINNATI	PITTSBURGH	at New Orleans	SAN DIEGO	at Miami	at New England	at Pittsburgh
	20	17	19	10	13	21	10	17	28	10	23	30	10	13	12	45	6	14	34
	4	8	20	9	16	17	17	24	5	4	56	35	17	3	17	24	17	3	2

HOUSTON OILERS ALL-TIME SERIES SCORES

HOUSTON vs. ATLANTA	(W-I / L-2 / T-0)
HOUSTON vs. BALTIMORE	(W-1 / L-2 / T-0)
HOUSTON vs. BUFFALO	(W-17 / L-7 / T-0)
HOUSTON vs. CHICAGO	(W-1 / L-1 / T-0)
HOUSTON vs. CINCINNATI	(W-7 / L-11 / T-1)
HOUSTON vs. CLEVELAND	(W-6 / L-10 / T-0)
HOUSTON vs. DALLAS COWBOYS	(W-0 / L-2 / T-0)
HOUSTON vs. DENVER	(W-16 / L-8 / T-1)
HOUSTON vs. DETROIT	(W-1 / L-1 / T-0)
HOUSTON vs. GREEN BAY	(W-1 / L-1 / T-0)
HOUSTON vs. KANSAS CITY	(W-9 / L-17 / T-0)
HOUSTON vs. LOS ANGELES	(W-0 / L-2 / T-0)
HOUSTON vs. MIAMI	(W-8 / L-6 / T-0)
HOUSTON vs. NEW ENGLAND	(W-12 / L-12 / T-1)
HOUSTON vs. NEW ORLEANS	(W-2 / L-1 / T-1)
HOUSTON vs. NEW YORK GIANTS	(W-0 / L-1 / T-0)
HOUSTON vs. NEW YORK JETS	(W-13 / L-8 / T-1)
HOUSTON vs. OAKLAND	(W-8 / L-18 / T-0)
HOUSTON vs. PHILADELPHIA	(W-0 / L-1 / T-0)
HOUSTON vs. PITTSBURGH	(W-5 / L-14 / T-0)
HOUSTON vs. SAN DIEGO	(W-10 / L-15 / T-1)
HOUSTON vs. SAN FRANCISCO	(W-2 / L-1 / T-0)
HOUSTON vs. SEATTLE	(W-1 / L-0 / T-0)
HOUSTON vs. ST. LOUIS	(W-0 / L-2 / T-0)
HOUSTON vs. TAMPA BAY	(W-1 / L-0 / T-0)
HOUSTON vs. WASHINGTON	(W-1 / L-1 / T-0)

HOUSTON OILERS ALL-TIME REGULAR SEASON SCORES

	1960	
WON 10	LOST 4	TIED 0
	COACH: LOU RYMKUS	

Date			Final Score		Attendance
	Houston		Opponent		
9-11 9-18 9-25 10-9 10-16	37 38 14 27	at	Oakland Los Angeles Oakland New York Dallas	22 28 13 21 10	12,703 20,156 16,421 16,156 19,026
10-23	42	at	New York	28	21,000
10-30	24	at	Buffalo	25	23,000
11-6	45	at	Denver	25	14,489
11-13	21	at	Los Angeles	24	14,489
11-20	20	-	Denver	10	20,778
11-25	24	at	Boston	10	27,123
12-4	0	at	Dalles	10 24	20,000
12-11	31	-	Buffalo	23	25,247
12-18	37		Boston	21	22,352
POINTS	SCORED: H	ouston ne 140	379 Op	ponenta ay 140	285

WON 10 LOST 3 TIED 1
COACH: LOU RYMKUS (First Five Games) Wally Lemm

		- Descou	for more a series on		daily morning
Date		Fina	al Score		Attendance
	Houston	1	Oppone	ent	
9-9 9-24 10-1 10-8 10-13 10-22 10-29 11-5 11-19 11-19 11-26 12-3 12-10	554 221 2121 388 527 453 487	nt at at at at at at	Oakland San Diego Dallas Buffslo Boston Dallas Buffalo Denver Boston New York Denver San Diego New York Oakland	0 34 26 22 31 7 16 13 14 13 14 13 14	16,231 29,210 28,761 15,070 21,237 23,228 11,564 35,428 27,864 37,864 9,462
POINTS SC ATTENDAL		Houston me 197,0	513	Opponent Away 119	s 242 ,364
	72.5			The state of the s	*******

WON 11 LOST 3 TIED 0
COACH: Frank "Pop" Ivy

Date			Final Score		Attendance
	Houston	1	Opponen	t	
9-9	28	at	Buffalo	23	31,236
9-16	21	at	Boston	34	32,276
9-23	42	at	San Diego	17	28,061
10-7	17		Buffalo	14	26,350
10-14	56		New York	17	20,650
10-21	10	at	Denver	20	34,496
10-28	7		Dallas	31	31,750
11-4	14	at	Dallas	6	29,017
11-11	28	at	Oakland	20	11,000
11-18	21	1,555	Boston	17	35,250
11-25	33		San Diego	27	28,235
12-2	34		Denver	17	30,650
12-9	32		Oakland	17	27,400
12-15	44	at	New York	10	8,167
POINTS S	CORED: I	Iouston	387	pponents	270
ATTEND.	ANCE: Ho	me 200	.285 A	way 166	

WON 6 LOST 8 TIED 0
COACH: Frank "Pop" Ivy

Date		Fi	nal Score		Attendance
	Houston		Opponent		
9-7 9-14 9-22 9-28 10-6	13 20 17 31	at at at	Oakland Denver New York Buffalo Kansas City	24 14 24 20 28	24,749 23,147 9,336 32,340 27,801
10-13 10-20 10-27	33 28 28	at	Denver Buffalo Kansas City	14	24,087 23,948 26,331
11.10	31	at	Boston New York	27	31,185 23,615
11-24 12-1 12-8	28 14	at	San Diego Boston San Diego	27 46 20	31,713 23,042 18,540
POINTS S	CORED: Ho ANCE: Hom	at uston e 163,	Oakland Op	52 ponents ray 173	372 17,401

LOST 10 COACH: Sammy Baugh TIED 0

Date		Fir	al Score		Attendance
	Houston		Opponent		
9-12	21	nt	San Diego	27	22,632
9-19	42		Oakland	28	26,482
9-27	38	at	Denver	17	22,651
10-4	7	at	Kansas City	28	22,729
10-11	17		Buffalo	48	26,218
10-17	21	at.	New York	24	32,840
10-25	17	77	San Diego	20	21,671
11-1	10	nt	Buffalo	24	40.119
11-6	24	nt	Boston	25	28,161
11-15	10	at	Oakland	20	16,375
11-22	19	-	Kansas City	28	17,782
11-29	17		Boston	34	17,560
12-13	33		New York	17	16,225
12-20	34		Denver	15	15,839
	CORED: H	angton		ponent	
	ANCE: Hon			ay 185	

1965 4 LOST 10 T COACH: Hugh "Bones" Taylor TIED 0

Date		Fir	al Score		Attendance
	Houston		Opponent		
9-14 9-19 9-26 10-3	27 31 17	at	New York Boston Oakland San Diego	21 10 21 31	52,680 32,445 18,166 28,190
10-17 10-24 10-31	17 38 19	at at	Denver Kansas City Buffalo	28 36 17	32,492 34,670 44,267
11-7 11-14 11-21	21 21	at	Oakland Denver	33	35,729 28,126
11-28 12-5	14 21 18	at	New York Kansas City Buffalo	41 52 29	55,312 16,457 23,087
12-12 12-18 POINTS SC	26 14	at	San Diego Boston	37 42 ponents	24,120

1966 LOST 11 COACH: Wally Lemm TIED 0

Date		Fir	ial Score		Attendance
	Houston	1	Opponent		
9-3 9-10 9-18 9-25 10-2 10-16 10-23	45 31 13 20 88 24 13	at at	Denver Oakland New York Buffalo Denver New York Miami	7 0 52 27 40 0	30,156 31,763 54,681 42,526 27,203 30,823 23,173
10-30	23	mt	Kansas City	48	31,676
11-6	23	mt.	Oakland	38	34.102
11-13	21	at	Boston	27	23,426
11-20	20		Buffalo	42	27.312
12-4	22		San Diego	28	17,569
12-11	14		Boston	38	17,100
12-18	28	at	Minmi	29	20,046
	SCORED: I			ponents	396

1967 LOST 4 COACH: Wally Lemm TIED 1

			The second		
Date		Fit	nal Score		Attendance
	Houston		Opponent		
9-9 9-17 9-24 10-1 10-15 10-22	20 20 3 10 28 24	at at at	Kansas City Buffalo San Diego Denver New York Kansas City	25 3 13 6 28 19	28,003 41,384 36,032 21,798 62,729 46,365
10-29 11-5 11-12 11-26 12-3	10 7 20 27 17	nt nt	Buffalo Boston Denver Boston Mismi	18 18 6	30,060 19,422 30,392 28,044 20,979
12-10 12-16 12-23 POINTS S	24 41 CORED: Ho ANCE: Hom		Oakland San Diego Miami 258 Op	19 17 10 ponents	36,375 19,870 25,982

	1968	
WON 7	LOST 7	TIED 0
	COACH: Wally Lemm	

Date		Fi	nal Score		Attendance
	Houston		Opponent		
9-9	21		Kansas City	26	45,083
9-14	24	at	Miami	10	40,067
9-21	14	at	San Diego	30	46,217
9-29	15		Onkland	24	46,098
10-6	7		Miami	24	36,109
10-13	16	at	Boston	0	32,502
10-20	14		New York	20	51,710
10-27	30 27	at	Buffalo	7	34,339
11-3	27	at	Cincinnati	17	24,012
11-10	7	at	New York	26	60,242
11-17	38		Denver	17	36,075
11-28	10	at	Kansas City	24	48,493
12-7	35		Buffalo	6	34,110
12-15	45		Boston	17	34,198
	SCORED: Hom		303 Opt	ponents ay 285	.872

1969 LOST 6 TIED 2 COACH: Wally Lemm

Date		Fit	nal Score		Attendance
	Houston		Opponent		
9-14 9-21 9-28 10-5 10-12 10-19	17 17 22 28 0	at at at	Oakland Buffalo Miami Buffalo Kansas City New York	21 3 10 14 24	49,361 40,146 41,086 46,485 45,805
10-26 11-2 11-9	24 0 31	at	Denver Boston Cincinnati	26 21 24 31	63,841 45,348 19,006 45,298
11-16 11-23 11-27 12-6 12-14	20 32 17 26 27	at	Denver Miami San Diego New York Boston	20 7 21 34 23	45,002 27,281 40,065 51,923 39,215
ATTEND	CORED: H	ouston ne 309,		ponents ray 290,	

LOST 10 TIED I COACH: Wally Lemm Date Final Score Attendance Opponent Houston 19 10 20 20 ttsburgh Cincinnati Baltimore Pittsburgh San Diego
St. Louis
Kansas City
San Francisco
Cleveland 43,040 74,723 35,733 50,528 34,435 50,504 Denver Cleveland Cincinnati Dallas 2ŏ 30

1970

1971 WON 4 LOST 9 TIED I COACH: Ed Hughes

Opponents 352 Away 365,007

Houston 2

Date		Fir	ial Score		Attendance
	Houston	1	Opponent		
9-19 9-26 10-3	0 16 13	at	Cleveland Kansas City New Orleans	31 20	73,387 46,498
10-10	13	nt	Washington Detroit	18 22 31	47,966 54,041 45,885
10-24 10-31	16	ns.	Pittsburgh Cincinnati	23	45,872 37,947
11-7 11-14 11-21	20 21 13	at	New England Oakland	28	53,155
11-28 12-5	24	at	Cincinnati Cleveland Pittsburgh	28 37	59,390 37,921 37,778
12-12 12-19	20 49	at	Buffalo San Diego	14	28,107 35,959
POINTS SO ATTENDA				ay 368	

	1972	
WON 1	LOST 13	TIED 0
	COACU, Dill Determen	

Date		Fir	al Score		Attendance
	Houston		Opponent		
9-17 9-24 10-1 10-9	17 13 26	at	Denver Miami New York Oakland	30 34 20 34	51,656 77,821 51,423 51,378
10-15 10-22 10-29	17	m¢.	Pittsburgh Cleveland Cincinnati	24 23 30	42,929 38,113 59,409
11-5 11-12	17	at	Cleveland Philadelphia	20 18	61,985
11-19 11-26 12-3	10 20 10	at	Green Bay San Diego Atlanta	23 34 20	41,752 46,289 58,850
12-10 12-17 POINTS	SCORED: H	ouston	Pittsburgh Cincinnati	61 ponent	36,528 32,482 s 380
	ANCE: Hor			ray 398	

WON 1 LOST 13 TIED 0
COACH: Bill Peterson (First Five Games) Sid Gillman

Houston				
		Opponent		
14 10 7 26	at at	N.Y. Giants Cincinnati Pittsburgh Los Angeles	34 24 36 31	57,979 51,823 39,331 34,874 32,801
13	at	Cleveland	42	61,146 43,755
31	at	Baltimore Cleveland	27 23	52,707 37,280
0	at.	New England	39 32	68,444 27,344 25,801
24	at	Pittsburgh Cincinnati	33	38,004 21,955
	10 76 260 13 14 31 13 10 67 24	10 at 26 20 at 13 at 13 at 13 at 14 at 24 at 24	10 at Cincinnati 7 Pittsburgh 26 Los Angeles 20 Denver 13 at Cleveland 14 at Chicago 31 at Baltimore Cleveland 14 at Kansas City 0 New England 0 akland 7 at Pittsburgh 24 Cincinnati	10 st Cincinnati 24 7 Pittsburgh 36 26 Los Angeles 31 20 Denver 48 13 at Cleveland 42 14 at Chicago 35 31 at Baltimore 27 13 Cleveland 23 14 at Kansas City 39 New England 32 0 New England 37 7 at Pittsburgh 33 24 Cincinnati 27

WON 7 LOST 7 TIED 0
COACH: Sid Gillman

Date		Fig	nal Score		Attendance
	Houston	1	Opponent	-	
9-15 9-22 9-29 10-6	21 7 7	at	San Diego Cleveland Kansas City Pittsburgh	14 20 17 13	25,317 58,988 28,538 30,049
10-13 10-20	10 27	at	Minnesota St. Louis	51 31	48,006 26,371
10-27 11-3 11-10	34 27 21	at at at	N.Y. Jets Buffalo	21 22 9	55,434 47,218 79,223
11-17 11-24	20		Cincinnati Dallas	9 3 10	44,054
12-1 12-8 12-15	13 14 28	at	Pittsburgh Denver Cleveland	10 38 24	41,195 47,142 33,299
12-15 POINTS S	CORED:	Houston	Cleveland 236 Or	24 ponents vay 363	33,29

WON 10 LOST 4 TIED 0
COACH: O.A. "Bum" Phillips

	F-111	al Score		Attendance
Houston	1	Opponent		
33	at	New England San Diego	17	54,212 37,602 45,321
40 13	at	Cleveland Washington	10	49,984 51,911
17 17	at	Kansas City Pittsburgh	13 24	50,084 65,449 49,460
20		Miami Pittsburgh	32	51,755 51,851 59,574
27	at	San Francisco	13	49,618 54,020
21		Cleveland	10	47,934
	7 33 19 40 124 17 120 19 19 27 21	33 140 13 24 17 17 20 9 19 27 at 27 at 21	7 at New England 33 San Diego 19 Cincinnati 40 at Cleveland 13 Washington 24 Detroit 17 at Kansas City 17 at Kansas City 17 at Hitsburgh Miami 9 Pittsburgh 19 at Cincinnati 27 at San Francisco 27 at Oakland 21 Cleveland	7 at New England 0 33 San Diego 17 19 Cincinnati 21 40 at Cleveland 10 13 Washington 10 14 Detroit 8 17 at Kansas City 13 17 at Kansas City 13 20 Miami 19 9 Pittsburgh 24 20 Miami 19 9 Pittsburgh 32 17 at San Francisco 13 27 at San Francisco 13 27 at Oakland 26 21 Cleveland 10

1976 LOST 9 TIED 0 COACH: O.A. "Bum" Phillips

Date		Fir	ial Score		Attendance
	Houston	1	Opponent		
9-12 9-19 9-26	20 13 13	at	Tampa Bay Buffalo Oakland	0 3 14	43,911 63,667 45,426
10-3 10-10	31	at	New Orleans Denver	26	56,561 51,041
10-17 10-24	27	at	San Diego Cincinnati	30 27	33,327 50,968
11.1 11.7	14	at	Baltimore Cleveland	38	60,020 47,073
11-14	27	at	Cincinnati	31	59,574
11-21 11-28	16 20	at	Pittsburgh Atlanta	32 14	47,947
12-5 12-11	10	at	Cleveland Pittsburgh	13 21	60,226 52,437
	CORED: HO		222 Op ,895 Aw	ponent ay 381	322 322

LOST 6 TIEDO COACH: O.A. "Bum" Phillips

Date		Fina	Score		Attendance			
	Houston		Opponent					
9-18 9-25 10-2 10-9 10-16 10-23 10-30 11-6 11-13 11-20 11-27	20 16. 7 27 23 10 47 29 22 34	at at at at at	New York Jets Green Bay Miami Pittsburgh Cleveland Pittsburgh Cincinnati Chicago Oakland Seattle Kansas City	0 10 27 10 24 27 13* 0 34 10 20	42,181 56,627 51,974 50,738 48,517 53,194 51,177 54,598 63,817 47,701			
12-4 12-11 12-18 POINTS	14 19 21 S SCORED: Ho DANCE: Home		Denver Cleveland Cincinnati	24 15 16 Oppor	51,455 46,788 50,924 nents 230 : 375,514			

WON 10 0 LOST 6 TI COACH: O. A. "Bum" Phillips TIED 0

Date		F	inal Score		Attendance
	Houston		Opponent		
9-3	14	at	Atlanta	20.	59,733
9-10	20	at	Kansas City	17	41,754
9-17	20		San Francisco	19	49,242
9-24	6		Los Angeles	10	49,216
10-1	16	at	Cleveland	13	73,481
10-8	17	at	Oakland	21	54,468
10-15	17		Buffalo	10	51,207
10-23	24	at	Pittsburgh	17	48,021
10-29	13	at	Cincinnati	28	56,346
11-5	14		Cleveland	10	51,024
11-12	26	at	New England	23	61,297
11-20	35		Miami	30	51,874
11-26	17		Cincinnati	10	51,331
12-3	3		Pittsburgh	13	55,133
12-10	17	at	New Orleans	12	65,975
12-17	24		San Diego	45	52,625
POINTS S	CORED: Hou	ston 283	Oppo	ments 298	r)

ATTENDANCE: Home 411,652 Away: 461,075

OILER RECORDS ESTABLISHED BY EARL CAMPBELL

MOST TOUCHDOWNS IN A ROOKIE SEASON:

13 by Earl Campbell (All by Rushing). Old record was 12 by Bill Groman (All By Pass Receptions) in 1960.

MOST TOUCHDOWNS RUSHING IN A SINGLE SEASON:

13 by Earl Campbell. Old record was 7 by four players (Charles Tolar '62; Billy Cannon '62; Don Trull '66; and Hoyle Granger '68)

MOST TOUCHDOWNS RUSHING IN A SINGLE GAME:

4 by Earl Campbell. Old Record was three by four players (George Blanda vs L. A. Chargers 9/18/60; Billy Cannon vs New York Titans 12/10/61; Bill Tobin vs New York Titans 11/10/63; and Sid Blanks vs New York Jets 12/13/64.)

MOST CONSECUTIVE GAMES SCORING A TOUCHDOWN BY RUSHING:

3 by Earl Campbell, 1978; Robert Holmes, 1971; and Willie Rogers. 1974.

MOST YARDS RUSHING BY A ROOKIE IN A SINGLE SEASON:

1450 by Earl Campbell, Breaks old record of 756 by Sid Blanks in 1964. Note: It is also a National Football League Record, breaking the old record of 1162 by Don Woods of San Diego in 1974.

MOST 100 YARD GAMES RUSHING IN SINGLE SEASON: 7 by Earl Campbell. Tied old record of Hoyle Granger in 1967.

MOST RUSHING ATTEMPTS IN A SINGLE SEASON: 302 by Earl Campbell. Old record was 244 by Charles Tolar, 1962.

MOST YARDS RUSHING BY AN OILER IN A SINGLE SEASON:

1450 by Earl Campbell. Old record was 1194 by Hoyle Granger, 1967.

MOST POINTS IN A ROOKIE SEASON BY A NON-KICKER! 78 by Earl Campbell, Old record was 72 by Bill Groman, 1960. Note: Roy Gerela had 29 PATs and 19 FGs in 1969 for 86 points.

EARL CAMPBELL'S 29 AWARDS:

A.P. Player of the Year . A.P. All-Pro . U.P.I. All-AFC

Sporting News All AFC Pro Football Weekly All-NFL Pro Football Weekly All-AFC Pro Football Weekly Top Offensive Player in NFL Pro Football Weekly Offensive Rookie of the Year NEA Awarded Jim Thorpe Trophy (MVP in NFL) NEA Awarded Bert Bell Trophy (Rookie of the Year in NFL)

NEA Awarded Third Down Trophy (MVP of Oilers, voted by teammates)

NEA All-Pro • Selected to play in Pro Bowl Football News AFC Player of the Year Pro Football Writers Player of the Year

Pro Football Writers All-Pro-

Mutual Broadcasting Company NFL Player of the Year Football Digest NFL Player of the Year Football Digest Top Running Back in the NFL

Football Digest Offensive Rookie of the Year Freshen Up Gum/Pro Football Hall of Fame Rookie of the Year in AFC voted by fans

Bill Ennis Award (Given by Houston area sportswriters and sportscasters)

Seagram's Seven Crown of Sports (Outstanding Player in NFL)


Field Scovell Award of Dallas Sports Association

Pro Athlete of the Year of Texas Sportswriters Association Texaco Youth Award for Pro Football, 1978

Sporting News AFC Player of the Year

Sporting News AFC Rookie of the Year

NFLPA's AFC Rookie of the Year



OILER HISTORICAL HIGHLIGHTS

1959

gust 3 — K. S. "Bud" Adams, Jr. announces Houston's entry into the American Football League. August

August 15 — A geles, New Paul. A.F.L. formally organized with six cities - Los An-w York, Denver, Dallas, Houston and Minneapolis-St.

October 18 - John W. Breen hired as Oiler Player Personnel Direc-

tober 31- Adams names the team "Oilers" - "for sentimental and social reasons." October 31

November 22 – A.F.L. conducts first player draft, Oilers select Heisman Trophy winner Billy Cannon of L.S.U. December 8 – Oilers sign first players in Don Hitt and Tony Ban-field, both of Oklahoma State.

1960

January 1 - Oilers sign their first draft choice in L.S.U.'s Billy Cannon.

January Oilers name former Cleveland great Lou Rymkus as first head coach.

124 — Walt Schlinkman named to Oiler coaching staff as

January 24 — Walt Schlinkn offensive backfield coach.

February 20 - Oilers sign veteran pro quarterback George Blanda, March 8 — Houston School Board approves lease of Jeppesen Stadium to K. S. "Bud" Adams, Jr., and gives permission to increase seating capacity from 22,000 to 36,000.

June 21 -- Court rules that Billy Cannon will play with the Houston Oilers.

July 15 — Houston opens first training camp at the University of Houston with daily practices to be held at old Busch Field during season.

August 6 - Oilers lose, 27 - 10, to Dallas Texans in first pre-season

August 6 — Oilers 165e, 27 - 10, to Dallas Texans in first pre-season game at Tulsa.

August 20 — Oilers defeat Denver, 42 - 3, before 18,500 in home debut at Jeppesen.

September 11 — Oilers win first regular season contest, 37 - 22, over Oakland in San Francisco. Charles Hennigan scores first Oiler TD on a 43-yard pass from George Blanda. Dave Smith scored first Oiler TD rushing on 8-yard run. Smith had 104 yards on 19 104 yards on carries during game.

December 11 - Oilers clinch AFL Eastern Division title with 31 - 23 win over Buffalo in Houston.

December 29 - Lou Rymkus named AFL's first Coach of the Year.

1961

January 1 — Oilers win first AFL Championship by defeating Los Angeles Chargers, 24:16, before 32,000 fans at Jeppesen Stadium. Billy Cannon was named game's MVP: Blanda completed 16 of 32 passes for 301 yards and three TD's. Winning players share: \$1,016.42.
September 9 — Oilers open regular season with a 55-0 rout of Oakland at Jeppesen despite threats from Hurricane Carla.
October 16 — Wally Lemm replaces Lou Rymkus as head coach after Oilers have only a tie, one victory and three losses in five starts. defeating Lo

starts.

tober 22 — Oilers defeat Dallas Texans, 38-7, in first outunder Lemm. Blanda comes off the bench to throw three passes, kick 53-yard field goal and three PAT's. October

October 29 — Blanda sets AFL passing record: 464 yards, 18 of 32 for four TD's as Oilers defeat Buffalo, 28-16, in Buffalo.

November 19 — Blanda throws seven touchdown passes against New York in 49-13 win to set AFL record and the all-time pro record.

cember 3 — Oilers defeat previously unbeaten San Diego, 33 - 13, before Houston's largest crowd, 37,845. Charles Hennigan caught 10 passes for 214 yards and three TD's, Blanda hits on 20 of 34 attempts for 351 yards and four TD's and kicks AFL December 3 of 34 attempts for 351 record 55-yard field goal.

cember 10 — Billy Cannon scores five TD's (3 rushing, 2 receiv-ing); carries 25 times for 216 yards; five catches for 115 yards to account for 330 total yards offense (of team's 473) as Oilers defeat New York, 48 - 21, in Polo Grounds. December

account for 330 total yards oftense (of team's 473) as Offers defeat New York, 48 - 21, in Polo Grounds.

December 17 — Offers win second straight Eastern Division crown by beating Oakland, 47 - 16, in Oakland, Offers become first proteam in history to score over 500 points in one season with 513

team in history to score over points in 14 games.

December 20 — Wally Lemm named AFL Coach of the Year.

December 23 — George Blanda named AFL Player of the Year.

December 24 — Oilers win second straight AFL title, defeating San Diego, 10 - 3, in San Diego. Billy Cannon wins MVP award for second straight year. Winning players share: \$1,724.00.

1962

February 23 — Wally Lemm resigns to become head coach of Si. Louis Cardinals.

March 5 - Oilers name Frank (Pop) Ivy as head coach.

September 9 - Oilers open regular season play with 28 - 23 win over Buffalo in Buffalo.

September 16 — Oilers lose to Boston, 34 - 21, in first pro game in historic Harvard Stadium.

October 7 - Oilers win home opener over Buffalo, 17 - 14.

October 14 - Oilers set AFL scoring record with 56 - 17 win over New York as Blanda hits on six TD passes.

December 15 — Oilers win third consecutive Eastern Division title, 44-10, over New York, Charlie Tolar gets 107 yards on 18 carries to become the first Oiler back to gain over 1,000 yards in one season. His total was 1,012 on 244 carries, Oilers compile best regular season record in club's history with 11 wins, three Josses

December 23 — Oilers lose AFL title to Dallas Texans, 20-17, in historic six quarter game which lasted 77 minutes, 54 seconds and was football's longest game. Oilers trailed 17-0 at halftime but great second half left game deadlocked at 17-17 at end of regulation time.

1963

November 1 - Oilers suffer worst defeat in history - 45 - 3 to Boston in Boston.

1964

March 1 - Oilers announce building of a new training site at Fannin and Braeswood.

June 2 - Frank (Pop) Ivy relieved of head coach-general manager duties. Adams names Sammy Baugh the new head coach and Carroll Martin the new general manager.

July 17 - Oilers open training camp at new site - Fannin and Braeswood.

August 10 - Oilers defeat Boston, 38 - 7, in Boston for first win in 1964. August 14 — Oilers loan Jacky Lee to Denver for two years; receive defensive lineman Bud McFadin and No. 1 draft choice.

September 8 — Oilers trade Billy Cannon to Oakland for Bob Jackson, Sonny Bishop and Dobje Craig.

September 13 — Rookie Sid Blanks sets AFL record with 91-yard TD run against New York in Houston.

December 18 — Sammy Baugh resigns as Oiler head coach.

December 20 — Oilers play final game in Jeppesen Stadium, defeating Denver, 34-15, to end season with 4-10 record, Charles Hennigan catches 101st pass of season to set new all-time pro

record, December 22 - Hugh (Bones) Taylor named Oiler head coach; Sammy Baugh stays on staff as assistant.

1965

Junc 5 — Oilers announce they will not play in Harris County Domed Stadium because of "unrealistic lease agreement." Sign five-year lease with Rice University for use of Rice Stadium.
 August 7 — Oilers defeat New York Jets. 21 - 16, in pre-season opener in Alexandria, Virginia.
 September 4 — Oilers defeat San Diego, 13 - 10, in Little Rock to conclude undefeated five-game pre-season schedule.
 September 12 — Oilers defeat New York, 27 - 21, in regular season opener. A record growd of 52, 680 watched at Rice Stadium.

1966

January 13 - K. S. "Bud" Adams, Jr. names Don Klosterman as Oilers' Executive Vice-President and General Manager.

January 29 — Wally Lemm named Oiler head coach by Klosterman.

June 8 — Oilers sign Ernie Ladd; Commissioner awards Willie Frazier
and Pete Jaquess to San Diego in compensation.

June 9 - The AFL and NFL announce plans to merge into one league by 1970. Common draft and championship game scheduled immediately.

September 3 - Oilers open regular season play with 45 - 7 home victory over the Denver Broncos. Denver was held to no first

September 3 — Oilers open regular season play with 45 - 7 home victory over the Denver Broncos. Denver was held to no first downs, an AFL record.
 November 17 — Oilers relinquish rights to Ralph Neely to Dallas. Get in return Dallas' first draft choice and two others, Teams (Dallas-Houston) announce three pre-season games with first set for Houston in 1967.

1967

First common draft between AFL and NFL: Oilers take n State All-American George Webster as their No. 1 March 14 -Michigan State All-American choice.

April 2 - Oilers ril 2 — Oilers announce they will hold 1967 training camp at Schreiner Institute in Kerrville, Texas, in the heart of the hill country. Only third time in history Oilers will have trained out-

side Houston.

April 15 — Oilers sign their No. I draft choice in Michigan State's two-time All-American linebacker George Webster.

December 17 — Oilers clinch Eastern Division title with 24 - 17 win over San Diego at Rice Stadium and become first team to go from cellar to division title in one season. Accomplished with 15 rookies on the squad.

December 20 — Four Oilers named to All-AFL team. Defensive end Pat Holmes, cornerback Miller Farr, guard Bob Talamini and rookie linebacker George Webster named to AFL elite unit.

December 23 — Oiler linebacker George Webster, the number one choice from Michigan State, was unanimous choice as AFL's defensive Rookie of the Year.

December 23 — Oilers complete regular season with 41-10 romp over Miami Dolphins in Orange Bowl and wrap up Eastern Division Championship. over Miami Dolphu sion Championship,

1968

January 1 — Oakland Raiders break open close game in second quarter and wallop Oilers, 40 - 7, in AFL championship game, Only Oiler TD comes in fourth quarter on pass from Pete Beathard to Charles Frazier.

Beathard to Charles Frazier.

February 10 — Oiler owner K. S. "Bud" Adams, Jr. announces that Oiler's will move to the Harris County Domed Stadium for the 1968 season, Contract with Rice will be settled.

June 27 — NFL players vote to strike as negotiations between owners and players falter and threaten the start of '68 training camps, Conflict arose over wages and pension plan.

July 6 — NFL owners postpone the start of all training camps until settlement of wage-pension dispute with NFL Players Association.

tion.

July 10 y 10 — AFL players and owners sign two-year contract and pen-sion agreement. July 14 - NFL players and owners end dispute, open training

eamps.

August 1 — Oilers defeat Washington Redskins, 9-3, in first professional game over played indoors in fabulous Astrodome.
August 31 — Oilers and Dallas Cowboys battle in Astrodome before standing room only crowd of over 55,000 with Dallas winning, 33-19.

tember 9 — Oilers open regular season with Monday night clash in Astrodome with Kansas City. 45,083 crowd packed Astrodome for nationally televised contest as Kansas City held off Oilers to win, 26 - 21. September 9

December 17 - Eleven Oilers named to AFL Eastern Division All-Star squad including George Webster and Hoyle Granger for

second straight year.

December 23 — George Webster and Miller Farr named to All-AFL team by both Associated Press and United Press.

1969

January 12 — Joe Namath leads New York Jets to 16 - 7 upset over the Baltimore Colts in Super Bowl III in Miami's Orange Bowl. January 25 — Oiler linebacker George Webster one of four AFL players named to Pro Football Writers' Association's first combined All-Pro team.

April 15 — Jim Norton, last of the original Houston Oilers, announces his retirement after nine years and Oiler owner K. S. "Bud" Adams, Jr. retires his number 43 jersey.

May 10 - Historic merger meeting of AFL-NFL sees Cleveland,
Pittsburgh and Baltimore switch to AFL to form two 13-team
divisions to be known as the American and National Football
Conference of the National Football League.

August 15 — Oilers come within seconds of upset win over Baltimore Colts, Colts score on final play of game to win pre-season encounter, 33 - 29, in Astrodome.

September — Oilers lose heartbreaking 14 - 11 decision to Dallas Cowboys in Astrodome before standing room only crowd.

September 14 — Oakland scores in final quarter to thwart Oilers' upset bid in league opener, 21 - 17, Oilers lost winning TD when Jerry LeVias dropped pass in wide open.

cember 14 — Oilers need victory over Boston in Astrodome to assure playoff spot as runner-up team in Eastern Division despite 5-6-2 record. Oilers come from behind to take 27-23 triumph and finish with 6-6-2 record. December 14 -

December 21 — Oilers lose bid for championship in humiliating 56-7 loss to Oakland in playoff game. Daryle Lamonica hurled six TD passes for Raiders. Kansas City defeated New York, 13-6, to set up all Western Division title game. Kansas City won AFL title, 17-7, over Oakland.

December 23 — George Webster named All-Pro for third consecutive

year.

1970

January 15 — Oiler linebacker George Webster named to Pro Football Hall of Fame's All-Time AFL defensive unit. The three-year Oiler veteran was youngest and least experienced player named to the All-Time AFL team.

January 21 — Oilers trade quarterback Pete Beathard and cornerback Miller Farr to St. Louis Cardinals for quarterback Charley Johnson and cornerback Bob Atkins.

June 30 — Oiler veterans join NFL Players Association strike. Owners bar veterans from training camps. Dispute revolved around pension plan.

July 14 — Oilers open training camp at Schreiner Institute in Kerrville, Texas, with only rookies reporting.
August 3 — Veterans report to training camp after settlement of

rust 3 — Veterans report to training camp after settlement of NFL-NFLPA pension dispute. August

August 29 — Oilers enjoy one of team's greatest victories in history as they crush Dallas Cowboys, 37 - 21, in Astrodome as Jerry LeVias has great night with three touchdowns in game. September 20 — Oilers open NFL season with 19 - 7 triumph over Pittsburgh in Pittsburgh as Charley Johnson passes to Jerry Le-

Vias for two touchdowns. vember 1 – Oiler Head C AFL title in 1961 and vember 1 - Oiler Head Coach Wally Lemm, who led Oilers to AFL title in 1961 and to Eastern Division title in 1967, announces he will retire at the end of 1970 season. November

1971

Oiler owner K. S. "Bud" Adams, Jr. names Ed Hughes

January 21 — Oiler owner K. S. "Bud" Adams, Jr. names Ed Hughes to be the sixth head coach in Oiler history.

January 28 — The Oilers, who pick third behind Boston and New Orleans in the college draft, select quarterback Dan Pastorini of Santa Clara in the first round and grab quarterback Lynn Dickey of Kansas State in the third round.

January 26 — Oilers trade running back Hoyle Granger, tackle Terry Stoepel and defensive end Charles Blossom to New Orleans for defensive tackle Dave Rowe and wide receiver Ken Burrough.

May 5 - Oilers name John W. Breen as general manager replacing Bob Brodhead. Breen was the first employee hired by Oiler own-er K. S. "Bud" Adams, Jr. in 1959 when the American Football er K. S. "Bud" Ada League was formed.

June 24 - Oilers' number one draft choice, Dan Pastorini of Santa Clara, signs contract.

July 31 - Oilers battle Los Angeles Rams in Hall of Fame game in Canton, Ohio with Rams winning 17-6, Rookie Lynn Dickey impressive in his pro debut.

August 9 — Oilers open home season with 35 - 6 walloping of New York Giants in the Astrodome.

December 12 — Safety Ken Houston ties all-time pro record for touchdowns on interceptions with theft against Buffalo in Oilers' 20 - 14 victory. Houston tied record of seven set by Erich Barnes

of Cleveland and Herb Adderley of Dallas.

December 19 — Oilers close out '71 season with third straight vic-tory by blasting San Diego, 49 - 33, for highest point production since 1963. Ken Houston establishes all-time pro record with two touchdowns on interceptions. The five-year veteran intercepted successive John Hadl passes in the third quarter and returned them for touchdowns of 35 and 29 yards to run his career total to 9. His four returns of interceptions for TD's in one year is also an NFL record.

December 24 — Oiler defensive end Elvin Bethea and safety Ken Houston are named to AFC Pro-Bowl squad. It was second straight year for Houston.

December 30 — Oilers name former Florida State and Rice University coach Bill Peterson as their new head coach.

1972

February 1 – Greg Sampson, a 6-5½, 265-pound defensive from Stanford was Houston's No. 1 draft choice.

March 2I – K. S. "Bud" Adams, Jr. spearheaded a drive which landed the 1974 Super Bowl game for Houston. The game will be played in Rice Stadium on January 13, 1974.

April 9 – Walt Schlinkman named by Oilers as Director of Player

Personnel and Scouting.

June 8 — Ken Houston named best strong safety in pro football by Pro Football Weekly. July 8 — Oilers sign No. 1 draft choice Greg Sampson of Stanford to

multi-year contract.

August 19 — Oilers defeat Green Bay Packers, 20 - 3, in Astrodome for first pre-season victory of 1972.

October 1 — Oilers stun Joe Namath and New York Jets, 26 - 20, in the Astrodome for only victory of 1972 season.

December 23 — Guy Murdock, Oilers' rookie center, named to UPI's NFL All-Rookie team.

1973

March 2 - Veteran coach and front office executive Sid Gillman accepts position of Executive Vice-President and Genera ger of Houston Oilers, replacing John Breen, who retired, of Executive Vice-President and General Mana-

ger of Houston Oilers, replacing John Breen, who retired.

March 13 — Andy Bourgeois named special teams coach by Oilers.

First year in pros after coaching at T.C.U.

August 23 — Oilers upset Dallas Cowboys, 27 -24, in an exhibition game in Houston for Oilers' first win in last 15 games.

October 16 — Bill Peterson fired as head coach of Oilers after 48 - 20 loss to Denver, making Peterson's regular season record in one and one-half years 1 - 18, Sid Gillman assumes dual role of General Manager-Head Coach for the rest of year.

November 5 — Oilers win only game of 1973 season, 31 - 27, over

November 5 - Oilers win only game of 1973 season, 31 - 27, over Baltimore Colts as Lynn Dickey completes 22 of 32 passes for 340 yards and three touchdowns.

December 16 — Oilers end second straight 1 - 13 season with 27 - 24 loss to Cincinnati.

December 19 — Oiler defensive end Elvin Bethea named to Pro Bowl

team for third straight year,

1974

January 18 — Sid Gillman announces decision to remain as General Manager-Head Coach for at least one more season, ending specu-lation that a new head coach would be named.

8 - Former New Orleans and New York Jets coach Ed Biles joins Oilers as defensive assistant.

March 7 - O. A. "Bum" Phillips, a veteran Texas high school and college coach who was with Sid Gillman at San Diego, is hired by Oilers as defensive coordinator.
 April 20 - NFL owners, meeting in New York, vote in sweeping

ril 20 - NFL owners, meeting in New York, vote in sweeping rule changes designed to open up the game with more offense.

May 24 — Oilers announce loss of \$459,281.00 for fiscal year 1973. July 6 — Oiler rookies report to training camp amid pickets carried by Oiler veterans who were members of the National Football League Players' Association. The NFLPA went on strike against the owners officially on July 1.

August 3 — Oilers win first opening pre-season game since 1969 with 16-7 victory over the New York Giants. The game was played mostly with rookies and free agents since the veterans were on

strike. gust 11 — NFLPA strike case, and Oiler veterans report to camp, and Oiler veterans report to camp, Gunn announces resignation; August

August

- hìm. August 28 — Oiler tackle John Matuszak tries to jump his contract and sign with World Football League Houston Texans. Oilers obtain temporary restraining order and present it to Matuszak at Texans' game with New York Stars. Matuszak is put on inactive list until trial.
- September 5 Oilers and WFL Texans meet in court over John Matuszak dispute.
- September 9 State District Judge Arthur Lesher grants temporary injunction against John Matuszak playing for any other team than Oilers until further court hearings. Matuszak remains on than Oilers inactive list.

- September 15 Oilers open regular season with 21-14 win over San Diego, Houston's first regular season home victory since October 1, 1972.
 October 22 Oilers trade John Matuszak and No. 3 draft choice to Kansas City for Curley Culp and No. 1 draft choice, ending court battle and giving Houston an experienced veteran at middle court. guard.
- October 27 Offers break five-game losing streak with 34 21 win over Cincinnati in Curley Culp's first game as an Offer. Houston would go on to win four in a row and six of its last eight games. December 15 Offers defeat Cleveland for first time in history, 28 24, and complete a 7 7 season, the best in Houston since
- 1968.

- 1975 mary 2 Assistant General Manager Dan Downs resigns, citing differences with Head Coach-General Manager Sid Gillman as his January
- mary 25 O, A. Phillips named Oiler head coach by Sid Gillman, who savs he will remain in single role as general manager, January 25 -
- January 28 Oilers pick Jackson State linebacker Robert Brazile in the first round of the NFL draft. Brazile was the sixth player picked in the draft. Houston also took Texas A&I running back Don Hardeman in a later first round selection, and chose Kansas wide receiver Emmett Edwards in the second round.

bruary 14 — Sid Gillman leaves Oilers as general manager by mutual consent with owner Bud Adams. O. A. Phillips adds title of general manager to head coaching duties. February

gust 2—Rookies Emmett Edwards of Kansas, Robert Brazile of Jackson State and Don Hardeman of Texas A&I are Oiler rookies participating in College All-Star game against World Champion Pittsburgh Steelers in Chicago. August 2 -

September 14 — Coach Bum Phillips and his Oilers close out first pre-season campaign with 3 - 3 record by beating Chicago Bears, 24 - 13, in Chicago.

September 20 — Seven rookies make Oilers' 43-man squad — draft choices Robert Brazile, linebacker from Jackson State; fullback Don Hardeman of Texas A&I; wide receiver Emmett Edwards of Kansas; defensive back Mark Cotney of Cameron State; tight end John Sawyer of Southern Mississippi and free agents defensive back Greg Stemrick of Colorado State and linebacker Ted Thompson of Southern Methodist.

September 22 — Oilers open 1975 NFL season with 7-0 win over New England Patriots. Only TD was fumble return for score by Oilers' Willie Germany in first quarter.

September 29 — Oilers open home NFL season with 33-17 win over San Diego. Curley Culp scored first TD of career with 38-yard return of fumble.

October 13 - Houston scores its first win in history over Cleveland in Cleveland, with 40 - 10 triumph.

October 20 - Oilers come from behind to defeat Washington, 13-10, for first win ever over NFC team. Win was in the Astrodome,

October 26 - Otlers make it two in a row over NFC opponent with 24 - 8 rout of Detroit in the Astrodome.

November 3 - Oilers whip Kansas City for first time since 1967, 17-13, and first time in Arrowhead Stadium to run season's record to 6-1.

November 10 - Pittsburgh scored in final two minutes to break 17-17 tie and hand Oilers 24-17 loss in Pittsburgh.

17 - 17 tie and hand Ouers 24 - 17 toss in Fitsowigh.

November 17 — Oilers rebound from Pitt loss with 20 - 19 win over Mami as Billy Johnson ties all-time pro record for TD's in one season on returns. Billy has three on punts and one on kickoffs. He broke a punt return for 83 yards against Dolphins. Ronnie Coleman made great seven-yard run for winning TD with less than two minutes to play. Standing-room-only crowd in the Astrodome.

December 1 — Cincinnati eliminates Oilers from playoff picture with 23 - 19 win in rain in Cincinnati.

December 8 — Oilers bounce back from two straight losses to defeat San Francisco, 27 - 13, to complete sweep of NFC teams in '75. Billy Johnson missed all-time return record when he missed TD by one yard, returning punt 76 yards to 49er one-yard line.

December 15 — Oilers score on game's final play to nip Oakland, 27-26, for first win over Raiders since 1966. Dan Pastorini passed two yards to tight end Mack Alston for the score and Skip Butler kicked the extra point. Oakland had won eight straight games from the Oilers.

December 22 — Oilers close out finest season since 1962 with 21-10 win over Cleveland giving Coach Bum Phillips a 10-4-0 record his first year as a head coach. Oilers set a new home attendance record, averaging 48,000 in seven home games.

December 31 — U.S. District Judge Earl F. Larson declared the Pete Rozelle Rule was illegal thus making the option-compensation clause out for NFL teams.

1976

- January 27 NFC All-Stars come from behind to nip AFC All-Stars in annual Pro Bowl game in New Orleans' Superdome but Oilers' Billy Johnson named MVP of game. Set new records for returns including 90-yard TD gallop with punt. Oilers had five players — Curley Culp, Elvin Bethea, Ken Burrough, Dan Pastorini and Billy Johnson. Pastorini passed 64 yards to Burrough for AFC score.
- February 10 Wade Phillips; son of Head Coach Bum Phillips, named to Oiler coaching staff as linebacker coach. Phillips had been an assistant at University of Kansas.
- April 1 Oilers lose Fred Hoaglin, Mark Cotney and Jesse O'Neal in NFL expansion draft.
- April 2 Oilers trade quarterback Lynn Dickey to Green Bay for quarterback John Hadl, cornerback Ken Ellis, draft choices and cash. One of the biggest trades in Houston Oiler history.
- April 9 Oilers make Mike Barber of Louisiana Tech their number one pick in the 1976 college draft. Oilers did not have first round selection, so Barber was picked in 2nd round or 48th player in draft selected, Barber is a tight end.
- September 4 Jim McLemore, Oiler public relations director, is stricken with a fatal heart attack just hours before the Houston-Dallas pre-season game at Texas Stadium.

November 28 - Oilers defeat Atlanta Falcons 20-14 in the Astro-

dome to snap six- game losing streak.

December 11 — Pittsburgh defeats Oilers in season finale to win AFC Central Division title. Oilers finish 1976 campaign at 5-9.

1977

January 14 — Head coach and general manager O.A. "Bum" Phillips announces the appointment of Ken Shipp as offensive coordinator with King Hill becoming receiver coach, and appointment of Joe Bugel as offensive line coach.

February 2 — Pat Peppler is named assistant general manager of the Oilers.

May 3 — Oilers draft offensive tackle Morris Towns of Missouri as its first-round pick, and select offensive guard George Reihner of Penn State in the second round.

September 18 — Oilers open championship season with a solid 20-0 win over Jets.

October 9 — Oilers march into first place in the AFC Central Division after whipping Pittsburgh 27-10 at the Astrodome, but lose Dan Pastorini to an ankle and back injury.

November 6 — With a healthy Dan Pastorini back in the lineup, Oilers become of age with a 47-0 blasting of Chicago, a team that went on to be the NFC's wild card representative in the playoffs.

November 13 — Oakland holds off Oilers 34-29 in a see-saw game. Houston defensive end Elvin Bethea suffers a broken arm after playing in 135 consecutive games as an Oiler, a team record.

comber 11 — Oilers beat Cleveland 19-15 in a game played on a frozen field and under the "worst possible conditions." Bum Phillips says after game, in answer to query, "how do you get ready to play a game under these conditions? You don't. You can't practice being miserable." December 11

December 18 — Oilers thrill another Astrodome sellout with a convincing 21-16 win over Cincinnati, eliminating Bengals from playoff slot and sending Pittsburgh into playoffs. In two games against Oilers, Bengals scored a lone offensive touchdown, Oilers finish year 8-6 and in second place of AFC Central Division.

1978

January 24 — Curley Culp, Ken Burrough, Billy Johnson, and Robert Brazile play outstanding ball on AFC Pro Bowl team. February 1 — Billy Johnson selected as winner of the 1978 "Johnny

March I — Ex-Bronco secondary coach Bob Gambold hired to replace Petitbon, and Texas A & M assistant John Paul Young joins Oilers as special teams coach.

April 15 — Oilers announce a least.

ril 15- Oilers announce a long-term contract with Texas State Network to air Oiler games. April 24 — Oilers set city on its ear by swapping three draft picks and tight end Jimmy Giles to Tampa Bay for rights to Texas all-American and Heisman Trophy winner Earl Campbell.

July 9 — Rookies report to Oiler training camp at Angelo State University in San Angelo, Texas.

October 23 - Houston ends Pittsburgh's seven game win streak with Monday night victory over the Steelers, 21-17. Houston's first win ever on Monday night football.

November 12 — Houston comes from behind 23-0, to capture 26-23 game.

vs. New England Patriots.

November 20 — Earl Campbell rushes for 4-touchdowns vs. Miami Dol-phins in Oiler 35-30 victory. Campbell's two Monday night appear-ances netted him 7 of his 13 season TD's.

November 26 - Earl Campbell gains 100 yards rushing to tie NFL record for most 100 yard games by a rookie - 7 (ties Franco Harris and Don Woods). Also broke Oiler club records of most yards rushing (Hoyle Granger — 1194 yards in 1967) and most attempts rushing (Charlie Tolar — 224 yards in 1962), vs. Cincinnati before home crowd.
December 10 — Houston captures 17-12 decision over New Orleans Saints

to clinch berth in AFC Wild Card game vs. Miami.

December 24 — Houston wins first playoff game since 1961 by defeating Miami 17-9 in the Orange Bowl.

December 31 - Oilers continue playoff march with 31-14 win against New England before 61,297 chilled fans in Foxboro, Mass.

1979

January 7 — Houston playoff dreams end as Pittsburgh takes 34-5 victory in AFC championship game. Oilers welcomed by 50,000 loyal fans in the Astrodome as radio station KILT sponsors homecoming.

January 30 - Earl Campbell, Elvin Bethea, Robert Brazile, and Curley Culp, represent Houston in the Pro Bowl game in Los Angeles.

May 4 — Mike Stensrud of Iowa State selected in Round 2 of 1979 NFL

Draft. (Oilers first-round choice traded to Kansas City Chiefs). July 2 - Rookies report to first day of training camp in San Angelo, as the Oilers return to Angelo State University for their second year and the

first year of a new five year contract.

OILER CHAMPIONSHIP GAMES

Jeppesen Stadium - Houston, Texas Sunday, January 1, 1961

HOUSTON 24, LOS ANGELES 16 - Quarterback George Blanda passed 88 yards to halfback Billy Cannon to put the clincher on the game and give the Houston Oilers the first American Football League Championship in history, 24-14, over the Los Angeles Chargers before 32,000 fans at Jeppesen Stadium.

L	os Angeles	5	4	. :	1.00		4	. 4			40	ю	3	7	0-16
H	OUSTON										4	0	10	7	7 - 24
L	A Aga	iania	n 3	8 f	eld	20	al								
L	A Aga	jania	n 2	2 f	eld	g	oal								
H	ou - Smi	th. 1'	7 p	225	fro	m	Bla	ne	da	1	Bl	anda	kick).		
H	ou - Blan	ida 1	8 fi	eld	go	al.									

L.A. — Agajanian 27 field goal. Hou — Groman, 7 pass from Blanda (Blanda kiek). L.A. — Lowe, 2 run (Agajanian kick). Hou — Cannon, 88 pass from Blanda (Blanda kick).

Attendance: 32,000 Team Statistics

												OILERS	Chargers
First Downs	Ġ			4	Ŷ	÷						17	21
Net Yards Gained					÷	÷	2				+	401	333
Net Yards Rushing													162 171
Net Yards Passing Passes	3	15	-	**					*	٥		TT 10 14 00 15	41-21-2
Punts	÷	0	Ĵ	ň	O	0		i	0	0		5-34.0	4-41.0
Fumbles - Lost								+			4	2-0	2-0
Yards Penalized				14			5					4-54	3-15

Individual Statistics Rushing

Oilers - Cannon 18 for 50, Smith 19 for 45, Hall 3 for 5. argers — Lowe 21 for 165, Ferguson 4 for 11, Ford 2 for -5. Kemp 6 for -9. Chargers

Passing

Oilers — Blanda 16 of 31 for 301 yards, 3 TD; Cannon 0 of 1. Chargers — Kemp 21 of 41 for 171 yards, 2 interceptions.

Receiving

Oilers — Cannon 3 for 128, Hennigan 4 for 71. Smith 5 for 52, Groman 3 for 37, Carson 1 for 13. Chargers — Kocourek 3 for 57, Norton 6 for 55, Womble 6 for 29, Ferguson 2 for 19, Flowers 1 for 6, Lowe 3 for 5.

Balboa Stadium - San Diego, California Sunday, December 24, 1961

HOUSTON 10, SAN DIEGO 3 - The Houston Oilers captured their second straight American Football League Championship with a 10-3 triumph over the San Diego Chargers at Balboa Stadium in one of pro football's roughest contests of all time. Thirteen players went to the sidelines with injuries. The only touchdown of the game was a 35-yard pass from George Blanda to Billy Cannon.

HOUSTON .						+	+		0	3	7	0-10
San Diego	2 .		20	7			4	1	0	0	0	3 - 3
There - Diemale	A 65	Cial A	-	- T								

Hou — Blanda 46 field goal. Hou — Cannon, 35 pass from Blanda (Blanda kick). S.D. — Blair 12 field goal.

Attendance: 29,556 Toom Centicel

		- 4	360	12.1	и.	100	CH	C.E	161	15.2		
											OILERS	Chargers
First Downs		2			15	+				4	18	15
Net Yards Gained	4.6	1				1	16.			7	200	256
Net Yards Rushing		1				0	v				96	79
Net Yards Passing	4			9			0				160	177
Passes											41-18-6	32-17-4
Punts											4-41.5	6-33.3
Fumbles - Lost	1	- 2	+	1			-				5-1	2-2
Yards Penalized .	-			7						_	5-68	10-106

Individual Statistics

Rushing

Oilers - Tolar 16 for 52, Cannon 15 for 48, Blanda 2 for -4. Roberson 8 for 37, Lowe 5 for 30, Lincoln 3 for 7, emp 4 for 5.

Passing

Oilers — Blanda 18 of 40 for 160 yards, 5 interceptions, 1 TD: Groman 0 of 1, 1 interception. Chargers — Kemp 17 of 32 for 226 yards, 4 interceptions.

Receiving

Groman 3 for 32, Oilers -

Oilers — Cannon 5 for 53, Hennigan 5 for 43, Groman 3 for 32, McLeod 1 for 20, Dewveall 2 for 10, Tolar 2 for 2. Chargers — Kocourek 7 for 123, Norton 3 for 48, Flowers 2 for 17, Roberson 1 for 11, Lowe 1 for 10, Scarpitto 1 for 9, Hayes 1 for 5, Lincoln 1 for 3.

Jeppesen Stadium - Houston, Texas Sunday, December 23, 1962

DALLAS 20, HOUSTON 17 - The Dallas Texans used a 25-yard field goal by Tommy Brooker to end the longest game in pro football history in the sixth quarter and defeated the Houston Oilers, 20-17, to win the American Football League Championship. The regulation game ended 17-17 after the Oilers had erased a 17-0 Dallas halftime lead. The game lasted two hours and 54 minutes.

Dallas	. 3	14	0	0	0	3 - 20
HOUSTON	. 0	0	7	10	0	0 - 17
Dal — Brooker 16 field Dal — Haynes, 28 pass		Dawson	Brook	ker kiel	3:	

Dal — Haynes, 28 pass from Dawson (brooker kick).
Dal — Haynes, 2 run (Brooker kick).
Hou — Dewveall, 15 pass from Blanda (Blanda kick).
Hou — Blanda 31 field goal.
Dal — Brooker 25 field goal.

Attendance: 37,981 Team Statistics

												OILERS	Texans
First Downs	Y	4	¥		4	4			N.	2	¥	21	19
Net Yards Gained	4				+	-			+.	540			23.7
Net Yards Rushing													199
Net Yards Passing		4	4	٠	þ	٠	8		4	-1		261	. 88
Passes	P	b		11	1	1	Y	ď	+	0.0	-	46-23-5 3-39.3	14-9-0 8-31.2
Fumbles - Lost	0	4			*	*			4	*			2-1
Yards Penalized	-	3	Ô			ů			9	3		6-50	6-42

Individual Statistics Rushing

Oilers - Tolar 17 for 58, Cannon 11 for 37, Smith 2 for 3. Texans - Spikes 11 for 77, McClinton 24 for 70, Haynes 14 for 26, Dawson 5 for 26.

Passing

Oilers - Blanda 23 of 46 for 261 yards, 5 interceptions, 1 TD. Texans - Dawson 9 of 14 for 88 yards, 1 TD.

Receiving

Oilers — Dewveall 6 for 95, McLeod 5 for 70, Cannon 6 for 54, Hennigan 3 for 37, Tolar 1 for 8, Smith 1 for 6, Jamison 1 for 9, Texans — Haynes 3 for 45, Arbanas 2 for 21, Spikes 2 for 24, McClinton 1 for 4, Bishop 1 for -6.

Oakland Coliseum - Oakland, California Sunday, December 31, 1967

OAKLAND 40, HOUSTON 7 - The Oakland Raiders ended the Houston Oilers Cinderella story with a 40-7 walloping in the American Football League Championship game. Houston had become the first team in history to go from the cellar to a division title in one season and it was accomplished with fifteen rookies on the squad. HOUSTON Oakland 10 Oak Oak Oak -Oak -Oak

Hou -Oak -Oak -

Oak -

Attendance: 53,330 Team Statistics

											OILERS	Raiders
First Downs			4	4	2	24	4				11	18
Net Yards Gained											146	364
Net Yards Rushing	1	46	4					200			38	263
Net Yards Passing	25	œ	94	u	4		0		10		108	101
Passes ,		46	4	+			4	E		4	25-15-1	26-10-0
Punts	ψ.			,				91			11-38.5	4-44.3
Fumbles Lost		+			è	÷	9.				4-2	0-0
Vards Penalized			4	*	4	Ŷ	Y.	1	÷	4	7-45	4-69

Individual Statistics

Rushing

Oilers - Granger 14 for 19, Campbell 6 for 15, Blanks 1 for 6, Beathard 1 for -2. Raiders - Dixon 21 for 144, Banaszak 15 for 116, Lamonica 5

ders — Dixon 21 for 144, Banaszak 15 for 116, Lamonica 5 for 22, Biletnikoff 1 for -10, Todd 4 for -8, 2 for -1.

Passing

Oilers - Brathard 15 of 35 for 142 yards, 1 interception, 1 TD. Raiders - Lamonica 10 of 24 for 111 yards, 2 TD; Blanda 0 of 2.

Receiving

Oilers — Frazier 7 for 81, Reed 4 for 60, Taylor 1 for 6, Campbell 2 for 5, Granger 1 for -10.

Raiders — Miller 3 for 32, Cannon 2 for 31, Biletnikoff 2 for 19,

ders — Miller 3 for 32, Cannon 2 for 31, Biletnikoff 2 for 19, Kocourek 1 for 17, Dixon 1 for 8, Banaszak 1 for 4.

The Orange Bowl — Miami, Florida Sunday, December 24, 1978

HOUSTON 17, MIAMI 9 - The first round of the AFC playoffs saw the Houston Oilers defeat the favored Miami Dolphins 17-9 in the Orange Bowl. The Dolphins jumped off to an early 7-0 lead as Bob Griese hit tight-end Andre Tillman on a 13-yard scoring strike. Pastorini guided Houston back launching a 13-yard toss to running back Tim Wilson for the TD and a 7-7 score. Toni Fritsch successfully completed a 35-yard field goal putting Houston in front 10-7. Griese threw errantly to Oiler linebacker Gregg Bingham to set up Houston in Dolphin territory. Earl Campbell did the rest diving over the goal from 1-yard out giving Houston the lead. After a safety conceded by Houston, a Mike Reinfeldt interception of a Don Strock pass sealed the 17-9 Oiler win.

Score by Periods

Houston	7	0	0	10	-17
Miami	7	0	0	2	_9

Scoring

Miami — Tillman 13-yard pass from Griese (Yepremian kick)

Houston — Wilson 13-yard pass from Pastorini (Fritsch kick)

Houston - Fritsch 27-yard field goal

Houston — Campbell I-yard run (Fritsch kick)

Miami - Pastorini runs out of end zone

Individual leaders vs Dolphins

- (Rushing): Campbell, 26-84; (Passing): Pastorini, 29-20-0-306 & 1 TD; (Receiving): Burrough 6-103, Barber, 4-112; (Tackles): Currier 6; (QB Sacks): Washington and Bethea I.

Schaefer Stadium - Foxboro, Massachusets Sunday, December 31, 1978

HOUSTON 31, NEW ENGLAND 14 - The Oilers stung the New England Patriots with twenty-one second quarter points to defeat the Pats 31-14 in frigid Massachusetts. With Pastorini under heavy rush, New England was caught in a safety blitz as Ken Burrough latched onto a Pastorini bomb covering 71-yards and a TD. Pastorini hit tight-end Mike Barber on a 19-yard TD eluding two Patriot defenders on his way. Another Pastorini-Barber combination paid off in a 13-yard score putting Houston up 21-0 at

Toni Fritsch booted a 3-yard field goal in the second half before New England got on the board scoring on an Andy Johnson to Harold Jackson pass. The Patriots would cut the lead to 24-14 before Earl Campbell would seal the victory with a 2-yard plunge in the fourth quarter.

Score by Periods

Houston 0	21	3	7	31
New England 0	0	7	7	-14

Scoring

Houston — Burrough 71-yard pass from Pastorini (Fritsch kick)

Houston — Barber 19-yard pass from Pastorini (Fritsch kick) Houston — Barber 13-yard pass from Pastorini (Fritsch kick) Houston — Fritsch 30-yard field goal

New England — Jackson 24-yard pass from A. Johnson (Posey kick) New England — Francis 24-yard pass from Owen (Posey kick) Houston — Campbell 2-yard run (Fritsch kick)

Individual leaders vs. Patriots

Houston — (Rushing): Campbell, 27-118; (Passing): Pastorini, 15-12-1-200 & 3 TDs; (Receiving): Barber, 5-83, Burrough, 3-91; (Tackles): Kiner 7; (QB Sacks): Brazile, Washington, Bethea, Young, 1.

Three Rivers Stadium - Pittsburgh, Pennsylvania Sunday, January 7, 1979

PITTSBURGH 34. HOUSTON 5 — The Pittsburgh Steelers erushed the Oilers Super Bowl dream 34-5 in Three Rivers Stadium. Driving rain and 26° temperatures was a dominant force as the two teams fumbled a total of twelve times.

Franco Harris lumbered in for a 7-yard touchdown in the first quarter as his running mate Rocky Bleier would also score from 15-yards giving the Steelers a 14-0 early lead. Houston countered with a Toni Fritsch 19-yard field goal, but Pittsburgh responded scoring seventeen points in a span of 1:23 to literally put the game on ice. After a Roy Gerela field goal of 22-yards increased the Steeler lead to 34-3, the Oiler defense collected a safety catching Rocky Bleier in the end zone. Score by Periods

Houston 0	3	2	0	-5
Pittsburgh 14	17	3	0	-34

Scoring

Pittsburgh — Harris 7-yard run (Gerela kick) Pittsburgh — Bleier 17-yard run (Gerela kick)

Pittsburgh — Bieler 17-yard full (Gefela kick)
Houston — Fritsch 19-yard field goal
Pittsburgh — Swann 29-yard pass from Bradshaw (Gerela kick)
Pittsburgh — Stallworth 17-yard pass from Bradshaw (Gerela kick)
Pittsburgh — Gerela 27-yard field goal
Pittsburgh — Gerela 22-yard field goal

Houston - Bleier tackled in end zone by Washington - Safety

Individual leaders vs. Steelers

Houston — (Rushing): Campbell, 22-62; (Passing): Pastorini, 26-12-5-96; (Receiving): Caster, 5-44, Wilson, 5-33; (Tackles): Young 10, Brazile 9; (OB Sacks): none.

HOUSTON OILERS' ALL-TIME DRAFT LISTS

	196	50	
Player Peter Arena Dick Bass William Bohler Larry Cadwell BILLY CANNON DOUG CLINE DeJustice Coleman Bob Crandall	Pos. G HB T HB	School Northwestern College of Pacific St. Ambrose Louisville LOUISIANA STATE	Status OILERS Rams OILERS OILERS OILERS OILERS
Bob Crandall Cleatus Drinnon John Gremer	HB HB	New Mexico Hardin-Simmons Illinois	OILERS OILERS
George Herring Don Hitt Steve Johnson John Lands JACKY LEE Bruce Maher	QBEBBBBBBBBBBBBBBBBBBBBBBBBBBBBBBBBBBBB	North Texas State Oklahoma State Pepperdine Montana CINCINNATI Detroit	OILERS OILERS Eagles OILERS Lions
Mike McGee	GETE	Duke Mississippi State Cincinnati	Cardinals Cardinals Lions OILERS
DeJustice Coleman Bob Crandall Cleatus Drinnon John Gremer George Herring Don Hitt Steve Johnson John Lands JACKY LEE Bruce Maher Don Mattson Mike McGee Hugh McInnis Max Messner George Mulholiand Gary O'Steen Gene Prebola Palmer Pyle William Roach Robert Simms Phillip Snowden Don Underwood Duane Whetstone BOB WHITE Maury Youmans	HETTERTERT FREE	Alabama Boston University Michigan State Texas Christian Rutgers Missouri McNeese State George Washington OHIO STATE Syracuse	Raiders Colts OILERS Giants OILERS DILERS Bears
SECOND.	ADV	CELECTIONS	Dome
Clair Branch	RB	SELECTIONS Texas-Austin	OILERS
Dave Chamberlain Stan Fanning Don Cochran	DE T	Miami (Ohio) Idaho Alabama	Bears
Dave Graham Bob Haas	HB	Virginia Missouri Kent State	Eagles OILERS
Clair Branch Dave Chamberlain Stan Fanning Don Cochran Jim Glasgow Dave Graham Bob Haas Lowell Hughes Dale Johannson Jim Marshall RON MORRISON Jerry Muennink Paul Oglesby John Peppercorn Bob Peterson BOB TALAMINI Bob Towns Bob Wasden Jim Welch Jim Wolff	DT	Augustana Ohio State NEW MEXICO Texas-Austin	OILERS Browns OILERS DNP
John Peppercorn Bob Peterson BOB TALAMINI	ECG	Kansas Oregon KENTUCKY	OILERS OILERS
Bob Towns Bob Wasden Jim Welch Jim Wolff	E HB HB	Georgia Auburn Southern Methodist Panhandle A&M	Colts OILERS
	196		
Round Player			Status
1 Mike Ditks 2 TOM GOODE 3 WALTER SUGGS 4 Bobby Walden 5 Monte Lee 6 Jake Gibbs 7 Dick Reynolds 8 Houston Antwine 9 Ralph White 10 Charles Lee 11 Robert Bird 12 BOB McLEOD 13 Gerald Hinton 14 Jimmy King	ECTHBERTGTCGEGT	Pittsburgh MISSISSIPPI STATE MISSISSIPPI STATE Georgia Texas-Austin Mississippi North Carolina State Southern Illinois Bowling Green Iowa Bowling Green ABILENE CHRIST. Louisiana Tech Clemson	Bears OILERS OILERS Vikings Cardinals Beseball OILERS Lions OILERS Steelers OILERS OILERS OILERS Canada Cardinals
18 Mike Grimsley	HB	Michigan State	Canada Bears Colts
22 BOB KELLY	E	Florida A&M Wisconsin NEW MEXICO STATE Mississippi Whittier Tulsa	Packers Rams OILERS 49ers OILERS
24 Ken Gregory *25 Jack Kreider *26 Don Fuell 27 Boyd King *28 JOHN FRONGILLO 29 Tom Lewis 29a Errol Linden 30 Jim Stroud	QBC CEET	Mississippi Southern Rice BAYLOR	OILERS Cowboys OILERS OILERS Lions OILERS

^{*-}Future Choices

		170	0.2	
Round	Player	Pos.	School	Status
1 2 3 4	Ray Jacobs	FB	Georgia	OILERS Packers Eagles
da.	Choice to San Diego		OKLAHOMA STATE	OILERS
4a 56 78 99	Bill Rice Ray Pinion Gus Gonzales Clyde Brock	G G DT	Tulane Utah State NORTHWESTERN	OILERS OILERS Bears OILERS
10	John Thomas	. G	McMurry	OILERS Steelers
12 13 *14	Jack Collins	QB	New Mexico State Mississippi	Giants
15 16 17	Ken Shaffer Billy Ray Adams BILL MILLER	FB	Marquette Mississippi NEW MEX, HIGHLANDS North Texas State	49ers OILERS
17 18 19	BUBBY JANGIK	DB	LAMAR TECH	OILERS
20 21 22	Joe Bob Isbell Roland Jackson Ken Bolin	FB	Rice Houston	Cowboys Cardinals OILERS
23 24	Bill Van Buren Boyd Melvin Bob Johnson	CT	Iowa Northwestern	5
*26	Harold Hays	G	Rice Mississippi Southern	Cowboys
*28	Roger McFarland Gary Henson	. E	Kansas Colorado	Eagles
Futu	re Choices			

		196	53	
1 233448 558 67899111	Lionel Aldridge JOHNNY BAKER	LB HB LB C RB DE LB HB	ARKANSAS Louisiana State Texas-Austin Texas A&M Texas Southern Clemson Utah State MISSISSIPPI STATE Auburn Notre Dame	OILERS Cardinals OILERS Esgles OILERS OILERS Rams Packers OILERS Cardinals OILERS
11a 12 13 13a *14	Choice to Oakland Choice to Oakland	, G QB	Oklahoma BAYLOR	OILERS OILERS
*16	Rex Benson Jerry Griffin	- T	Miami Louisiana Teah	Rams
17 18 19 20	Paul Lea	HB	Oklahoma Florida	OILERS Vikings
*21 22 23 24			Oklahoma TEXAS-AUSTIN Texas A&M Rice	OILERS DNP Canada
25 *26 *27 *28	Gene Raesz Bob Burton Gary Kaltenbach Dave Thiesen Al Hildebrand	HB	Pittsburgh Nebraska Stanford	Vikings Rams OILERS
*29	Tim Stein Oliver Ross	T	West Texas State	49ers

Future Choices

- 14	10	1 5	м
- 1	ıw		а

		777	7-7		
Round	Player 1	Pos.	School	Status	
1	SCOTT APPLETON .	DT	TEXAS-AUSTIN	OILERS	
28	Billy Tenor	HB	Louisiana State	Redskins Browns	
3	Bobby Crenshaw	G	Baylor	Ollers	
5	ODE BURRELL John Varnell	HB	MISSISSIPPI STATE West Texas State	OILERS	
бa	SID BLANKS	HB	TEXAS A&I	OILERS	
6	Dave Wilcox	DE	Oregon	49ers	
2a 3 4 5 6 7 8 9	Ezell Seals	нв	Prairie View	OILERS	
9	Jerry Burton	HB	Northwest Louisiana	Rams	
11	SAMMY ODOM Owen Dejanovich	G	Arizona State	OILERS	
12 13 *14	BENNY NELSON .	DB	ALABAMA	OILERS	
*13	Choice to Kansas City Ken Henson		Texas Christian	Rams	
*15	Pat Crain			Bears	
16	Bill Munson	QB	Utah State	Rams	
*17	Dick Leeuwenburg Bob Nichols	Ť	Stanford Stanford	Steelers	
-0	new termination at the art of the		AND ADDRESS OF THE AND ADDRESS OF THE ADDRESS OF TH	CAC CHOTE	

19 20 *21 *22 *23 *24 *25 *26	Carl Robinson PETE JAQUESS Jerry Cole Ed Kessler Jim Whitehead John Garrett Dick Bowe Alex Zenko	DB E FB T LB T	Prairie View E. NEW MEXICO Southwest Texas North Carolina Georgia Oklahoma Rice Kent State	Vikings OILERS OILERS Steelers Bears Rams Eagles Packers
		196	55	
Round	Player	Pos.	School	Status

Round 1 2 2a 3 4 5 6 7 8 8 9 10 11	Player Pos. LAWRENCE ELKINS E Malcolm Walker C Raiph Neely TEMER Frank Molden T Dennis Murphy T No choice	BAYLOR Rice Oklahoma Texas-Austin BAYLOR Jackson State Florida State	Status OILERS Cowboys Cowboys Giants OILERS Steelers Bears
8 8a 9	Ray Ogden	Jackson State WILEY S. F. LOUISIANA	OILERS
12 12 13 14 15 16 17 18 18 19 20	Trade to Oakland Bob Reed Bob Felts	Washington Oklahoma West Texas State	Redskins Colts OILERS Rams Packers Vikings OILERS Cowboys OILERS

1965 Redshirts

Round	Player	Pos.	School	Status
1 2 3 4 5 6 7	Donny Anderson GLEN RAY HINES Mike Shinn Ollie Cordill Jerry Crumpler . Traded to Oakland	. T E QB	Texas Tech ARKANSAS Kansas Memphis State Missouri	Packers OILERS Packers Browns
7 8 9 10 *11 12	Leo Lowery Len Sears	HB QB QB	Texas Tech South Carolina Georgia Tech McNeese State Tulsa Baylor	OILERS OILERS Colts Colts Rams Cardinals

^{*-}Traded to Miami for rights to Ron Caveness, LB, Arkansas and signed Caveness.

1966

KUMIIU	rany cr	E MOA	actions	Status
1 2 3	Tommy Nobis	LB	Texas-Austin	Falcons
2	Stan Hindman	. G	Mississippi	49ers
3	GEORGE RICE	DT	Mississippi LOUISIANA STATE	OILERS
4	GEORGE ALLEN .	. T	WEST TEXAS STATE	OILERS
5	HOYLE GRANGER	. FB	MISSISSIPPI STATE	OILERS
6	Dave Long	. E	Iowa	Cardinals
7	Hartwell Menefee	DB	New Mexico State	OILERS
8	Dan Bland	DB	Mississippi State	49ers
456789011234567	Dick Suffell			OILERS
10	Wilhur Aulor	G	Southwest Tevas	OILERS
11	MONTY LEDBETTER	. E	N. W. LOUISIANA Memphis State	OILERS
12	Harry Day	. E	Memphis State	OILERS
13	Fred Zimmerman	LB	Toledo	Falcons
14	Butch Lince	. T	North Dakota	Eagles
15	Tommy Dillard	T	Austin Peav	OILERS
16	Steve Smith	. E	Michigan	49ers
17	Lyle Loebach	. T	Simpson	49ers
18	Ed Buzzell	OB	Ottawa	OILERS
19	Frank Fuller	T	Drake	OILERS
20	Dave Odegaard	. T	Bemidii State	OILERS
-	care caregnate co.	0.10		

1966 Redshirts

Round	Player	Pos.	School	Status
1	Tom Fisher	LB	Tennessee	Deceased
2	Tim Van Galder	QB	Iowa State	Cardinals
3	Ralph Dunlop	. T	Baylor	Lions
2 3 4 5 6 7 8 9	Bill Davis	QB	Lamar Tech	Rams
5	Richard Glover	. T	Virginia State	
6	John Gary	. T	Grambling	Colts
7	Clyde Pettaway	. T	No. Carolina A&T	
8	Roger Marshall	QB	Baylor	DNP
9	Lee Garner	LB	Mississippi	Colts
10	Dan Goich	. T	California	Cardinals
11	Charles Arkwright .	. Т	Georgia	OILERS

	19	967				
	Player Pos					
6 7 8 8a 9	TOM REGNER OF BOB DAVIS OF ROY HOPKINS RILARRY CARWELL COCAREL STITH PETE JOHNS	MICHIGAN STATE STARTER (All-Pro) NOTRE DAME STARTER STARTER VIRGINIA SQUAD STARTER SQUAD STARTER SQUAD NEBRASKA SQUAD STULANE SQUAD SOUTHERN SQUAD SOUTHERN SQUAD SOUTHERN SQUAD SOUTHERN SQUAD SOUTHERN SCUAD SOUTHERN STARTER				
13 14 15 16 17	Traded to Buffalo Henry Hailstock	G Lincoln Cut MISSISSIPPI ARMY (Cut in '68) Samford Cut Texas A&M DNP				
1968						
Round		. School Status				
123456	Traded to Kansas City MAC HAIK WR ELVIN BETHEA DE JIM BEIRNE WR Bob Longo TE	E N. CAROLINA A&T STARTER PURDUE STARTER Cut				
7 8	Traded to Cincinnati Paul Toscano Di Traded to New York	B Wyoming Cut				
9 9a						
10 10a 11 12 13 14 15	Traded to Miami JOE PEACE LI TOM DOMRES D' BILL HALLEY TI BATTY Lischner RI JIM DOUSAY RI RICH STOTTER LI Traded to San Diego	5 LOUISIANA ST. INJURED (Cab)				
16 17		S MIAMI (Ohio) SQUAD B N. CAROLINA COLLEGE ARMY				
1969						
12334 45 567 8900	RON PRITCHARD JERRY LEVIAS WE ELBERT DRUNGO TRICH JOHNSON RE CHARLIE JOINER ROY GERELA K JOHNNY PEACOCK WILLIE Grate WE MIKE RICHARDSON RE GLENN WOODS DT ED WATSON LE JOE PTYOT BOB NAPONIC QE Terry May George Resley ROY Don Reeves JOHN TOTAL	GRAMBLING SQUAD (Cab) Boston College Cut ILLINOIS CAB Southern Methodist Cut Texas A&M Cut Tennessee Cut South Carolina Cut Chattanooga DNP TEXAS-AUSTIN SQUAD S, MISSISSIPPI SQUAD				
1970						
8 10 11 12 13	DOUG WILKERSON . (LEO BROOKS D' Bill Dusenbery RI Traded to Cleveland SPIKE JONES CONTROL OF RON SAUL CED DUSEN D' BENNY JOHNSON CI	GEORGIA STARTER G MICHIGAN STATE G Cut SQUAD Cut SQUAD Cut SQUAD DNP Cut DNP Cut STARTER Cut SQUAD SQUAD SQUAD SQUAD				
17	Julian Fagan	P Mississippi Cut				

Cut

		197	1			
Round	Player I DAN PASTORINI	QB	School SANTA CLARA			
345 677a	DAN PASTORINI Traded to New Orleans LYNN DICKEY LATTON JACKSON WILLIE ARMSTRONG WILLIE ALEXANDER OPHIL CROYLE Larry Watson Traded to Denver FLOYD RICE I	QB T RB CB LB T	KANSAS STATE Missouri Tradec GRAMBLING INJU ALCORN A&M CALIFORNIA (Berk; Morgan State	SQUAD i to Denver JRED (Cab) STARTER) SQUAD Cut		
9 10 11 12 13	Larry Watson Traded to Denver FLOYD RICE Russell Price MACON HUGHES John Thompson Joe Hoing Dick Adams ANDY HOPKINS Moses Denson Calvin Fox	LB DE WR G	ALCORN A&M N. Carolina Central RICE INJU Minnesota Arkansas Tech	STARTER Tr. to Miami RED (Cab) Cut Cut		
14 15 16 17	Dick Adams	DB RB RB LB	Miami (Ohio) S. F. AUSTIN Maryland State Michigan State	SQUAD Canada Cut		
1972						
Round	Player I	Pos.	School	Status		
2 3 3a	Player GREG SAMPSON . Traded to New Orlean LEWIS JOLLEY . SOLOMON FREELON . (From Kansas City)	s for RB G	Mike Tilleman N. CAROLINA GRAMBLING	SQUAD		
4	(From Kansas City) Traded to St. Louis fo	r Da	ve Olerich			
6a 6h	Joe Bullard	DB	Tulane Mississippi	Cut		
7 8	Eric Hutchinson	DB	Northwestern MARYLAND	SQUAD		
10a	Willie Postler	WR	Montana FLORIDA STATE	Canada SQUAD		
10b	Jim Butler	TE	Tulsa Baylor	DNP		
13	WILLIE RODGERS . Willie Roberts	DB	Houston	SQUAD		
15 16 17	GLOWON FREELON (From Kansas City) Traded to St. Louis for Traded to Denver for Joe Bullard Elmer Allen Exic Hutchinson GUY ROBERTS Willie Postler RHETT DAWSON Jim Butler RON Evans WILLIE RODGERS Willie Roberts Gary Crockett Traded to Pittsburgh f GUY MURDOCK Kelly Cochrane	or W	orthy McClure MICHIGAN Miami (Fla)	STARTER Cut		
Round 1 1a 23 45 67 89 90 11 113 1145 67	Player JOHN MATUSZAK GEORGE AMUNDSON (from Atlanta For Mik Traded to New Orlear Traded to Baltimore i GREGG BINGHAM Edesel Garrison Ron Mayo Shelby Jordan Joe Blahak Mark Williams Darrel Vaughan Larry Eaglin BRAD LYMAN Willie Martin RON LOU Roger Goree Tim Dameron Randy Braband	Pos. DT RB Ge Tillis for or B LB WR TE DB KI CB WR CC LB WR LB	School TAMPA IOWA STATE leman IOWA STATE leman II Curry PURDUE Southern California Morgan State Washington-St.L. Nebraska CRice Northern Colorado S. F. Austin UCLA Northeastern Oklaho ARIZONA STATE Baylor East Carolina Texas-Austin	Status Traded SQUAD STARTER Cut ut 2nd Year Cut ut 2nd Year Cut ut 2nd Year INJURED Ima Cut SQUAD Cut		
	evit. To	193				
			School Smith and Billy Parks	Status		
1 2 3 4 5	Traded to Buffalo for Traded to Dallas for Tsteve Manstedt	Al Cody LB	Smith and Billy Parks cowlings Smith and Billy Parks Nebraska Alvin Haymond James Ford	WFL		
6 6b				WFL		
7 8 9	(from Los Angeles for	Bob	Crum)	Cut		
10 11 12 13	Leonard Fairley Mike McCoy Traded to New Englar Traded to New Orlear STEVE TAYLOR Rickey Brown Dan Dixon Traded to Buffalo for	LB	r James Ford AUBURN Florida Boise State	INJURED Cut WFL		
15	Traded to Buffalo for BILLY JOHNSON	Lev	ert Carr WIDENER	STARTER		
16 17	Matthew Williams . Bill Hedge	RB	Florida Boise State ert Carr WIDENER N. E. Louisiana N. W. Missouri State	Cut		

	Player		School	Status
	ROBERT BRAZILE	. LB	JACKSON STATE	STARTER
1a	DON HARDEMAN EMMETT EDWARDS	RB	TEXAS A&I	STARTER
2345677a8910112314451156	Traded to Atlanta fo	r Dua		STARTER
4	Traded to Dallas for	Mike	Montgomery	
5	Traded to Oakland I	or To	mmy Maxwell	
6	Jesse O'Neal	DE	Grambling	Cut
70			Miami (Ohio) CAMERON STATE	
8.	Jerry Lawrence	DT	South Dakota State	Cut
9	Bob Bruer	TE	South Dakota State Mankato State RICE	Cut
10	JOHN SAWYER	. Kt	RICE.	SQUAD
12	Willie Miller	WR	Colorado State	Cut
13	Ricky Scales	WR	Colorado State Virginia Tech Rice	Cut
14	Jody Medford	QG	Rice	Cut
15	Jack Holmes Ken Lambert	KB	Texas Southern	Cut
17	Ken Lambert	C	TEXAS A&M	SQUAD

Round	Player	Pos.	School	Status
1	Traded to San Franc	isco fe	or Vic Washington.	
2	MIKE BARBER		LOUISIANA TECH	SQUAD*
3			t of Curley Culp trade.	
2344567	Traded to Oakland t	o com	plete Tommy Maxwell	trade
4	Steve Largent			Traded
5	Traded to Kansas Ci	to in F	Imo Wright deal	114460
6			South Dakota State	Cut
7	Traded to New Engl			Cut
7	LARRY HARRIS	T	OKLAHOMA STATE	SOLIAD#
7 8 9	BOBBY SIMON		GRAMBLING	SQUAD*
0	ART STRINGER	1.12	BALLSTATE	SQUAD*
10	Steve Kincannon		Humboldt State	Cut
11	Skip Walker		Texas A&M	Cut
11 12 13	Larry Bell	DT	E. Texas St.	
12	Danny O'Rourke		Colorado State	Cut
10		T	Colorado State	Cut
14	John Reimer		Wisconsin	Cut
10	Bobby Byars		Chency State	Cut
16	Claude Johnson		Florida A&M	Cut
17	Allen Misher	WR	LSU	Cut

			School	Status
1 2 3	Morris Towns George Reihner Traded to San Fran	T G	Missouri Penn State completing Vice Washi	SQUAD STARTER ngton trade.
За	Tim Wilson	RB	Maryland	SQUAD
3b	Jimmy Giles (Choice from Mi	TE ami ir	Maryland in Lynn Dickey trade) Alcorn State i Ken Ellis trade; Trade	Traded d to Tampa
	Bay Dart of Earl D	amph	ell deal \	
	(Choice from Oakle	and vi	Miami, Ohio a Buffalo in Emmett Ed	wards trade)
4	Traded to Kansas C	ity fo	or Elmo Wright.	Wards states
4	Warren Anderson	WR	or Elmo Wright. West Virginia St. go via Miami in Ken	SQUAD Filia trada)
5	Choice forfeited.	Die	so via miami di iteli	Ema (lauc)
6 6a	Gary Woolford David Carter	C	go via Miami in Ken Florida State Western Kentucky nd for past consideration ints for Joe Dawkins. Georgia	SQUAD
7	Traded to New Yor	k Gia	nts for Joe Dawkins	ons)
7 8	Steve Davis	WR	Georgia	Cut
Ra.	(Choice from Seatt	le in S	Steve Larget trade)	STARTER
9	Bill Currier	DB	South Carolina	STARTER
10	Harvey Hull Al Romano	LB	nts for Joe Dawkins. Georgia Steve Larget trade) Houston South Carolina Mississippi St. Pittsburgh Abilene Christian	SQUAD
12	Ove Johansson	К	Abilene Christian	Cut
			170	

		13	978	
Round	Player	Pos.	School	
1	Earl Campbell Choice from Tamp	a Bay.	U. of Texas art of Earl Campbell trade.	SQUAD
2 3 4 5 6 7 8 9 11	Gifford Nielson Mike Renfro	QB WR	Brigham Young U. Texas Christian U. Dart of Otis Taylor trade.	SQUAD SQUAD
6	Conray Rucker	TE	Southern University of Jimmy Dean trade.	SQUAD
8	James Wilson	DB	U. of Pittsburgh	SQUAD
9	Jim Mol	DE	Morningside Col. (Iowa)	SQUAD
10	Stephen Young	TE		Waived -
12	Willie Thicklen John Schuhmache		Alabama State U. U. of Southern Calif.	Cut
1.4	John Schunmache	200	U. of Southern Cant.	SQUAD

	10	17	70	
34	24	,	U	

		197	9
Round	Player	Pos.	School
1	Traded to Kansas		
	City for second		
	round choice		
2	Mike Stensrud	DE	Iowa State
2	Jesse Baker	DE	Jacksonville State
3	Kenny King	RB	Oklahoma Univ.
4	Traded to San Dieg	go	
5	Traded to Tampa Ba	ıy	
6	Daryl Hunt		
	(Choice from		
	Buffalo)	LB	Oklahoma Univ.
6	Mike Murphy	LB	Southwest Missouri
7	Tim Ries		
	(Choice from		
	Baltimore)	DB	Southwest Missouri
8	Carter Hartwig	DB	Southern California
9	Richard Ellender	WR	McNeese State Univ.
10	Choice forfeited -		
	Supplemental		
	Selection for		
	Johnnie Dirden		
11	Mike Taylor	OT	Georgia Tech
12	Wayne Wilson	RB	Shepherd College

ALL-PRO OILERS

1960

Offense: Bill Groman, WR; Rich Michael, OT; Dave Smith, FB.

Defense: None.

1961

Offense: Charles Hennigan, WR; Al Jamison, OT; George Blanda, QB; Billy Cannon, HB, Bill Groman, WR.
Defense: Don Floyd, DE; Tony Banfield, CB.

1962

Offense: Charles Hennigan, WR: Bob Talamini, OG. Defense: Don Floyd, DE: Tony Banfield, CB.

1963

Offense: Bob Talamini, OG. Defense: Freddy Glick, S.

1964

Offense: Charles Hennigan, WR; Bob Talamini, OG.

Defense: Freddy Glick, S.

1965

Offense: Willie Frazier, TE; Bob Talamini, OG.

Defense: None.

1966

Offense: Bob Talamini, OG.

Defense: None.

1967

Offense: Bob Talamini, OG; Walt Suggs, OT.

Defense: Pat Holmes, DE: Miller Farr, CB: George Webster, LB.

George Webster chosen Rookie of the Year.

1968

Offense: None.

Defense: George Webster, LB; Miller Farr, CB.

1969

Offense: None.

Defense: George Webster, LB.

1970

Offense: Alvin Reed, TE.

Defense: None.

1971

Offense: None.

Defense: Ken Houston, S.

1972

Offense: None.

Defense: Ken Houston, S.

1973

Offense: None.

Defense: Elvin Bethea, DE.

1974

Offense: None. Defense: Elvin Bethea, DE.

1975

Offense: None.

Offense: None.

Defense: Elvin Bethea, DE; Curley Culp, MG.
Robert Brazile was chosen NFL Defensive Rookie of the Year. Curley Culp was chosen NEA's NFL Defensive Play-

er of the Year.

1976

Defense: Robert Brazile, LB; Curley Culp, MG.

1977

Offense: Ken Burrough, WR; Billy Johnson, WR Defense: Robert Brazile, OLB: Curley Culp, MG

Offense: Earl Campbell, RB

Defense: Robert Brazile, OLB; Curley Culp, MG; Elvin Bethea,

OILER LEADERS BY YEARS

PASSING

							Avg	League
r Player	Att	Comp	Yards	Pet	Int	TD	Att	Rank
George Blanda	363		2413	.466	22	25	6.7	7
	362	187	3330	.517	22	36	9.2	1
George Blanda	418	197	2810		42	27	6.7	4
George Blanda				.529	25		7.0	5.
George Blanda				.519	27		6.4	3
George Blanda					30			5385988
		122			21			5
	231					9	4.8	9
	223	105		.471	16	. 7		8
				.486	21	10		8
	281	144		.512	12	7		10
		127		.470	21	7	6.3	12
					11	1	0.1	12
							5.1	11
				:567				. 0
				.477				18
								15
Dan Pastorini	319	169	1987	.530	18	13	6.2	14
Dan Pastorini	368	199	2473	54.1	17	16	6.7	8
	George Blanda Pete Beathard Pete Beathard Pete Beathard Charley Johnson Dan Pastorini	George Blanda 363 George Blanda 418 George Blanda 428 George Blanda 505 George Blanda 426 George Blanda 271 Pete Beathard 231 Pete Beathard 237 Pete Beathard 370 Charley Johnson 281 Dan Pastorini 299 Dan Pastorini 299 Dan Pastorini 342 Dan Pastorini 342 Dan Pastorini 342 Dan Pastorini 309 Dan Pastorini 309 Dan Pastorini 309 Dan Pastorini 309 Dan Pastorini 319	George Blanda 363 169 George Blanda 418 197 George Blanda 505 262 George Blanda 505 262 George Blanda 421 162 George Blanda 271 122 286 George Blanda 271 122 286 287	George Blanda 363 169 2413 George Blanda 362 187 3330 George Blanda 418 197 2810 George Blanda 423 224 3003 George Blanda 505 262 3282 George Blanda 221 186 2542 George Blanda 221 194 1114 Pete Beathard 221 194 1114 Pete Beathard 223 105 1559 Pete Beathard 370 180 2455 Charley Johnson 281 144 1652 Dan Pastorini 299 144 1711 Dan Pastorini 299 144 1711 Dan Pastorini 290 154 1482 Dan Pastorini 342 163 2053 Dan Pastorini 342 163 2053 Dan Pastorini 309 167 1785 Dan Pastorini 319 169 1987	George Blanda George Blanda de George George George de George George Blanda de George Bland	George Blanda 363 169 2413 .466 22 George Blanda 362 187 3330 .517 22 George Blanda 418 197 2810 .471 42 George Blanda 625 224 3003 .529 25 George Blanda 423 224 3003 .529 25 George Blanda 424 186 2542 .421 30 George Blanda 242 186 2542 .421 30 George Blanda 271 122 1764 .450 21 Pete Beathard 231 94 1114 .407 14 Pete Beathard 223 194 1114 .407 14 Pete Beathard 770 180 2455 .486 21 Charley Johnson 281 144 1652 .512 12 Dan Pastorini 290 154 1652 .512 12 Dan Pastorini 290 154 1482 .531 17 Dan Pastorini 290 154 1482 .531 17 Dan Pastorini 342 163 2053 .477 16 Dan Pastorini 342 163 2053 .477 16 Dan Pastorini 309 167 1785 .535 10 Dan Pastorini 319 169 1987 .530 18	George Blanda 363 169 2413 466 22 25 George Blanda 362 187 3330 517 22 36 George Blanda 418 197 2810 471 42 27 George Blanda 505 262 3282 519 27 17 George Blanda 423 224 3003 529 25 24 George Blanda 505 262 3282 519 27 17 George Blanda 442 186 2542 421 30 20 George Blanda 271 122 1764 450 21 17 Pete Beathard 231 94 1114 407 14 9 Pete Beathard 231 94 1114 407 14 9 Pete Beathard 370 180 2455 486 21 10 Charley Johnson 281 144 1652 512 12 7 Dan Pastorini 290 144 1711 482 11 7 Dan Pastorini 290 154 1482 531 17 5 Dan Pastorini 247 140 1571 567 10 10 Dan Pastorini 342 163 2053 477 16 14 Dan Pastorini 309 167 1785 535 10 10 Dan Pastorini 309 167 1785 535 10 10 Dan Pastorini 319 169 1987 530 18 13	Player

RUSHING

							League
Year	Player	TC	Yards.	Avg.	LG	TD	Rank
1960	Billy Cannon (R)	152	644	4.2	39	1	3
1961	Billy Cannon	200	948	4.7	61t	6	1
1962	Charles Tolar	244	1012	4.1	25	7	3
1963	Charles Tolar	194	659	3.4	33	6	6
1964	Sid Blanks	145	756	5.2	911	6	4
1965	Ode Burrell	130	528	4.1	63	3	9
1966	Ode Burrell	122	406	3.3	45	0	11
1967	Hoyle Granger	236	1194	5.1	67t	6	2
1968	Hoyle Granger	202	848	4.2	47	7	4
1969	Hoyle Granger	186	740	4.0	23	3	3
1970	Joe Dawkins (R)	124	517	4.2	491	2	14
1971	Robert Holmes	112	323	2.9	31	4	26
1972	Fred Willis	134	461	3.4	43	0	24
1973	Fred Willis	171	579	3.4	25	4	24 30
1974	Willie Rodgers	122	413	3.4	20	55	40 15
1975	Ronnie Coleman	175	790	4.5	461	5	15
1976	Ronnie Coleman	171	684	4.0	39	2	24
1977	Ronnie Coleman	185	660	3.6	22	5	22
1978	Earl Campbell	302	1450	4.8	811	13	1

RECEIVING

							League
Year	Player	No.	Yards.	Avg.	TD	LG	Rank
1960	Bill Groman (R)	72	1473	20.5	12	80t	2
1961	Charles Hennigan	82	1746	21.3	12	80t	6 3
1962	Charles Hennigan	54	867	16.1		75t	6
1963	Charles Hennigan	61	1051	17.2	10	83t	3
1964	Charles Hennigan	101	1561	15.5	8	53t	1
1965	Ode Burrell	55	650	11.8	4	52t	4
1966	Charles Frazier	57	1129	19.8	12	79t	4
1967	Hoyle Granger	31	300	9.6	3	43	17
1968	Alvin Reed	46	747	16.2	12 3 5 2 2	60	9
1969	Alvin Reed	51	664	13.0	2	43	4
1970	Alvin Reed	47	604	12.9	2	34	4
1971	Jim Beirne	38	550	14.5	1	27	16
1972	Fred Willis	45 57	371	6.6	1	50	7
1973	Fred Willis	36	492	6.5	2	51	35
	Ken Burrough Ken Burrough	53	1063	20.1	2 8	771	00
					7		17
1976	Ken Burrough	51	932	18.2		69	
1977	Ken Burrough	43	816	19.0	.8	85t	17
1978	Ken Burrough	47	624	13.3	2	44	12
	and the second second						

PUNT RETURNS

Year	Player	No.	Vards	Avg.	TD	LG
1960	Billy Cannon (R) Kenneth Hall (R)	6	96 72	$\frac{24.0}{12.0}$	0	51 27
1961	Billy Cannon Claude King (R)	9	70 55	7.8 6.9	0	20 23
1962	Bobby Jancik (R)	14	164	11.7	0	21
1963	Freddy Glick Bobby Jancik	19	171 145	$\frac{9.0}{11.2}$	0	22 56
1964	Bobby Janeik	14	220	15.7	1	821
1965	Bobby Jancik Freddy Glick	12	85 44	7.1 6.3	0	25 13
1966	Bobby Jancik Ode Burrell	10	62 76	6.2 9.5	0	28 29

1967	Larry Carwell (R) Zeke Moore (R)	9 5	154 82	17.1 16.4	0	54 46
1968	Larry Carwell Sid Blanks	26 22	207 179	8.0	0	32 39
1969	Jerry LeVias (R)	35	292	8.3	0	46
1970	Jerry LeVias	25	213	8.5	0	33
1971	Linzy Cole	14	107	7.6	0	31
1972	Ken Houston	25	148	5.9	0	33
1973	Alvin Haymond Jeff Severson	13 16	101 126	7.8	0	44 74
1974	Billy Johnson (R)	30	309	13.6	0	49
1975	Billy Johnson	40	612	15.3	3	831
1976	Billy Johnson	39	397	10.2	0	46
1977	Billy Johnson	35	539	15.4	2	87t
1978	Ronnie Coleman	16	142	8.9	0	32

KICKOFF RETURNS

Year	Player	No.	Yards	Avg.	TD	LG
1960	Ken Hall (R)	19	594	31.3	1	1041
1961	Billy Cannon	18	439	24.4	0	47
1962	Bobby Jancik (R)	24	726	30.3	O	61
1963	Bobby Janeik	45	1317	29.3	0	53
1964	Bobby Jancik Ode Burrell (R)	21 17	484 449	23.0 26.4	0	38 93t
1965	Bobby Jancik	18	430	23.9	0	43
1966	Bobby Janeik	34	875	25.7	0	53
1967	Zeke Moore (R) Bobby Janeik	14 16	405 349	28.9 21.8	0	92 49
1968	Zeke Moore	32	787	24.6	0.	45
1969	Jerry LeVias (R)	38	940	24.7	0	87
1970	Jerry LeVias	26	598	23.0	0	37
1971	Linzy Cole	32	834	26.1	0	45
1972	Willie Rodgers (R)	17	335	19.7	0	31
1973	Bob Gresham Alvin Haymond	27 28	723 703	$\frac{26.8}{25.1}$	0	103t
1974	Billy Johnson (R)	29	785	27.1	0	67
1975	Billy Johnson	33	798	24.2	1	811
1976	Billy Johnson	26	579	22.2	0	53
1977	Billy Johnson	25	630	25.2	1	761
1978	Johnnie Dirden	32	780	24.4	0	60

PRO BOWL OILERS

1970

Ken Houston, S. Zeke Moore, CB

1971

Elvin Bethea, DE: Ken Houston, S

1972

Hlvin Bethea, DE, Ken Houston, S

1973

Elvin Bethea, DE

1974

Elvin Bethea, DE

197

Elvin Bethea, DE; Curley Culp, MG Billy Johnson, Return Specialist Ken Burrough, WR; Dan Pastorini, QB Billy Johnson was named MVP in the Pro Bowl Game

1976

Curley Culp, MG; Robert Brazile, OLB

1977

Curley Culp, MG (Co-Captain), Ken Burrough, WR; Robert Brazile, LB; Billy Johnson, Return Specialist.

> 1978 Earl Campbell, RB; Robert Brazile, OLB; Elvin Bethea, DE; Curley Culp, MG

HOUSTON OILERS'

ALL-TIME ROSTER, 1960-78

PLAYER	POS.	SCHOOL	YEARS AS OIL	ER
Aldridge, Allen Alexander, Willie	CB CB	Prairie View Alcorn A&M	1971-72 1971-78	(2)
Allen, Dalva Allen, George Alston, Mack	DE DT TE	Houston West Texas State Maryland State	1960-61 1966-67 1973-76	(2) (2) (4) (2) (1)
Amundson, George Anderson, Billy	RB QB WR	Tulsa W. Va. State	1973-74 1967 1977	(2)
Anderson, Warren Appleton, Scott Atchason, Jack	DT	Texas-Austin Western Illinois	1964-66 1960	(1)
Atkins, Bob Autry, Hank	FS	Grambling So, Mississippi	1970-75 1969-70	(2)
Babb, Gene Baker, Johnny Baker, Ed	LB LB QB	Austin College Mississippi State Lafayette	1962-63 1963-66 1972	(2) (4) (1)
Baker, Melvin Banfield, Tony	WR.	Texas Southern Oklahoma State	1976 1960-65	(6)
Barber, Mike Barnes, Pete Bass, Glenn	LB	La. Tech Southern	1976-78 1967-68	(3) (2) (2)
Bass, Glenn Baumgartner, Steve	WR DE	East Carolina Purdue	1967-68 1977-78	(2)
Beathard, Pete Beams, Byron	QB DT	So. California Notre Dame	1967-69 1961	(3)
Beck, Braden Beirne, Jim	WR.	Stanford Purdue	1971 1968-73;75-76	(1) (1) (8)
Belotti, George Benson, Duane Bergey, Bruce	C LB DT	So. California Hamline U.C.L.A.	1960-61 1974-76 1971	(2) (3) (1)
Bethen, Elvin	DE. P	No. Carolina A&T	1968-78 1974	OIL
Beverly, David Billingsley, Ron Bingham, Gregg	DT LB	Auburn Wyoming Purdne	1971-72 1973-78	(1) (2) (6)
Bishop, Sonny Blabak, Joe	G FS	Fresno State Nebraska	1964-69 1973	
Bishop, Sonny Blahak, Joe Blanda, George Blanks, Sid	QB RB	Kentucky Texas A&I	1960-66 1964-68	(7)
Boyette, Garland	LB	Occidental Grambling	1961 1966-72	(6) (7) (5) (17) (5)
Brabham, Danny Brazile, Robert	LB	Arkansas Jackson State	1963-67 1975-78	(4)
Brezina, Bobby Broadnax, Jerry	RE TE DT	Houston Southern	1963 1974 1970-72	(1) (1) (3)
Brooks, Leo Brown, Don Burke, Ed Burrell, Ode	RB	Texas-Austin Houston Notre Dame	1960 1964	(11)
Burrell, Ode Burrough, Ken	RB WR	Mississippi State Texas Southern	1964-69	(6)
Burton, Al	DE	Bethune-Cookman Tulsa	1976 1972	(1) (1)
Butler, Jim Butler, Skip	Ki	Texas-Arlington	1972-76	(5)
Campbell, Earl Campbell, Woody	RB RB	Texas Northwestern	1978 1967-71	(1)
Cannon, Billy Carpenter, Rob	RB	Louisiana State Miami (O)	1960-63 1977-78	(2)
Carr, Levert Carrell, John	TLB	No. Central State Texas Tech	1972-73 1966	(2)
Carrington, Ed Carroll, Ronnie	TE	Virginia Sam Houston State	1969 1974-75	(2) (1) (1) (2) (1)
Carson, John Carter, David	TE	Georgia W. Kentucky	1960 1977-78	(2)
Carwell, Larry Coster, Rich	CB WR	Iowa State Jackson State	1967-68 1978	(2)
Caveness, Ron Chancelor, Ken	LB	Arkansas Houston	1966-68	(3) (1) (4)
Charles, John Cheek, Richard	SS G RB	Purdue Auburn Texas Southern	1971-74 1972 1965	31
Cheeks, B. W. Cindrich, Ralph Cline, Doug	LB	Pittsburgh Clemson	1965 1973-75 1960-66	33
Cline, Doug Cochrane, Kelly Cole, Linzy	QB WR	Miami (Fla.) Texas Christian	1972 1971	(1) (3) (7) (1)
Coleman, Ronnie Compton, Dick	RB	Alabama A&M McMurry	1974-78 1965	151
Cotney, Mark Cowlings, Al	SS	Cameron State So. California	1975 1973-74	(1) (1) (2) (1) (3)
Craig, Dobie Croyle, Phil	LB	Howard Payne California-Berk.	1964 1971-73	(1)
Culp, Curley Culpepper, Ed	DT	Arizona State Alabama	1974-78 1962-63	(2) (1)
Cunningham, Dick Currier, Bill	DB	Arkansas S. Carolina	1973 1977-78	(2)


Curry, Bill Cutsinger, Gary	C DE	Georgia Tech Oklahoma State	1973 1962-68	$\binom{1}{7}$
Darby, Al Davidson, Pete Davis, Bob Davis, Donnie Davis, Marvin Dawkins, Joe Dawson, Rhett Dean, Jimmy Dempsey, Tom Dewveall, Willard Dickey, Lynn Dirden, Johnnie Dickinson, Bo Domres, Tom Dorris, Andy	WR WR QB TE LBB WR DE KTE WR BDT DE	Florida The Citadel Virginia Southern Southern Wisconsin Florida State Texas A&M Palomar J.C. Southern Methodist Kansas State Sam Houston Miss. Southern Wisconsin N. Mexico St.	1976 1960 1967-69 1970 1974 1970:76 1972 1978 1977 1961-64 1971-75 1978 1963 1968-71 1977-78	(1) (1) (3) (1) (1) (2) (1) (1) (4) (5) (4) (2)
Douglas, John Drungo, Elbert Dukes, Mike Duncan, Brian Duniven, Tom	CB T LB RB QB	Texas Southern Tennessee State Clemson SMU Texas Tech	1969-70 1969-77 1960-63 1978	(2) (9) (4) (1) (2)
Faglin, Larry Edwards, Emmett Elkins, Lawrence Evans, Norman	CB WR WR T	S. P. Austin Kansas Baylor Texas Christian	1973 1975 1965-68 1965	(1) (1) (1) (1)
Fairley, Leonard Fair, Miller Faulkner, Staley Fanning, Stan Fanucci, Mike Ferguson, Gene Fisher, Ed Flovd. Don Foote, James Foster, Eddie Fowler, derry Frazier, Charles Frazier, Wallie Frecton, Solomon Frey, Dick Fritsch, Toni Frongillo, John Funchess, Tom	S CB T DE T G DE B WR G R CT G G K CT	Texas-Austri Idaho Arizona State Norfolk State Arizona State Texas Christian Delaware Valley Houston N. W. Louistana Texas Southern	1974 1967-69 1964 1964 1973 1971-72 1974-78 1960-68 1974-76 1977-78 1962-68 1965 1965 1967-74 1961 1961 1961 1961 1961 1961 1961 196	(1) (3) (1) (1) (1) (2) (5) (9) (2) (1) (7) (1) (4) (3) (1) (2) (5) (3)
Garrison, Gary Gerela, Rox Germany, Willie Giles, Jimmy Glick, Freddy Goode, Tom Goodman, Brian Gordon, Bobby Granger, Hoyle Grant, Wes Graves, Gary Green, Dave Gresham, Boh Groman, Bill Grunoisen, Sam- Guy, Buzz Gudry, Paul Guzik, John	WR KSSTES CG FRBT FRBRDGDF BRWC GLBB	C,C,L,A, Howard Payne Miami (Fla.) Ohio West Virginia Heidelberg	1977 1969-70 1975 1977 1961-66 1962-65 1973-74 1960 1973 1973 1970 1960 1973 1973 1960 1973 1973-74 60-62:66 1973 1961	(1) (2) (1) (6) (4) (2) (1) (1) (1) (2) (3) (1) (1) (1)
Hadi, John Haik, Mac Hall, Ken Hardeman, Don Harris, Larry Harvey, Claude Harvey, Jim Havig, Dennis Hawkins, Nat Hayes, Jim Hayman, Conway Havmond, Alvin Helluin, Jerry Hennigan, Charles Herchman, Bill Hicks, W. K. Highsmith, Walter Hines, Glen Ray Hinton, Eddie Hodgin, Fred Hodgin, Fred Hodgin, Fred Hodgin, Lenry Holmes, Pat Holmes, Robert	QBRRBB RB G R G WD G S DWD CB TTWC RBBEB RBEB BRBEB	Kansas Mississippi Texas A&M Texas A&M Texas A&I Oklahoma State Prairie View Mississippi Colorado Nevada-Las Vegas Jackson State Delaware Southern Tulane N. W. Labusana Texas Tech Toxas Southern Plorida A&M Arkansas Oklahoma Pittsburgh Baylor Bishop College Texas Tech Southern	1976-77 1968-71 1969-61 1975-77 1978 1970-71 1975 1975 1975-78 1973 1960-66 1960-66 1964-69 1973-78 1973-78 1964-69 1974-75 1964-70 1973-78 1964-70 1974-75 1964-70 1973-78	(2) (4) (2) (3) (1) (1) (1) (2) (4) (1) (7) (6) (1) (7) (1) (7) (2)

Hopkins, Andy Hopkins, Rov Houston, Ken Humphrey, Buddy Hunt, Calvin Hunt, Kevin Husmann, Ed	RB RB SS QB C T DT	S. F. Austin Texas Southern Prairie View Baylor Baylor Doane (Nob.) Nebraska	1971 1967-71 1967-72 1966 1972-73 1973-77 1961-65	(1) (5) (6) (1) (2) (5)
Jackson, Bob Jacobs, Ray Jamison, Al Janison, Al Jancik, Bobby Jaquess, Pete Jenkins, Al Johnson, Berny Johnson, Billy Johnson, Charley Johnson, John H. Johnson, Rich Johnson, Rich Johnson, Rich Johnson, Mark Joiner, Charlie Jolley, Lewis Jones, Gene Jones, Gene Jones, Spike Jones, Willie	RB DT TS.CB S FS CB WRB CBR RB CBR CBR CBR CBR CBR CBR CBR CB	J. C. Smith Widener New Mexico State Arizona State Illinois Northwestern Grambling North Carolina Rice J. C. Smith Georgia	1964 1963 - 62 1960-62 1962-67 1964-65 1973 - 69 1972-78 1970-73 1974-78 1970-71 1966 1969 1969-72 1972-73 1961 1972-73 1961 1973-74 1970	(1) (3) (6) (2) (1) (3) (7) (4) (5) (1) (1) (4) (4) (2) (1) (1)
Kelly, Bob Kendall. Chuck Kennard, Ken Kerbow, Randy Kinderman, Keith Kiner, Steve King, Claude Kinney, George Kirk, Ernest Klotz, Jack Knoff, Kurt	DT S MG WR RB LB RB DE DE T DB	U.C.L.A. Angelo State Rice	1961-63 1960 1977-78 1963-64 1963 1963 1961 1965 1977 1964	(3) (1) (2) (2) (1) (5) (1) (1) (1) (1) (2)
Ladd, Ernie Lanphear, Dan Laraway, Jack Lee, Jacky Ledbetter, Monte LeWiss, Jerry Lewis, Jess Lewis, Richard Little, John Lou, Ron Lumpkin, Ron	DT DE LB WR WR LB MG CB	Grambling Wisconsin Pordue Cincinnati N. W. Louisiana Utah State Southern Methodist Oregon State Portland State Oklahoma State Arizona State Arizona State	1966-67 1960/62 1961 1960-63/66-67 1967-69 1969-70 1970 1970 1972-73:76 1972-73:76	(2) (2) (1) (6) (1) (2) (1) (2) (1) (2) (1) (2) (1) (2) (1) (1) (2) (1) (2) (1) (1) (2) (1) (1) (1) (1) (1) (1) (1) (1) (1) (1
Majors, Joe Maple, Bobby Marcontell, Ed Marshall, Rich Matuszak, John Mauek, Carl Mawell, Tommy Mayes, Ben Mayor, Ron McCanless, Jim McConnell, Brian McDaniel, Wahoo McDole, Ron McFadin, Bud McLeod, Bob McNeil, Clifton Mcredith, Dudley Merkens, Guido Meyer, John Michael, Rich Miller, Bill Miller, Bill Miller, Ralph Mistead, Charles Mitchell, Leroy Montgomery, Mike Moore, Zeke Morris, Dennit Morrison, Ron Moseley, Mark Murdock, Guy Musgrove, Spain	DB CGDTT GMBBLDETERT DT GMBBLDETERT DT GMBBLT DT GMBBLT CWBBLT CWBBLT CWCLT	Florida State Baylor Lamar Tech S. F. Austin Tampa Southern Illinois Texas A&M Drake Morgan State	1960 1965-70 1967-68 1973 1967-78 1974 1969 1973 1960 1974 1973 1960 1974 1973 1960 1964-65 1961-65 1973 1966-67 1966-67 1966-67 1960-61 1969-70 1972-73 1960-61 1969-70 1971-72 1972 1972	(1) (6) (12) (1) (1) (1) (1) (1) (1) (1) (1) (1) (1
Naponic, Bob Nelson, Benny Nery, Ron Nicholson, Oliver Nielsen, Gifford Nix, Kent Norton, Jim	QB DE LB QB QB SS	Illinois Alabama Kansas State Texas Southern Brigham Young Texas Christian Idaho	1970 1964 1963 1975 1978 1972 1960-68	(1) (1) (1) (1) (9)
Odom, Sammy	LB	N. W. Louisiana	1964	(1)

Allerent Born	2.6	Park Vision Street	1071	314
Olerich, Dave Onesti, Larry Owens, Joe	LB LB DE	San Francisco Northwestern Alcorn State	1971 1962-65 1976	(1) (4) (1)
Parker, Willie Parks, Billy Parks, Dave Parks, Dave Parsish, Bernie Parsiely, Cliff Pastorini, Dan Perkins, Willis Perlo, Phil Pitts, Hugh Pritchard, Ron Poole, Bob Poole, Larry Post, Dickie	OT WR WR CB P QB S G G C LB TE RB RR	Arkansas AM&N Cal. StLong Beach Texas Tech Florida Oklahoma State Santa Chara Houston Texas Southern Maryland Texas Christian Arizona State Clemson Kent State Houston	1967-70 1973-75 1973 1966 1977-78 1971-78 1969-70 1961/63 1960 1969-72 1969-72 1966-67 1978	(4) (3) (1) (1) (2) (8) (2) (2) (1) (1) (4) (2) (1)
Queen, Jeff Quinn, Steve	C	Morgan State Notre Dame	1974 1968	{I}
Reed, Alvin Revd, Leo Regner, Tom Reihner, George Reinfeldt, Mike Renfro, Mike Rhome, Jerry Rice, Andy Rice, Floyd Rice, George Richardson, Mike Richardson, Mike Richardson, Mike Richardson, Bob Roberts, Guy Robertson, Bob Robinson, Paul Rodgers, Willie Rossovich, Tim Rucker, Conrad Rudolph, Council Rushing, Marion	TE GG GS WRBDT LB DT LB TRB LB TE BLB TE LB	Prairie View Colorado State Notre Dame Penn, State Wisconsin-Milw. TCU Tulsa Texas Southern Alcorn A&M Louisiana State Southern Methodist Houston Maryland Illinois Arizona Kentucky State Southern California Southern Kentucky State Southern Kentucky State Southern Illinois	1967-72 1961 1967-72 1977-78 1976-78 1976 1971-73 1966-70 1969-71 1964 1972-75 1968 1972-75 1972-75 1976-1978 1972-75 1978	(6) (1) (6) (2) (3) (1) (1) (3) (5) (3) (1) (4) (1) (2) (1) (1) (1)
Sampson, Greg. Saul, Ron Sawyer, John Schmidt, Bob Schuhmacher, John Severson, Jeff Shirkey, George Simerson, John Simonsen, Todd Sledge, Leroy Smiley, Tom Smith, Bob Smith, Bob Smith, Dave Smith, Dave Smith, Dave Smith, Dave Smith, Sid Smith, Tody Sowells, Rich Spence, Julian Spikes, Jack Stemrick, Greg Stith, Carel Stoepel, Terry Stone, Donnie Stotter, Rich Strahan, Arthur Stringer, Art Sturm, Jerry Suci, Bob Suggs, Walt Sutton, Mickey Swatland, Dick	TOTCOSDG TRESCREWCODDSREDTREBEBCSTSG	Stanford Michigan State So. Mississippi Minnesota USC Cal. StLong Beach S. F. Austin Purdue South Dakota State Bakersfield JC Lamar Tech Miami (Ohio) Michigan State Ripon Indiana-Pa. So. California So. California So. California Alcore St. Huston-Tillotson Texas Christian Colorado State Nebraska Tulsa Arkansas Houston Texas Southern Ball State Illinois Michigan State Mississippi State Auburn Notre Dame	1972-78 1970-75 1975-76 1961-63 1978 1973-74 1960-61 1960 1976 1970 1968 1975-76 1960-64 1972 1974 1973-76 1974 1973-76 1975-78 1976-69 1976 1968 1970-79 1968-70 1968-70 1968-70 1968-71 1962-71 1966 1968-71	(F) (1) (1) (1) (1) (1) (1) (1) (1) (1) (1
Talamini, Bob Taylor, Altie Taylor, Lionel Thomas, Bill Thomas, Earl Thomas, Lee Thompson, Ted Tillemar, Mike Tobin, Bill Tolar, Charles Tolbert, Jim Towns, Morris Trammell, Allen Trask, Orville Trull, Don	G RB WR RB WR DE LB DT RB RB CB T S	Kentucky Utah State N. Mex. Highlands Boston College Houston Jackson State Southern Methodist Montana Missouri N. W. Louisiana Lincoln Missouri Florida Rice Baylor	1968 1960-67 1976 1976 1975 1975 1975-78 1971-72 1963 1960-66 1972 1977-78 1966 1966-61 1964-69	(1) (8) (1) (2) (1) (1) (1) (1) (2) (1) (2) (1) (2) (6)

Underwood, Olen	LB	Texas-Austin	1966-70	(5)
Vanoy, Vernon Viltz, Theo Voight, Mike	DT CB RB	So. California	1973 1966 1977	(1) (1)
Wainscott, Lloyd Walker, Wayne Wallner, Fred Walsh, Ward Walton, Sam	LB Ki G RB T	Texas-Austin N. W. Louisiana Notre Dame Colorado East Texas State	1969-70 1968 1960 1971-72 1971	(2) (1) (1) (2) (1)
Washington, Ted Washington, Vie Watson, Ed Webster, George Wegener, Bucky Weger, Mike Weir, Sammy Wells, Robert Wells, Terence Wharton, Hogan White, Jim White, John Whittington, C. L. Wilkerson, Doug Williams, Maxie Williams, Sam Willis, Fred Wilson, J. C.	LB RBBLLBT SWTRG BEEFFGG CB BBBBBBBBBBBBBBBBBBBBBBBBBBBBBBBB	Mississippi Valley Wyoming Grambling Michigan State Missouri Bowling Green Arkansas State J. C. Smith So, Mississippi Houston Ohio State Colorado State Texas Southern Prairie View Prairie View N. Carolina Central Southeast Louisiana New Mexico High. Boston College Pittsburgh	1976 1972-77 1978	(6) (1) (1) (2) (2) (1) (1) (1) (2) (3) (4) (1) (1) (1) (6)
Wilson, Tim Wisener, Gary Witcher, Albert Wittenborn, John Woods, Glenn Woods, Robert Wright, Elmo Wyatt, Alvin	CB S G DT WR WR CB	Maryland Baylor Baylor Southeast Missouri Prairie View Grambling Houston Southern	1977-78 1961 1960 1964-68 1969 1978 1975 1975	(1) (5) (1) (1) (1) (1)
Yeats, James Young, Bob Young, James	TE G DE	Florida Howard Payne Texas Southern	1960 1971 1977-78	(1) (1) (2)
Zaeske, Paul	WR	North Park College	1969-70	(2)

PLAYER MUST HAVE BEEN ACTIVE FOR THREE GAMES TO QUALIFY.



HOUSTON OILER INDIVIDUAL RECORDS

SERVICE

MOST CONSECUTIVE OILER GAMES PLAYED

135 - Elvin Bethea, 1968-77.

130 — Jim Norton, 1960 - 68 (including playoffs), 130 — Walt Suggs, 1962 - 71 (including playoffs).

SCORING

MOST POINTS - CAREER

596 — George Blanda, 1960 - 66 (4-td, 299-pat, 91-fg). 306 — Charles Hennigan, 1960 - 66 (51-td). 332 — Skip Butler, 1972-77 (70 FG-122 pat)

MOST POINTS - SEASON

115 — George Blanda, 1960 (4-td., 46-pat, 45-fg), 112 — George Blanda, 1961 (64-pat, 16-fg), 108 — Bill Groman, 1961 (18-td).

MOST POINTS - ROOKIE SEASON

86 - Roy Gerela, 1969 (29-pat, 19-fg).

78 - Earl Campbell, 1978 (13-td)

72 - Bill Groman, 1960 (12-td).

MOST POINTS - GAME

30 -

Billy Cannon vs New York Titans, 12/10/61 (5-td), George Blanda vs Los Angeles Chargers, 9/18/60 (3-td, 2-pat, 1-fg).

MOST CONSECUTIVE GAMES SCORING

- George Blanda, 1960 - 63.

TOUCHDOWNS

MOST TOUCHDOWNS - CAREER

51 — Charles Hennigan, 1960 - 66 (51-p). 35 — Billy Cannon, 1960 - 63 (14-r, 20-p, 1-re).

MOST TOUCHDOWNS - SEASON

18 - Bill Groman, 1961 (1-r, 17-p).

15 - Billy Cannon, 1961 (6-r, 9-p). 13 - Billy Cannon, 1962 (7-r. 6-p).

13 - Earl Campbell, 1978 (13td).

MOST TOUCHDOWNS - ROOKIE SEASON

13 — Earl Campbell, 1978 (13-r)

12 - Bill Groman, 1960 (12-p).

7 - Dave Smith, 1960 (5-r, 2-p).

7 - Billy Cannon, 1960 (1-r, 5-p, 1-re).

MOST TOUCHDOWNS - GAME

5 - Billy Cannon vs New York Titans, 12/10/61 (3-r, 2-p).

MOST CONSECUTIVE GAMES SCORING TOUCHDOWNS

8 - Bill Groman, 1961. 5 - Hoyle Granger, 1967.

POINTS AFTER TOUCHDOWN

MOST POINTS AFTER TOUCHDOWN ATTEMPTED - CAREER

304 — George Blanda, 1960 - 66. 128 -- Skip Butler, 1972-77.

MOST POINTS AFTER TOUCHDOWN ATTEMPTED - SEASON

65 — George Blanda, 1961 49 — George Blanda, 1962

MOST POINTS AFTER TOUCHDOWN ATTEMPTED - GAME

8 — George Blanda vs Denver, 11/5/61.

MOST POINTS AFTER TOUCHDOWN — CA - CAREER

299 — George Blanda, 1960 - 66. 122 — Skip Butler, 1972-77.

MOST POINTS AFTER TOUCHDOWN - SEASON

64 — George Blanda, 1961. 48 — George Blanda, 1962.

MOST POINTS AFTER TOUCHDOWN - GAME

7 - George Blanda vs Denver, 11/5/61.
 6 - George Blanda vs New York Titans, 10/23/60.

MOST CONSECUTIVE POINTS AFTER TOUCHDOWN

/5 - Skip Butler, 1972-76.

64 – George Blanda, 1961 - 62 63 – George Blanda, 1960 - 61

FIELD GOALS

MOST FIELD GOALS ATTEMPTED - CAREER

189 — George Blanda, 1960 - 66. 121 — Skip Butler, 1972-77. MOST FIELD GOALS ATTEMPTED — SEASON

40 — Roy Gerela, 1969. 34 — George Blanda, 1960.

MOST FIELD GOALS ATTEMPTED- GAME

6 - Skip Butler vs Cleveland, 10/12/75. 5 - Wayne Walker vs Buffalo, 10/27/68. 5 - Roy'Gerela vs Miami, 9/28/69.

MOST FIELD GOALS - CAREER

91 - George Blanda, 1960 - 66. 70 - Skip Butler, 1972-76 MOST FIELD GOALS - SEASON

19 — Roy Gerela, 1969 18 — Roy Gerela, 1970 18 — Skip Butler, 1975

MOST FIELD GOALS - GAME

5 - Roy Gerela vs Miami, 9/28/69.
 4 - Skip Butler vs Los Angeles Rams, 1.
 4 - Skip Butler vs Cleveland, 10/12/75.

MOST CONSECUTIVE GAMES, FIELD GOALS

10 - George Blanda, 1964 - 65. 10 - George Blanda, 1966.

LUNGEST FIELD GOAL

55 — George Blanda vs San Diego, 12/3/61.
54 — George Blanda vs Oakland, 11/12/62.
54 — Skip Butler vs Buffalo, 9/19/76.

RUSHING

MOST ATTEMPTS - CAREER

907 - Charles Tolar, 1960 - 66. 732 - Hoyle Granger, 1966 - 70.

MOST ATTEMPTS -- SEASON 302 - Earl Campbell, 1978

MOST ATTEMPTS - GAME

29 — Charles Tolar vs New York Titans, 12/15/62. 28 — Charles Tolar vs Oakland, 11/11/62. 27 — Hoyle Granger vs San Diego, 12/16/67. 27 — Don Hardeman vs San Diego, 9/28/75.

MOST VARDS GAINED - CAREER

3339 - Hoyle Granger, 1966 - 70. 3277 - Charles Tolar, 1960 - 66.

MOST YARDS GAINED -1450 - Earl Campbell, 1978

MOST YARDS GAINED - GAME

216 - Billy Cannon vs New York Titans, 12/10/61 (25-att).

199 - Earl Cumpbell vs Miami 11/20/78

MOST GAMES, 100 YARDS OR MORE RUSHING - CAREER'

7 — Hoyle Granger, 1966-70
 7 — Earl Campbell, 1978

MOST GAMES 100 YARDS OR MORE RUSHING - SEASON

7 – Hoyle Granger, 1967. 5 – Charles Tolar, 1962.

LONGEST RUN FROM SCRIMMAGE

91 - TD, Sid Blanks vs New York Jets 12/13/64.

81 - Earl Campbell vs Miami 11/20/78

MOST YARDS RUSHING - ROOKIE SEASON

1450 - Earl Campbell, 1978 756 - Sid Blanks, 1964

652 - Rob Carpenter, 1977.

648 - Don Hardeman, 1975.

644 - Billy Cannon, 1960.

643 - Dave Smith, 1960.

AVERAGE GAIN RUSHING

HIGHEST AVERAGE GAIN - CAREER (100 attempts per season)

4.5 - Hoyle Granger, 1966 - 70 (732-3339), 4.2 - Joe Dawkins, 1970 (124-517), 4.1 - Billy Cannon, 1960 -63 (512-2111).

HIGHEST AVERAGE GAIN - SEASON (100 attempts)

5.2 - Sid Blanks, 1964 (145-756). 5.0 - Hoyle Granger, 1967 (237-1194).

HIGHEST AVERAGE GAIN - GAME (10 attempts) 10.7 - Billy Cannon vs Denver, 11/5/61 (11-118),

TOUCHDOWNS RUSHING

MOST TOUCHDOWNS RUSHING - CAREER

20 - Charles Tolar, 1960 - 66, 18 - Hoyle Granger, 1966 - 70.

MOST TOUCHDOWNS RUSHING - SEASON

13 - Earl Campbell, 1978

MOST TOUCHDOWNS RUSHING - GAME

4 - Earl Campbell, 11/20/78

MOST CONSECUTIVE GAMES SCORING RUSHING TOUCHDOWNS

3 - Robert Holmes, 1971.

3 — Willie Rodgers, 1974.

3 - Ronnie Coleman, 1977.

3 - Earl Campbell, 1978.

PASSING

MOST PASSES ATTEMPTED - CAREER

2784 — George Blanda, 1960 - 66 (1347 completions). 2075 — Dan Pastorini, 1971-77 (1064 completions)

MOST PASSES COMPLETED -SEASON

262 - George Blanda, 1962 (505 attempts).

199 - Dan Pastorini (368 attempts).

MOST PASSES ATTEMPTED - GAME

68 — George Blanda vs Buffalo, 11/1/64 (37 completions).
60 — George Blanda vs Oakland, 11/7/65.

COMPLETIONS

MOST PASSES COMPLETED - CAREER

1347 — George Blanda, 1960 - 66 (2784 attempts). 1064 — Dan Pastorini, 1971-77, (1064 attempts)

MOST PASSES COMPLETED - SEASON

262 - George Blanda, 1962 (505 attempts).

- Dan Pastorini (368 attempts)

180 - Pete Beathard, 1969 (370 attempts). MOST PASSES COMPLETED - GAME

George Blanda vs Buffalo, 11/1/64 (68 attempts). George Blanda vs Los Angeles Chargers, 11/13/60 (55 attempts).

PASSING YARDAGE

MOST YARDS GAINED - CAREER

19149 — George Blanda, 1960 - 66. 12,283 — Dan Pastorini, 1971-77.

MOST YARDS GAINED — SEASON

3330 - George Blanda, 1961.

2473 - Dan Pastorini, 1978

MOST YARDS GAINED - GAME

464 — George Blanda vs Buffalo, 10/29/61 (32-18). 457 — Jacky Lee vs Boston, 10/13/61 (41-27).

LONGEST PASS COMPLETION

12/5/60.

98 – TD, Jacky Lee to Willard Dewveall vs San Diego, 11/25/62. 95 – TD, George Blanda to Dick Compton vs Buffalo, 12 92 – TD, Jacky Lee to Bill Groman vs Denver, 11/20/60.

TOUCHDOWN PASSES

MOST TOUCHDOWN PASSES - CAREER

165 — George Blanda, 1960-66.
 82 — Dan Pastorini, 1971-78.

MOST TOUCHDOWN PASSES - SEASON

36 — George Blanda, 1961. 27 — George Blanda, 1962. 24 — George Blanda, 1960 & 1963. MOST TOUCHDOWN PASSES — GAME

7 — George Blanda vs New York Titans, 11/19/61 6 — George Blanda vs New York Titans, 10/14/62

MOST CONSECUTIVE GAMES TOUCHDOWN PASSES

14 - George Blanda, 1964 - 65.

PASSES HAD INTERCEPTED

MOST PASSES HAD INTERCEPTED - CAREER

189 - George Blanda, 1960-66.

121 — Dan Pastorini, 1971-78.

MOST PASSES HAD INTERCEPTED - SEASON 42 -George Blanda, 1962.

MOST PASSES HAD INTERCEPTED - GAME

6 - George Blanda vs Buffalo, 9/9/62. 6 - George Blanda vs Denver, 11/14/65.

PASS RECEPTIONS

MOST PASS RECEPTIONS — CAREER

410 - Charles Hennigan, 1960-66.

337 - Ken Burrough, 1971-78.

MOST PASS RECEPTIONS - SEASON

101 — Charles Hennigan, 1964 (1,561 yards). 82 — Charles Hennigan, 1961 (1,746 yards).

MOST PASS RECEPTIONS - GAME

13 — Charles Hennigan vs Boston, 10/13/61 (272 yards). 12 — Sid Blanks vs San Diego, 9/12/64 (131 yards). 12 — Charles Hennigan vs Buffalo, 11/1/64 (160 yards). 12 — Charles Hennigan vs Boston, 11/29/64 (183 yards).

MOST CONSECUTIVE GAMES MAKING PASS RECEPTION

YARDS RECEIVING

MOST YARDS GAINED - CAREER

6823 - Charles Hennigan, 1960-66.

52 - Ken Burrough, 1971-77.

5592 - Ken Burrough, 1971-78.

MOST YARDS GAINED - SEASON

1746 — Charles Hennigan, 1961 (82 receptions). 1546 — Charles Hennigan, 1964 (101 receptions).

MOST YARDS GAINED - GAME

272 — Charles Hennigan vs Boston, 10/13/61 (13 receptions).
232 — Charles Hennigan vs Buffalo, 10/29/61 (9 receptions).

LONGEST PASS RECEPTION

98 — TD, Willard Dewveall (Jacky Lee) vs San Diego, 11/25/65 95 — TD, Dick Compton (George Blanda) vs Buffalo, 12/5/65, 92 — TD, Bill Groman (Jacky Lee) vs Denver, 11/20/60.

AVERAGE GAIN RECEIVING

HIGHEST AVERAGE GAIN - SEASON (35 receptions)

23.5 — Bill Groman, 1961 (50 receptions). 21.3 — Charles Hennigan, 1961 (82 receptions).

TOUCHDOWNS RECEIVING

MOST TOUCHDOWN PASSES -CAREER

51 - Charles Hennigan, 1960-66.

36 — Ken Burrough, 1971-78.

MOST TOUCHDOWN PASSES - SEASON

17 - Bill Groman, 1961.

MOST TOUCHDOWN PASSES - GAME

3 — Bill Groman vs New York Titans, 10/23/60.
3 — Bill Groman vs New York Titans, 11/19/61.
3 — Bill Groman vs New York Titans, 11/19/61.
3 — Charles Hennigan vs San Diego, 12/5/61.
3 — Charles Hennigan vs Buffalo, 9/28/63.
3 — Willie Frazier vs New York Jets, 9/12/65.
3 — Charles Frazier vs Denver, 9/3/66.
3 — Charles Frazier vs Denver, 10/2/66.
3 — Mack Alston vs Cleveland, 10/12/75.

MOST CONSECUTIVE GAMES CATCHING TOUCHDOWN PASS

8 — Bill Groman, 1961, 5 — Ken Burrough, 1977.

INTERCEPTIONS BY

MOST INTERCEPTIONS BY - CAREER

45 - Jim Norton, 1960 - 68.

MOST INTERCEPTIONS BY - SEASON

12 - Freddy Glick, 1963. 10 - Miller Farr, 1967.

MOST INTERCEPTIONS BY - GAME

- Jim Norton vs Denver, 12/2/62. W. K. Hicks vs Buffalo, 10/31/65. Miller Farr vs New York Jets, 10/15/67. Ken Houston vs Pittsburgh, 10/24/71. Willie Alexander vs Oakland, 11/14/71.

MOST CONSECUTIVE GAMES PASSES INTERCEPTED BY

- 5 Pete Jaquess, 1964. 4 Freddy Glick, 1963. 4 Jim Norton, 1967. 4 Miller Farr, 1967.

INTERCEPTION YARDAGE

MOST YARDS GAINED - CAREER

- 650 Ken Houston, 1967 71 (25 interceptions). 592 Jim Norton, 1960 68 (45 interceptions).
- MOST YARDS GAINED SEASON

 - 264 Miller Farr, 1967 (10 interceptions). 220 Ken Houston, 1971 (9 interceptions). 180 Freddy Glick, 1963 (12 interceptions).

MOST YARDS GAINED - GAME

- 128 Miller Farr vs New York Jets, 10/15/67 (3 interceptions). 98 Pete Jaquess vs Oakland, 9/19/64 (1 interception). 95 Willie Alexander, 10/25/77 (1 interception).

LONGEST GAIN

- 98 TD, Pete Jaquess vs Oakland, 9/19/64, 95 TD, Willie Alexander vs Green Bay, 10/25/77, 90 TD, Mark Johnston vs Kansas City, 10/27/63, 78 Ken Houston vs Kansas City, 9/9/67, TOUCHDOWNS ON INTERCEPTIONS

MOST TOUCHDOWNS - CAREER

- 9 Ken Houston, 1967 71. 5 Miller Farr, 1967 69.
- MOST TOUCHDOWNS SEASON

 - Ken Houston, 1971. Miller Farr, 1967. Ken Houston, 1967. Ken Houston, 1968. Miller Farr, 1968.

MOST TOUCHDOWNS - GAME

- Miller Farr vs Buffalo, 12/7/68, - Ken Houston vs San Diego, 12/19/71,

PUNTING

MOST PUNTS - CAREER

519 - Jim Norton, 1960 - 68.

MOST PUNTS - SEASON

84 - Jim Norton, 1965. 84 - Spike Jones, 1970.

MOST PUNTS - GAME

- 10 Jim Norton vs Buffafo, 10/20/63.
 10 Dan Pastorini vs New Orleans 10/3/76
 10 Dan Pastorini vs Pittsburgh, 10/15/72.

LONGEST PUNT

- 79 Jim Norton vs Kansas City, 11/22/64
- 74 Dan Pastorini vs Cincinnati, 10/24/76.
 73 Spike Jones vs Kansas City, 11/8/70.

AVERAGE YARDS PUNTING

HIGHEST PUNTING AVERAGE - CAREER

- 42.4 Spike Jones, 1970 (84 punts), 42.3 Jim Norton, 1960 68 (519 punts). HIGHEST PUNTING AVERAGE SEASON
 - 44.2 Jim Norton, 1965 (84 punts).

PUNT RETURNS

MOST PUNT RETURNS - CAREER

151 — Billy Johnson, 1974-78.

MOST PUNT RETURNS - SEASON

40 — Billy Johnson, 1975. 39 — Billy Johnson, 1976. MOST PUNT RETURNS — GAME

- 7 Billy Johnson vs Tampa Bay, 9/12/76. 6 Larry Carwell vs Buffalo, 10/27/68. 6 Jerry LeVias vs Denver, 11/16/69. 6 Billy Johnson vs Cincinnati, 10/5/75. 6 Billy Johnson vs New York Jets, 9/18/77.

YARDS RETURNING PUNTS

MOST VARDS GAINED - CAREER

1961 - Billy Johnson, 1974-77 (143 returns).

MOST YARDS GAINED - SEASON

- 612 Billy Johnson, 1975 (40 returns), 539 Billy Johnson, 1977 (35 returns).

MOST YARDS GAINED - GAME

 Billy Johnson vs Cincinnati, 10/5/75
 Billy Johnson vs Cleveland, 9/22/74 104

103 — Billy Johnson vs New York Jets. 9/18/77.

LONGEST PUNT RETURNS

87 — Billy Johnson vs Cleveland, 10/16/77.
83 — TD, Billy Johnson vs Miami, 11/16/75.

TOUCHDOWNS RETURNING PUNTS

MOST TOUCHDOWNS - CAREER

5-Billy Johnson, 1974 - 77.

MOST TOUCHDOWNS - SEASON

3 - Billy Johnson, 1975,

MOST TOUCHDOWNS - GAME

I — Bobby Jancik vs Denver, 12/20/64.
I — Billy Johnson vs Cincinnati, 10/5/75 (63).
I — Billy Johnson vs Detroit, 10/26/75 (52).
I — Billy Johnson vs Miami, 11/16/75 (83).
I — Ronnie Coleman vs Cincinnati, 10/24/76. (69)

1 - Billy Johnson vs Cleveland, 10/16/77 (87).
1 - Billy Johnson vs Cleveland, 12/11/77 (72).

KICKOFF RETURNS

MOST KICKOFF RETURNS - CAREER

158 - Bobby Jancik, 1962 - 67. 113 - Billy Johnson, 1974-77.

MOST KICKOFF RETURNS -- SEASON

45 - Bobby Jancik, 1963.

MOST KICKOFF RETURNS - GAME

8 — Bobby Jancik vs Boston, 12/8/63 (221 yards).
 8 — Bobby Jancik vs Oakland, 12/22/63 (240 yards).

YARDAGE RETURNING KICKOFFS

MOST YARDS GAINED - CAREER

4181 - Bobby Jancik, 1962-67.

2865 - Billy Johnson, 1974-78.

MOST YARDS GAINED - SEASON

1317 - Bobby Janeik, 1963.

MOST YARDS GAINED - GAME

240 — Bobby Jancik vs Oakland, 12/22/63 (8 returns).
221 — Bobby Jancik vs Boston, 12/8/63 (8 returns).

LONGEST KICKOFF RETURN

104 - TD, Ken Hall vs New York Titans, 10/23/60, 103 - TD, Bob Gresham vs Cincinnati, 9/23/73, 93 - TD, Ode Burrell vs Boston, 11/1/73.

AVERAGE YARDAGE RETURNING KICKOFFS

HIGHEST AVERAGE - CAREER (75 returns)

26.4 - Bobby Janeik, 1962 - 67 (158-4181).

HIGHEST AVERAGE - SEASON (15 returns)

31.2 Ken Hall, 1960 (19-594).

TOUCHDOWNS RETURNING KICKOFFS

MOST TOUCHDOWNS - CAREER

2 — Billy Johnson, 1974-77.
 1 — Ken Hall, 1960.
 1 — Billy Cannon, 1960.

1 - Billy Cannon, 1960, 1 - Ode Burrell, 1964, 1 - Zeke Moore, 1967, 1 - Bob Gresham, 1973.

MOST TOUCHDOWNS - SEASON

SAME AS ABOVE

MOST TOUCHDOWNS - GAME

OCCHOWNS - GARE

- Ken Hall vs New York Titans, 10/23/60 (104 yards),
- Billy Cannon vs Boston, 11/25/60 (88 yards),
- Ode Burrell vs Boston, 11/6/64 (93 yards),
- Zeke Moore vs Kansas City, 10/22/67 (92 yards),
- Bob Gresham vs Cincinnati, 9/23/73 (103 yards),
- Billy Johnson vs Cleveland, 10/12/75 (81 yards),
- Billy Johnson vs Chicago, 11/6/77 (75 yards),

HOUSTON OILER TEAM RECORDS - OFFENSE GAMES

MOST GAMES WON (Regular Season)

11 - 1962

10 - 1960

10 - 1961

10 - 197510 --1978

MOST CONSECUTIVE GAMES WITHOUT DEFEAT (Regular Season)

10 - 1961 - 62

MOST CONSECUTIVE VICTORIES (All Games)

-1961 - 62

SCORING

MOST POINTS - SEASON

513 - 1961 (523 including playoffs),

MOST POINTS - GAME

56 - vs New York Titans, 10/14/62. 55 - vs Oakland, 9/9/61, 55 - vs Denver, 11/5/61.

NUMBER OF TIES - ALL-TIME

6 - vs Boston, 10/13/61 (31 - 31), - vs New York dets, 10/15/67 (28 - 28), - vs Cineinnati, 11/9/69 (31 - 31), - vs Denver, 11/16/69 (20 - 20), - vs San Diego, 10/25/70 (31 - 31), - vs New Orleans, 10/3/71 (13 - 13).

NUMBER OF SHUTOUTS BY OILERS

8 — vs Oakland, 9/9/61 (55 - 0),
— vs Oakland, 9/10/66 (31 - 0),
— vs New York Jets, 10/16/66 (24 - 0),
— vs Boston, 10/13/68 (16 - 0),
— vs New England, 9/21/75 (7 - 0),
— vs Tampa Bay, 9/12/76 (20-0)
— vs New York Jets, 9/18/77 (20-0)
— vs Chicago Bears, 11/6/77 (47-0)

LARGEST POINT MARGIN IN VICTORY

55 - vs Oakland, 9/9/61 (55 - 0).

MOST POINTS, ONE QUARTER

28 - vs Kansas City (3Q), 10/24/65. 28 - vs San Diego (3Q), 12/19/71.

MOST POINTS, ONE QUARTER - BOTH TEAMS

49 -Houston (21) vs Oakland (28), (2Q), 12/22/63.

MOST POINTS, BOTH TEAMS - GAME

101 - Houston 49 vs Oakland 52, 12/22/63.

MOST POINTS - EACH QUARTER

1st — 21 vs New York Titans, 11/19/61. 2nd — 26 vs Oakland, 12/17/61. 3rd — 28 vs Kansas City, 10/24/65. 3rd — 28 vs San Diego, 12/19/71. 4th — 24 vs Denver, 11/26/61.

MOST POINTS, EACH QUARTER - BOTH TEAMS

1st = 31 - Houston (14) vs Buffalo (17), 9/28/63, 2nd = 49 - Houston (21) vs Oakland (28), 12/22/63, 3rd = 35 - Houston (28) vs San Diego (7), 12/19/71, 4th = 35 - Houston (14) vs New York Jets (21), 11/ Houston (14) vs Kansas City (21), 11/28/65, Houston (7) vs Cincinnati (28), 12/17/72. 2nd

11/21/65,

MOST CONSECUTIVE GAMES SCORING 78-1963-69 (79 including playoffs).

MOST TOUCHDOWNS - SEASON

66 - 1961

MOST TOUCHDOWNS, BOTH TEAMS - GAME

14 Houston (7) vs Oakland (7), 11/22/63.

MOST TOUCHDOWNS - GAME

vs New York Titans, 10/14/62.

11/19/61.

8 - vs New York Titans, 10 7 - vs Oakland, 9/9/61. 7 - vs Denver, 11/5/61. 7 - vs New York Titans, 11 7 - vs Oakland, 11/22/63. 7 - vs San Diego, 12/19/71. TOUCHDOWN PASSES - S MOST - SEASON 48 - 1961

MOST TOUCHDOWN PASSES - GAME

7 - vs New York Titans, 11/19/61 7 - vs New York Titans, 10/14/62

MOST TOUCHDOWN PASSES, BOTH TEAMS - GAME

11 - Houston (5) vs Oakland (6), 12/22/63,

MOST PASSES HAD INTERCEPTED - SEASON 48-1962 (475 attempts).

FEWEST PASSES HAD INTERCEPTED - SEASON 17 - 1975 (347 attempts).

17 - 1978 (368 attempts).

MOST PASSES HAD INTERCEPTED - GAME

PASSES HAD IN 12.20 6 - vs San Diego, 9/24/61. 6 - vs San Diego, 12/24/61. 6 - vs Buffalo, 9/9/62. 6 - vs Dallas Texans, 10/28/62.

6 - vs San Diego, 12/24 6 - vs Buffalo, 9/9/62. 6 - vs Dallas Texans, 10 6 - vs Boston, 11/1/63.

MOST PASSES INTERCEPTED, BOTH TEAMS - GAME 13 - Houston (5) vs Denver (8), 12/2/62.

PUNTING

MOST PUNTS — SEASON

100 - 1978

91 - 1978

FEWEST PUNTS - SEASON 54 - 1964

MOST PUNTS - GAME

11 - vs Pittsburgh, 12/11/7 11 - vs Oakland, 12/31/60.

FEWEST PUNTS - GAME

0 - vs Buffalo, 9/9/62.

HIGHEST PUNTING AVERAGE - SEASON 43.7 - 1965

PUNT RETURNS

MOST PUNT RETURNS - SEASON 52 - 1968

FEWEST PUNT RETURNS - SEASON 15 - 1960

MOST PUNT RETURNS - GAME

10 - vs Tampa Bay, 9/12/76.

MOST YARDS GAINED PUNT RETURNS - SEASON

620 - 1975 539 - 1977

MOST YARDS GAINED PUNT RETURNS - GAME

149 — vs Cleveland, 9/22/74. 127 — vs Cincinnati, 10/5/75.

HIGHEST PUNT RETURN AVERAGE - SEASON

15.4 - 1977 14.4 - 1975

MOST TOUCHDOWNS, PUNT RETURNS - SEASON 3 - 1975

MOST TOUCHDOWNS, PUNT RETURNS - GAME 1 - vs Denver, 12/20/64. 1 - vs Cincinnati, 10/5/75. 1 - vs Detroit, 10/26/75. 1 - vs Miami, 11/16/75.

1 - vs Cincinnati, 10/24/76. 1 - vs Cleveland, 10/16/77. 1 - vs Chicago, 11/6/77. 1 - vs Cleveland, 12/11/77.

KICKOFF RETURNS

MOST KICKOFF RETURNS - SEASON 77 - 1965

FEWEST KICKOFF RETURNS - SEASON 43 - 1961

MOST KICKOFF RETURNS - GAME 10 - vs Oakland, 12/22/63.

MOST YARDS GAINED KICKOFF RETURNS - SEASON

1755 - 1963 1669 - 1965

FEWEST YARDS GAINED KICKOFF RETURNS – SEASON 936 – 1961

MOST YARDS GAINED KICKOFF RETURNS - GAME

269 - vs Oakland, 12/22/63. 244 - vs Boston, 12/8/63.

HIGHEST AVERAGE KICKOFF RETURNS - SEASON

25.9 - 1962 25.1 - 1963

MOST TOUCHDOWNS KICKOFF RETURNS - SEASON

2 - 19601

1

1964 1967 1973 1975 1977.

FUMBLES

MOST FUMBLES - SEASON

36 - 1960

FEWEST FUMBLES - SEASON

17 1962

MOST FUMBLES - GAME

vs Pittsburgh, 12/9/73. 8

MOST FUMBLES LOST - SEASON 24 - 1963

FEWEST FUMBLES LOST - SEASON

7 - 1968 9 - 1967

MOST FUMBLES LOST - GAME

5 - vs Pittsburgh, 12/9/73,

MOST OPPONENTS' FUMBLES RECOVERED - SEASON

28 - 1977 (39 fumbles). 28 - 1960 (42 fumbles).

FEWEST OPPONENTS' FUMBLES RECOVERED - SEASON

8 - 1964 (20 fumbles). 8 - 1970 (22 fumbles).

MOST OPPONENTS' FUMBLES RECOVERED - GAME 7 — vs Kansas City, 10/12/69.

PENALTIES

MOST PENALTIES - SEASON

106-1977

FEWEST PENALTIES - SEASON 58 - 1963

MOST PENALTIES - GAME

14 - vs Detroit, 10/17/71 (144 yards).

FEWEST PENALTIES - GAME

0 — vs Oakland, 12/9/62. 0 — vs Kansas City, 10/28/63. 0 — vs Buffalo, 11/1/64.

MOST YARDS PENALIZED - SEASON

856 - 1965 (65 penalties). 856 - 1971 (91 penalties).

FEWEST YARDS PENALIZED - SEASON

565 — 1963 (58 penalties) 581 — 1972 (54 penalties)

MOST YARDS PENALIZED - GAME

180 -vs Buffalo, 10/21/65.

EXTRA POINTS - FIELD GOALS

MOST POINTS AFTER TOUCHDOWN - SEASON 65 - 1961

MOST POINTS AFTER TOUCHDOWN -GAME

vs New York Titans, 10/14/62. MOST POINTS AFTER TOUCHDOWN - BOTH TEAMS

14 — Houston (7) vs Oakland (7), 11/22/63. MOST FIELD GOALS ATTEMPTED - SEASON

40 - 1969

MOST FIELD GOALS ATTEMPTED - GAME

6 - vs Denver, 9/14/63, 6 - vs Cleveland, 10/12/75,

MOST FIELD GOALS ATTEMPTED, BOTH TEAMS - GAME

10 - Houston (3) vs Buffalo (7), 12/5/65. 10 - Houston (3) vs Washington (7), 10/10/71.

19 19 - 1969 18 - 1970 18 - 1975

MOST FIELD GOALS - GAME

MOST FIELD GOALS - SEASON

5 — vs Miami, 9/28/69, 4 — vs Buffalo, 10/31/65, 4 — vs Cleveland, 10/12/75.

MOST FIELD GOALS, BOTH TEAMS - GAME

7 — Houston (2) vs Washington (5), 10/10/71. 6 — Houston (1) vs Buffalo (5), 12/5/65. 6 — Houston (5) vs Miami (1), 9/28/69.

MOST CONSECUTIVE GAMES SCORING FIELD GOALS

10 - 1964 - 65 10 - 1966

FIRST DOWNS

MOST FIRST DOWNS - SEASON

293 - 1961 291 - 1964

FEWEST FIRST DOWNS - SEASON

199 - 1976

MOST FIRST DOWNS - GAME

28 - vs San Diego, 9/12/64.

28 — vs Denver, 9/3/66.

28 - vs Cleveland, 11/5/78

FEWEST FIRST DOWNS - GAME vs Cleveland, 10/21/73.

MOST FIRST DOWNS, BOTH TEAMS - GAME

53 -Houston (21) vs Kansas City (32), 10/24/65.

FEWEST FIRST DOWNS, BOTH TEAMS - GAME

18 — Houston (9) vs Buffalo (9), 9/17/67. 18 — Houston (9) vs Cincinnati (9), 10/31/71.

MOST FIRST DOWNS RUSHING - SEASON

135 - 1978FEWEST FIRST DOWNS RUSHING - SEASON

62 - 1971MOST FIRST DOWNS RUSHING - GAME

17 - vs San Diego, 9/23/62. 16 - vs Denver, 11/12/67. FEWEST FIRST DOWNS RUSHING - GAME

0 — 4 games

MOST FIRST DOWNS PASSING - SEASON 193 - 1964

FEWEST FIRST DOWNS PASSING - SEASON 86 - 1967

MOST FIRST DOWNS PASSING - GAME

24 vs Buffalo, 11/1/64. FEWEST FIRST DOWNS PASSING - GAME

> 1 vs Pittsburgh, 12/9/73.

MOST FIRST DOWNS PENALTY - SEASON

FEWEST FIRST DOWNS PENALTY - SEASON

 $\begin{array}{r}
 26 - 1960 \\
 26 - 1966
 \end{array}$

10 - 1967

MOST FIRST DOWNS PENALTY - GAME

6 - vs Dallas Texans, 12/4/60. 6 - vs Kansas City, 10/30/66.

NET YARDS GAINED (Rushing and Passing)

MOST YARDS GAINED - SEASON

6288 - 1961

FEWEST YARDS GAINED - SEASON 3191 - 1972

MOST YARDS GAINED - GAME

582 - vs Denver, 11/5/61. 573 - vs New York Titans, 12/10/61.

FEWEST YARDS GAINED - GAME

83 — vs Pittsburgh, 12/9/73. 89 — vs Oakland, 10/9/72.

MOST VARDS GAINED, BOTH TEAMS - GAME 1063 - Houston (475) vs Oakland (588), 12/22/63.

FEWEST YARDS GAINED, BOTH TEAMS - GAME 242 - Houston (158) vs Pittsburgh (89), 12/1/74.

RUSHING

MOST RUSHING ATTEMPTS - SEASON 605 - 1978

FEWEST RUSHING ATTEMPTS - SEASON 324 - 1965

MOST RUSHING ATTEMPTS GAME 56 - vs San Diego, 9/28/75. 55 - vs Oakland, 9/9/61.

FEWEST RUSHING ATTEMPTS - GAME 9 - vs Cincinnati, 10/24/76.

MOST RUSHING ATTEMPTS, BOTH TEAMS -GAME 85 - Houston (33) vs New England (52), 9/21/75.

85 - Houston (52) vs Oakland (33), 10/8/78.

FEWEST RUSHING ATTEMPTS, BOTH TEAMS - GAME 39 - Houston (25) vs Denver (14), 12/2/62.

MOST YARDS GAINED RUSHING -SEASON 2476 - 1978

FEWEST YARDS GAINED RUSHING - SEASON 1106 - 1971

MOST YARDS GAINED RUSHING -279 - vs Miami, 12/2/67. 277 - vs San Diego, 9/23/62.

FEWEST YARDS GAINED RUSHING - GAME

19 — vs Boston, 11/1/63. 19 — vs San Diego, 12/12/65. MOST YARDS GAINED RUSHING, BOTH TEAMS — GAME 502 - Houston (104) vs Dallas Texans (398), 10/1/61.

FEWEST YARDS GAINED RUSHING, BOTH TEAMS - GAME Houston (72) vs Boston (-14), 11/25/60. 58 -

HIGHEST AVERAGE GAIN RUSHING - SEASON 4.4 - 1967

MOST TOUCHDOWNS RUSHING - SEASON 19 - 197816 - 1968

MOST TOUCHDOWNS RUSHING - GAME

5 - vs Los Angeles Chargers, 9/18/60. MOST TOUCHDOWNS RUSHING, BOTH TEAMS -GAME - Houston (4) vs Miami (2), 11/20/78.

PASSING

MOST PASSES ATTEMPTED - SEASON 592 - 1964

FEWEST PASSES ATTEMPTED - SEASON 333 - 1967

MOST PASSES ATTEMPTED - GAME

68 - vs Buffalo, 11/1/64 (37 completed).

FEWEST PASSES ATTEMPTED - GAME 11 - vs Buffalo, 11/10/74 (6 completed).

MOST PASSES ATTEMPTED, BOTH TEAMS - GAME 97 - Houston (44) vs Denver (53), 12/2/62.

FEWEST PASSES ATTEMPTED, BOTH TEAMS - GAME 35 - Houston (23) vs Miami (12), 10/6/68.

MOST PASSES COMPLETED - SEASON 299 - 1964

FEWEST PASSES COMPLETED - SEASON 144 - 1967

MOST PASSES COMPLETED - GAME

37 - vs Buffalo, 11/1/64, (68 @tempts) 35 - vs Denver, 12/20/64, (55 attempts 35 - vs Denver, 12/20/64, (55 attempts). FEWEST PASSES COMPLETED - GAME

3 - vs Kansas City, 10/22/67, (14 attempts).

MOST PASSES COMPLETED, BOTH TEAMS - GAME 53 - Houston (18) vs Denver (35), 12/20/64.

FEWEST PASSES COMPLETED, BOTH TEAMS - GAME 13 — Houston (7) vs Miami (6), 10/6/68. 13 — Houston (6) vs Cincinnati (7), 10/31/71.

MOST YARDS GAINED PASSING (Net) - SEASON 4392 - 1961

FEWEST YARDS GAINED PASSING (Net) - SEASON 1390 - 1967

MOST YARDS GAINED PASSING (Net) - GAME

464 — vs Buffalo, 10/29/61. 448 — vs Boston, 10/13/61.

FEWEST YARDS GAINED PASSING (Net) — GAME -14 — vs Pittsburgh, 10/23/77. MOST YARDS GAINED PASSING, BOTH TEAMS (Net) — GAME

749 - Houston (342) vs Oakland (407), 12/22/63.

FEWEST YARDS GAINED PASSING, BOTH TEAMS (Net) - GAME Houston (83) vs Cincinnati (-52), 10/31/71.

MOST TIMES TACKLED ATTEMPTING TO PASS - SEASON 45 - 1972FEWEST TIMES TACKLED ATTEMPTING TO PASS - SEASON

11 - 1962MOST TIMES TACKLED ATTEMPTING PASSES — GAME

9 - vs Boston, 12/8/63. 9 - vs New York Jets, 12/6/69.

MOST TIMES TACKLED ATTEMPTING PASSES,

BOTH TEAMS - GAME

11 - Houston (9) vs Boston (2), 12/8/63.

HOUSTON OILER TEAM RECORDS - DEFENSE

SCORING

FEWEST POINTS ALLOWED - SEASON

199 - 1967 226 - 1975

MOST POINTS ALLOWED - SEASON

458 - 1973

FEWEST TOUCHDOWNS ALLOWED - SEASON -1967

MOST TOUCHDOWNS ALLOWED - SEASON 1973 53 -

FIRST DOWNS

FEWEST FIRST DOWNS ALLOWED - SEASON 183 - 1969

MOST FIRST DOWNS ALLOWED - SEASON

282 - 1960

FEWEST FIRST DOWNS ALLOWED RUSHING - SEASON

75 - 1962 77 - 1969

MOST FIRST DOWNS ALLOWED RUSHING - SEASON 147 -1972

FEWEST FIRST DOWNS ALLOWED PASSING - SEASON 89 -1976

MOST FIRST DOWNS ALLOWED PASSING - SEASON 164 - 1960

FEWEST FIRST DOWNS ALLOWED PENALTY - SEASON 13 - 1968 13 - 1969

MOST FIRST DOWNS ALLOWED PENALTY - SEASON 28 - 1960 28 - 1965

NET YARDS ALLOWED (Rushing and Passing)

FEWEST YARDS ALLOWED -SEASON 3375 - 1968

MOST YARDS ALLOWED - SEASON 5241 - 1964

RUSHING

FEWEST YARDS ALLOWED RUSHING - SEASON 1027 - 1960

MOST YARDS ALLOWED RUSHING - SEASON 2683 - 1965

FEWEST TOUCHDOWNS ALLOWED RUSHING - SEASON

1960 6 - 1960 7 - 1967

MOST TOUCHDOWNS ALLOWED RUSHING - SEASON $\begin{array}{c} 23 - 1972 \\ 22 - 1971 \end{array}$

FEWEST YARDS ALLOWED RUSHING - GAME. -14 - Boston, 11/25/60. 5 - San Francisco, 12/7/75.

MOST YARDS ALLOWED RUSHING - GAME 398 - Dallas Texans, 10/1/61.

PASSING

FEWEST YARDS ALLOWED PASSING - GAME

-52 — vs Cincinnati, 10/31/71. -16 — vs Chicago, 11/6/77. -7 — vs Denver, 9/3/66.

MOST YARDS ALLOWED PASSING - GAME

405 - vs Buffalo, 11/11/64. 401 - vs Denver, 11/6/60.

FEWEST YARDS ALLOWED PASSING (Net) - SEASON 1671 - 1968

MOST YARDS ALLOWED PASSING (Net) - SEASON 3874 1960

MOST OPPONENTS TACKLED

ATTEMPTING PASSES - SEASON 50 - 1976

FEWEST TOUCHDOWN PASSES ALLOWED - SEASON

10 - 1967 11 - 1971

MOST TOUCHDOWN PASSES ALLOWED - SEASON 35 - 1966

INTERCEPTIONS BY

MOST OPPONENTS' PASSES INTERCEPTED BY - SEASON

36 - 1963 35 - 1962

FEWEST OPPONENTS' PASSES INTERCEPTED BY - SEASON 6 - 1972

MOST CONSECUTIVE GAMES INTERCEPTING PASSES 17 --1963 - 64

MOST YARDS RETURNED INTERCEPTED PASSES - SEASON 1967 (26) 676 -

MOST YARDS GAINED

RETURNING INTERCEPTED PASSES - GAME

245 - vs New York Jets, 10/15/67 (6 intercepts).

MOST TOUCHDOWNS

RETURNING INTERCEPTED PASSES – SEASON

1967 1968

MOST TOUCHDOWNS RETURNING INTERCEPTED PASSES = GAME

vs San Diego, 12/19/71.

PUNT RETURNS

FEWEST PUNT RETURNS BY OPPONENTS - SEASON 20 - 1961

MOST PUNT RETURNS BY OPPONENTS - SEASON 60 - 1976

FEWEST YARDS ALLOWED

ON PUNT RETURNS BY OPPONENTS - SEASON

1969

MOST YARDS ALLOWED

ON PUNT RETURNS BY OPPONENTS - SEASON

668 - 1976

KICKOFF RETURNS

FEWEST KICKOFFS RETURNED BY OPPONENTS - SEASON 32 -

MOST KICKOFFS RETURNED BY OPPONENTS - SEASON 1961

FEWEST YARDS ALLOWED

ON KICKOFF RETURNS BY OPPONENTS - SEASON

1969

MOST YARDS ALLOWED

ON KICKOFF RETURNS BY OPPONENTS - SEASON 1481 - 1961

OILERS' LONGEST PLAYS, 1960 - 77

RUNS FROM SCRIMMAGE

TD, Sid Blanks, 12/13/64, at Houston 33, New York 17. 91-vards - TD, Earl Campbell 11/20/78, at Houston 35, New York 17.
- TD, Earl Campbell 11/20/78, at Houston 35, Miami 30
- Rob Carpenter, 11/27/77, at Houston 34, Kansas City 20.
- TD, Earl Campbell, 9/3/78, at Atlanta 20, Houston 14 81-yards -77-yards -73-yards -

PASS PLAYS

98-yards-

95-vards

TD, Jacky Lee to Willard Dewveall, 11/25/62, at Houston 33, San Diego 27.
TD, George Blanda to Dick Compton, 12/5/65, at Houston 18, Buffalo 29.
TD, Jacky Lee to Bill Groman, 11/20/60, at Houston 20, Denver 10.
TD, George Blanda to Billy Cannon, 1/1/61, at Houston 24, Los Angeles 16 (Championship). 92-yards-

88-yards-

PASS INTERCEPTION RETURNS

- 98-yards-TD, Pete Jaquess. 9/19/64, at Houston 42, Oakland 28.
- TD, 95-vards Willie Alexander, 9/25/77, at Green Bay 10, Houston 16.
- 90-vards-TD, Mark Johnston, 10/27/63, at Houston 28, Kansas City 7.
- Joe Blahak, 12/9/73, at Pittsburgh 33, Houston 7. 87-vards-

PUNTS

- 79-yards Jim Norton, 11/22/64, at Houston 19, Kansas City 28. Dan Pastorini, 10/24/76, at Houston 7, Cincinnati 27, Spike Jones, 11/8/70, at Kansas City 24, Houston 9, Roy Gerela, 9/14/69, at Oakland 21, Houston 17. 74-yards-73-yards-70-yards-

PUNT RETURNS

- TD, Billy Johnson, 10/16/77, at Houston 24, Cleve-land 23. 87-yards 83-yards TD, Billy Johnson, 11/16/75, at Houston 20, Miami
- 19 TD, Bobby Jancik, 12/20/64, at Houston 34, Denver 82-vards-
- 76-vards-Billy Johnson, 12/7/75, at San Francisco 13, Houston 27 TD, Bi Billy Johnson, 12/11/77, at Cleveland 15, Hous-
- Billy J Jets, 0. 71-yards Johnson, 9/18/77, at Houston 20, New York

KICKOFF RETURNS

- TD, Ken Hall, 10/23/60, at New York 28, Houston 104-vards 42
- TD, Bob Gresham, 9/23/73, at Cincinnati 24, Houston 103-yards-10
 - TD, Ode Burrell, 11/1/63, at Houston 17, Boston 34, TD, Zeke Moore, 10/22/67, at Kansas City 19, Hous-93-yards-TD, Ze ton 24. 92-yards

FIELD GOALS

- George Blanda, 12/3/61, at Houston 33, San Diego 13. George Blanda, 11/12/62, at Houston 32, Oakland 17. Skip Butler, 9/19/76, at Buffalo 3, Houston 13. 55-vards-George Bland Skip Butler, 54-yards 54-yards
- FIELD GOAL RETURNS (Runbacks of missed FG attempts) TD, Ke Ken Houston, 10/15/67, at New York 28, Hous-71-yards

OPPONENTS' LONGEST PLAYS, 1960 - 76

RUNS FROM SCRIMMAGE

- TD, Wray Carlton, Buffalo, 12/5/65, at Houston 18, Buffalo 80-vards Bill Mathis, New York, 11/21/65, at New York 41, Houston 79-yards-
 - Mike Garrett, Kansas City, 10/30/86, at Kansas City 48, Houston 23.
 Dallas, 10/1/61, at Dallas 26, Houston 21. 77-vards-
- 73-yards-

PASS PLAYS

- Kemp to Glenn Bass, Buffalo, 10/11/64, at Hous-94-yards-90-vards
- TD, Jack Kemp to Glenn Bass, Buffalo, 10/11/64, at Houston 17, Buffalo 48.
 TD, John McCormick to Bob Scarpitto, Denver, 10/17/65, at Denver 28, Houston 17,
 TD, Tom Flores to Art Powell, Oakland, 9/7/63, at Houston 13, Oxbland 24. 85-yards-
- TD, Tom Flores to Art Po 13, Oakland 24. TD, Dan Fouts to Charli San Diego 30, Houston 27 81-yards-Charlie Joiner, San Diego, 10/17/76, at
- PASS INTERCEPTION RETURNS
- TD, Bob Suci, Boston, 11/1/63, at Boston 45, Houston 3, Booker Edgerson, Buffalo, 11/1/64, at Buffalo 24, Houston 98-yards 91-yards 10.

PUNTS

Mary Bateman, Buffalo, 9/19/76, Houston 13, at Buffalo 3, 78-yards-Paul Maguire, Buffalo, 9/21/69, at Buffalo 3, Houston 17, Ray Guy, Oakland, 12/2/73, at Houston 6, Oakland 17. 78-vards 72-yards-

PUNT RETURNS

TD, Billy Baird, New York, 11/10/63, at Houston 31, New York 27. TD, Jon Staggers, Green Bay, 11/19/72, at Houston 10, Green Bay 10. 93-yards Billy Baird, New York, 11/10/63, at Houston 31, New 85-yards-

KICKOFF RETURNS TD, Art Baker, Buffalo, 9/9/62, at Buffalo 23, Houston 28, TD, Goldie Sellers, Denver, 10/2/66, at Denver 40, Houston 100-yards 38

38. Bob Neff, Miami, 9/14/68, at Miami 10, Houston 24. TD, Ike Hill, Chicago, 10/28/73, at Chicago 35, Houston 14. 95-yards— 95-yards—

FIELD GOALS Jan Stenerud, Kansas City, 9/9/67, at Houston 20, Kansas-City 25. 54-yards

FIELD GOAL RETURNS (Runbacks of missed FG attempts)

TD. 97-yards Marshall Starks. New York, 9/22/63, at New York 24, stop 17 Houston 1

1977 ATTENDANCE FIGURES

HOUSTON OILERS' 19 - YEAR HOME ATTENDANCE FIGURES, 1960 - 1978

	Home			
Year	Games	Attendance	Avg. Per Game	Stadium-Capacity
1960	9	190,819	21,202	Jeppesen (35,500)
1961	7	197,016	28.145	Jeppesen (35,500)
1962		257,208	28.578	Jeppesen (35,500)
1963	8	187,011	23,376	Jeppesen (35,500)
1964	9 8 9	191,444	21,271	Jeppesen (35,500)
1965	8	260,999	32,624	Rice (72,000)
1966	8	214,831	26,854	Rice (72,000)
1967	9	254,616	28,920	Rice (72,000)
1968	11	460,628	41,875	Astrodome (50,000)
1969	11	494,220	44,929	Astrodome (50,000)
1970	11	470,598	42,781	Astrodome (50,000)
1971	11	453,821	41,256	Astrodome (50,000)
1973	11	418,896	38,081	Astrodome (50,000)
1974	11	377,003	34,273	Astrodome (50,000)
1975	10	462,515	46,252	Astrodome (50,000)
1976	11	523,398	45,763	Astrodome (50,000)
1977	11	519,660	47,242	Astrodome (50,000)
1978	11	561,631	51,573	Astrodome (50,000)
19-YR.				
Totals	187	6,968,306	37,263	

(Includes pre-season and regular season games) HOUSTON OILERS' 19 - YEAR ROAD ATTENDANCE FIGURES, 1960 - 1978

	Road		
Year	Games	Attendance	Avg. Per Gam
1960 1962 1962 1963 1964 1966 1966 1968 1970 1972 1972 1973 1974 1975 1976	11 13 11 10 10 10 8 9 9 10 9 9 9 9	243,111 209,633 250,427 243,891 251,094 263,345 330,134 354,283 307,372 410,850 432,000 490,005 491,217 431,969 465,782 538,765 474,720 474,256 523,317	22,101 16,125 22,755 22,171 25,199 23,940 33,013 35,428 38,421 45,650 49,001 51,222 47,996 51,753 53,877 52,746 52,695 58,146
19-YR. Totals	187	7,207,171	38,541

TOTAL ATTENDANCE FOR 373 HOME AND ROAD GAMES OVER THE PAST 19 YEARS 14,175,477 37,902 PER GAME

OILERS' TOP TEN ATTENDANCE FIGURES IN LEAGUE PLAY, 1960 - 1978

	HOME GAME	S		ROAD GAMES	i i
Year	Opponent	Crowd	Vear-	Opponent	Crowd
1974	Dallas	52,837A*	1974	Buffalo	80,020
1965	New York Jets	52.680R	1973	Kansas City	78,000
1976	Pittsburgh	52,437A*	1972	Miami	77,821
1969	New York Jets	51.923A*	1970	Cleveland	74,723
1975	Washington	51.911A*	1973	Cleveland	69,500
1975	Pittsburgh	51,851A*	1975	Kansas City	65,449
1975	Miami	51.755A*	1969	New York Jets	63,841
1968	New York Jets	51.710A*	1976	Buffalo	63,677
1977	Pittsburgh	51,644A*	1977	Seattle Seahawks	63,817
1977	Denver Broncos	51,455A*	1973	New York Giants	62,892
1978	Pittsburgh	55,133*	1978	Cleyeland	73,481

^{*} Standing Room Only

A - Astrodome J - Jeppesen Stadium R - Rice Stadium

(Crowd figures are actual tickets sold)


(Largest Jeppesen Stadium crowd was 37,981 in 1962

for championship game with Dallas Texans.)



When you want wholesome food which is fun to eat visit. . .

KRISPY FRIED CHICKEN



The Only Quality Chicken with Two Taste Treats

Taste ONE

CRUNCHY KRISPY CRUST Taste TWO

TENDER
"FLAVORED TO
THE BONE."
CHICKEN

- THANK YOU HOUSTON - (LOOK FOR VALUABLE COUPONS INSIDE)